

# DD-65**YDD-60 Digital Percussion**

# **Owner's Manual**











# SPECIAL MESSAGE SECTION

This product utilizes batteries or an external power supply (adapter). DO NOT connect this product to any power supply or adapter other than one described in the manual, on the name plate, or specifically recommended by Yamaha.

This product should be used only with the components supplied or; a cart, rack, or stand that is recommended by Yamaha. If a cart, etc., is used, please observe all safety markings and instructions that accompany the accessory product.

#### SPECIFICATIONS SUBJECT TO CHANGE:

The information contained in this manual is believed to be correct at the time of printing. However, Yamaha reserves the right to change or modify any of the specifications without notice or obligation to update existing units.

This product, either alone or in combination with an amplifier and headphones or speaker/s, may be capable of producing sound levels that could cause permanent hearing loss. DO NOT operate for long periods of time at a high volume level or at a level that is uncomfortable. If you experience any hearing loss or ringing in the ears, you should consult an audiologist.

IMPORTANT: The louder the sound, the shorter the time period before damage occurs.

#### NOTICE:

Service charges incurred due to a lack of knowledge relating to how a function or effect works (when the unit is operating as designed) are not covered by the manufacturer's warranty, and are therefore the owners responsibility. Please study this manual carefully and consult your dealer before requesting service.

#### **ENVIRONMENTAL ISSUES:**

Yamaha strives to produce products that are both user safe and environmentally friendly. We sincerely believe that our products and the production methods used to produce them, meet these goals. In keeping with both the letter and the spirit of the law, we want you to be aware of the following:

#### **Battery Notice:**

This product MAY contain a small non-rechargeable battery which (if applicable) is soldered in place. The average life span of this type of battery is approximately five years. When replacement becomes necessary, contact a qualified service representative to perform the replacement.

92-BP (bottom)

This product may also use "household" type batteries. Some of these may be rechargeable. Make sure that the battery being charged is a rechargeable type and that the charger is intended for the battery being charged.

When installing batteries, do not mix batteries with new, or with batteries of a different type. Batteries MUST be installed correctly. Mismatches or incorrect installation may result in overheating and battery case rupture.

#### Warning:

Do not attempt to disassemble, or incinerate any battery. Keep all batteries away from children. Dispose of used batteries promptly and as regulated by the laws in your area. Note: Check with any retailer of household type batteries in your area for battery disposal information.

#### **Disposal Notice:**

Should this product become damaged beyond repair, or for some reason its useful life is considered to be at an end, please observe all local, state, and federal regulations that relate to the disposal of products that contain lead, batteries, plastics, etc. If your dealer is unable to assist you, please contact Yamaha directly.

#### NAME PLATE LOCATION:

The name plate is located on the bottom of the product. The model number, serial number, power requirements, etc., are located on this plate. You should record the model number, serial number, and the date of purchase in the spaces provided below and retain this manual as a permanent record of your purchase.

#### Model

Serial No.

#### **Purchase Date**

# PLEASE KEEP THIS MANUAL

# FCC INFORMATION (U.S.A.)

- IMPORTANT NOTICE: DO NOT MODIFY THIS UNIT! This product, when installed as indicated in the instructions contained in this manual, meets FCC requirements. Modifications not expressly approved by Yamaha may void your authority, granted by the FCC, to use the product.
- 2. IMPORTANT: When connecting this product to accessories and/ or another product use only high quality shielded cables. Cable/s supplied with this product MUST be used. Follow all installation instructions. Failure to follow instructions could void your FCC authorization to use this product in the USA.
- **3. NOTE:** This product has been tested and found to comply with the requirements listed in FCC Regulations, Part 15 for Class "B" digital devices. Compliance with these requirements provides a reasonable level of assurance that your use of this product in a residential environment will not result in harmful interference with other electronic devices. This equipment generates/uses radio frequencies and, if not installed and used according to the instructions found in the users manual, may cause interference harmful to the operation of other electronic devices. Compliance with FCC regulations does

not guarantee that interference will not occur in all installations. If this product is found to be the source of interference, which can be determined by turning the unit "OFF" and "ON", please try to eliminate the problem by using one of the following measures:

Relocate either this product or the device that is being affected by the interference.

Utilize power outlets that are on different branch (circuit breaker or fuse) circuits or install AC line filter/s.

In the case of radio or TV interference, relocate/reorient the antenna. If the antenna lead-in is 300 ohm ribbon lead, change the lead-in to co-axial type cable.

If these corrective measures do not produce satisfactory results, please contact the local retailer authorized to distribute this type of product. If you can not locate the appropriate retailer, please contact Yamaha Corporation of America, Electronic Service Division, 6600 Orangethorpe Ave, Buena Park, CA90620

The above statements apply ONLY to those products distributed by Yamaha Corporation of America or its subsidiaries.

\* This applies only to products distributed by YAMAHA CORPORATION OF AMERICA.

(class B)

#### **OBSERVERA!**

Apparaten kopplas inte ur växelströmskällan (nätet) så länge som den ar ansluten till vägguttaget, även om själva apparaten har stängts av.

**ADVARSEL:** Netspæendingen til dette apparat er IKKE afbrudt, sålæenge netledningen siddr i en stikkontakt, som er t endt — også selvom der or slukket på apparatets afbryder.

VAROITUS: Laitteen toisiopiiriin kytketty käyttökytkin ei irroita koko laitetta verkosta.

(standby)

#### IMPORTANT NOTICE FOR THE UNITED KINGDOM Connecting the Plug and Cord

IMPORTANT. The wires in this mains lead are coloured in accordance with the following code:

As the colours of the wires in the mains lead of this apparatus may not correspond with the coloured makings identifying the terminals in your plug proceed as follows:

The wire which is coloured BLUE must be connected to the terminal which is marked with the letter N or coloured BLACK. The wire which is coloured BROWN must be connected to the terminal which is marked with the letter L or coloured RED. Making sure that neither core is connected to the earth terminal of the three pin plug.

This applies only to products distributed by Yamaha-Kemble (2 wires) Music (U.K.) Ltd.

#### Entsorgung leerer Batterien (nur innerhalb Deutschlands)

Leisten Sie einen Beitrag zum Umweltschutz. Verbrauchte Batterien oder Akkumulatoren dürfen nicht in den Hausmüll. Sie können bei einer Sammelstelle für Altbatterien bzw. Sondermüll abgegeben werden. Informieren Sie sich bei Ihrer Kommune.

(battery)

# PRECAUTIONS

# PLEASE READ CAREFULLY BEFORE PROCEEDING

\* Please keep this manual in a safe place for future reference.

# 🖄 WARNING

Always follow the basic precautions listed below to avoid the possibility of serious injury or even death from electrical shock, short-circuiting, damages, fire or other hazards. These precautions include, but are not limited to, the following:

#### Power supply/AC power adaptor

- Only use the voltage specified as correct for the instrument. The required voltage is printed on the name plate of the instrument.
- Use the specified adaptor (PA-5D, PA-150 or an equivalent recommended by Yamaha) only. Using the wrong adaptor can result in damage to the instrument or overheating.
- Check the electric plug periodically and remove any dirt or dust which may have accumulated on it.
- Do not place the AC adaptor cord near heat sources such as heaters or radiators, and do not excessively bend or otherwise damage the cord, place heavy objects on it, or place it in a position where anyone could walk on, trip over, or roll anything over it.

#### Do not open

 Do not open the instrument or attempt to disassemble the internal parts or modify them in any way. The instrument contains no user-serviceable parts. If it should appear to be malfunctioning, discontinue use immediately and have it inspected by qualified Yamaha service personnel.

#### Water warning

- Do not expose the instrument to rain, use it near water or in damp or wet conditions, or place containers on it containing liquids which might spill into any openings. If any liquid such as water seeps into the instrument, turn off the power immediately and unplug the power cord from the AC outlet. Then have the instrument inspected by qualified Yamaha service personnel.
- · Never insert or remove an electric plug with wet hands.

#### Fire warning

• Do not put burning items, such as candles, on the unit. A burning item may fall over and cause a fire.

#### If you notice any abnormality

 If the AC adaptor cord or plug becomes frayed or damaged, or if there is a sudden loss of sound during use of the instrument, or if any unusual smells or smoke should appear to be caused by it, immediately turn off the power switch, disconnect the adaptor plug from the outlet, and have the instrument inspected by qualified Yamaha service personnel.

# 

Always follow the basic precautions listed below to avoid the possibility of physical injury to you or others, or damage to the instrument or other property. These precautions include, but are not limited to, the following:

#### Power supply/AC power adaptor

- When removing the electric plug from the instrument or an outlet, always hold the plug itself and not the cord.
- Unplug the AC power adaptor when not using the instrument, or during electrical storms.
- Do not connect the instrument to an electrical outlet using a multiple-connector. Doing so can result in lower sound quality, or possibly cause overheating in the outlet.

#### Battery

- Always make sure all batteries are inserted in conformity with the +/- polarity markings. Failure to do so might result in overheating, fire, or battery fluid leakage.
- Always replace all batteries at the same time. Do not use new batteries together with old ones. Also, do not mix battery types, such as alkaline batteries with manganese batteries, or batteries from different makers, or different types of batteries from the same maker, since this can cause overheating, fire, or battery fluid leakage.
- Do not dispose of batteries in fire.

- Do not attempt to recharge batteries that are not intended to be charged.
- When the batteries run out, or if the instrument is not to be used for a long time, remove the batteries from the instrument to prevent possible leakage of the battery fluid.
- · Keep batteries away from children.
- If the batteries do leak, avoid contact with the leaked fluid. If the battery fluid should come in contact with your eyes, mouth, or skin, wash immediately with water and consult a doctor. Battery fluid is corrosive and may possibly cause loss of sight or chemical burns.

#### Location

- Do not expose the instrument to excessive dust or vibrations, or extreme cold or heat (such as in direct sunlight, near a heater, or in a car during the day) to prevent the possibility of panel disfiguration or damage to the internal components.
- Do not use the instrument in the vicinity of a TV, radio, stereo equipment, mobile phone, or other electric devices. Otherwise, the instrument, TV, or radio may generate noise.
- Do not place the instrument in an unstable position where it might accidentally fall over.

- · Before moving the instrument, remove all connected adaptor and other cables.
- When setting up the product, make sure that the AC outlet you are using is easily
  accessible. If some trouble or malfunction occurs, immediately turn off the
  power switch and disconnect the plug from the outlet. Even when the power
  switch is turned off, electricity is still flowing to the product at the minimum
  level. When you are not using the product for a long time, make sure to unplug
  the power cord from the wall AC outlet.
- Do not place objects in front of the instrument's air vent, since this may prevent adequate ventilation of the internal components, and possibly result in the instrument overheating.

#### Connections

Before connecting the instrument to other electronic components, turn off the
power for all components. Before turning the power on or off for all components,
set all volume levels to minimum. Also, be sure to set the volumes of all
components at their minimum levels and gradually raise the volume controls
while playing the instrument to set the desired listening level.

#### Maintenance

• When cleaning the instrument, use a soft, dry cloth. Do not use paint thinners, solvents, cleaning fluids, or chemical-impregnated wiping cloths.

#### **Handling caution**

- Do not insert a finger or hand in any gaps on the instrument.
- Do not place vinyl, plastic or rubber objects on the instrument, since this might discolor the panel or keyboard.
- Do not rest your weight on, or place heavy objects on the instrument, and do not use excessive force on the buttons, switches or connectors.
- Do not use the instrument/device or headphones for a long period of time at a high or uncomfortable volume level, since this can cause permanent hearing loss. If you experience any hearing loss or ringing in the ears, consult a physician.

#### Saving data

#### **Backing up your data**

 Saved data may be lost due to malfunction or incorrect operation. Save the important data to your computer. For information on sending the data, see page 36.

Yamaha cannot be held responsible for damage caused by improper use or modifications to the instrument, or data that is lost or destroyed.

Always turn the power off when the instrument is not in use.

When using a power adaptor, even when the power switch is in the "STANDBY" position, electricity is still flowing to the instrument at the minimum level. When you are not using the instrument for a long time, make sure you unplug the AC power adaptor from the wall AC outlet.

Make sure to discard used batteries according to local regulations.

The illustrations and LED displays as shown in this owner's manual are for instructional purposes only, and may appear somewhat different from those on your instrument.

#### COPYRIGHT NOTICE

This product incorporates and bundles computer programs and contents in which Yamaha owns copyrights or with respect to which it has license to use others' copyrights. Such copyrighted materials include, without limitation, all computer software, style files, MIDI files, WAVE data, musical scores and sound recordings. Any unauthorized use of such programs and contents outside of personal use is not permitted under relevant laws. Any violation of copyright has legal consequences. DON'T MAKE, DISTRIBUTE OR USE ILLEGAL COPIES.

Copying of the commercially available musical data including but not limited to MIDI data and/or audio data is strictly prohibited except for your personal use.

#### Trademarks

• The company names and product names in this Owner's Manual are the trademarks or registered trademarks of their respective companies.

### **Congratulations!**

Thank you for purchasing the Yamaha DD-65/YDD-60. The DD-65/YDD-60 has been developed to respond and play like a drum set but with greater ease, flexibility and sophisticated functions. Before you use the instrument, we recommend that you carefully read through this manual.

#### Main features

The DD-65/YDD-60 is a sophisticated yet easy-to-use instrument with the following features and functions.

#### Select and play 254 different percussion sounds

A wide variety of percussion voices is available, letting you play different sounds when you hit the pads—for example, changing a pad to play a snare, tom, conga or even special sound effects, such as a door slam or a lion's roar.

#### Select and play 100 different Songs

The 100 songs include Demos, Drum patterns and Fill in patterns. You can mute the individual parts and play the muted part on the pads and pedals yourself.

#### Record your own performance

Up to five of your performances can be saved to this instrument, and these songs can be played in the same manner as the preset songs.

#### Supplied accessories

- Drum Stick (x2)
- Foot Pedal 1 & 2
- Owner's Manual

# **Contents**

Main features	6
Setting Up	8
Power Requirements	8
Panel Controls	10
Playing the Demo Song	12
Adjusting the volume SONG VOLUME	
Play the Pads/Pedals	13
<ul> <li>Pad Names</li></ul>	14 15 dals 16 17 17 18 19 19 21
Playing a Song	22
Selecting and playing a Song Tap Start Pad Start Setting the Auto Kit Select ON/OFF Adjusting the Tempo	23 23 24
Play along with a Song	26
Setting the Track ON/OFF Break Using A-B Repeat	26
Recording a Song	28

	LU
Recording	28
Playing the recorded song	29
Song Clear	29
-	

## **About MIDI**

out MIDI	30
What is MIDI?	30
What You Can Do With MIDI	30
Transferring Performance Data To and From	
Another Instrument	30
Local ON/OFF	31
Setting the MIDI Note Number	32
MIDI Note Number Auto Selection ON/OFF	33
Transferring Song files to and from	
a connected computer	34

 $\mathcal{D}$ 

36

# **Appendix**

Backup and Initialization	36
Troubleshooting	37
Drum Voice List	38
Song List	40
Drum Kit List	
Voice List	44
Drum Map	48
MIDI Implementation Chart	
Specifications	
Drum Score	





### Be sure to do the following operations BEFORE turning on the power.

#### **Power Requirements**

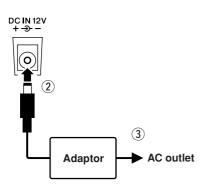
Although the instrument will run either from an optional AC adaptor or batteries, Yamaha recommends use of an AC adaptor whenever possible. An AC adaptor is more environmentally friendly than batteries and does not deplete resources.

#### Using an AC Power Adaptor

① Make sure that the power of the instrument is off (display shows no indications).

#### 

 Use the specified adaptor (PA-5D, PA-150, or an equivalent recommended by Yamaha) only. The use of other adaptors may result in irreparable damage to both the adaptor and the instrument.



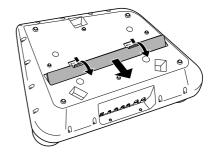
- (2) Connect the AC adaptor to the power supply jack.
- ③ Plug the AC adaptor into an AC outlet.

#### 

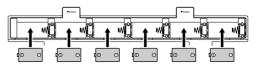
- Unplug the AC Power Adaptor when not using the instrument, or during electrical storms.
- Never interrupt the power supply (e.g. remove the batteries or unplug the AC adaptor) during any DD-65/YDD-60 record operation! Doing so can result in a loss of data.
- Even when the instrument is turned off, electricity is still flowing to the instrument at the minimum level. When you are not using the instrument for a long time, make sure you unplug the AC power adaptor from the wall AC outlet.

#### **Using Batteries**

(1) Open the battery compartment cover located on the instrument's bottom panel.



② Insert the six new alkaline batteries, being careful to follow the polarity markings on the side of the compartment.



(3) Replace the compartment cover, making sure that it locks firmly in place.

#### 

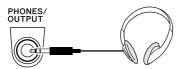
 Never connect or disconnect the AC power adaptor when the power is on and the batteries are installed. Doing so will turn the power off.

For battery operation the instrument requires six 1.5V "C" size, LR14 or equivalent batteries. (Alkaline batteries are recommended.) When battery power becomes too low for proper operation, the volume may be reduced, the sound may be distorted, and other problems may occur. When this happens, make sure to replace all batteries, following the precautions listed below.

#### 

- Use alkaline batteries for this instrument. Other types of batteries (including rechargeable batteries) may have sudden drops of power when battery power becomes low.
- Make sure to install the batteries with the proper orientation, maintaining the correct polarity (as shown). Incorrect battery installation may result in heat, fire and/or leaking of corrosive chemicals.
- When the batteries run down, replace them with a complete set of six new batteries. NEVER mix old and new batteries. Do not use different kinds of batteries (e.g. alkaline and manganese) at the same time.
- If the instrument is not to be in use for a long time, remove the batteries from it, in order to prevent possible fluid leakage from the battery.

#### Connecting headphones (PHONES/OUTPUT Jack)



The DD-65/YDD-60 speakers are automatically shut off when a plug is inserted into this jack. The PHONES/OUTPUT jack also functions as an external output.

You can connect the PHONES/OUTPUT jack to a keyboard amplifier, stereo system, mixer, tape recorder, or other line-level audio device to send the instrument's output signal to that device.

#### 

 Avoid listening with the headphones at high volume for long periods of time; doing so may not only result in ear fatigue, it may be damaging to your hearing.

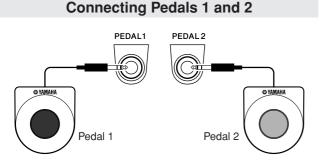
#### 

 To prevent damage to the speakers, set the volume of the external devices at the minimum setting and turn power off the devices before connecting them. Failure to observe these precautions may result in electric shock or equipment damage. Also, be sure to set the volumes of external devices at their minimum levels and gradually raise the volume controls while playing the instrument to set the desired listening level.

#### Connecting an audio source (AUX IN Jack)



This jack is for connection to an external audio source. You can play the instrument with backing music and accompaniment, like playing with a full band. Adjust the input level from the volume control of the external audio source for optimum balance.



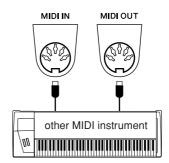
These jacks for connection of the Pedal 1 or Pedal 2 footswitches. These pedals can be used simultaneously play the drum set's hi-hat pedal or bass drum voices—or they can also be assigned to play other

voices as well. Connect the supplied Pedal 1 to the PEDAL 1 jack and Pedal 2 to the PEDAL 2 jack.



 Make sure that the pedal plugs are properly connected to the PEDAL jacks before turning on the power.

#### **Using the MIDI Terminals**



The instrument also features MIDI terminals, allowing you to interface the instrument with other MIDI instruments or computers. (For more information, see page 30.)



 MIDI cables (sold separately) must be used for connecting to MIDI devices. They can be bought at music stores, etc.

 Always use a high-quality MIDI cable to connect MIDI OUT to MIDI IN terminals. Never use MIDI cables longer than about 15 meters, since cables longer than this can pick up noise which can cause data errors.

#### Turn on the power

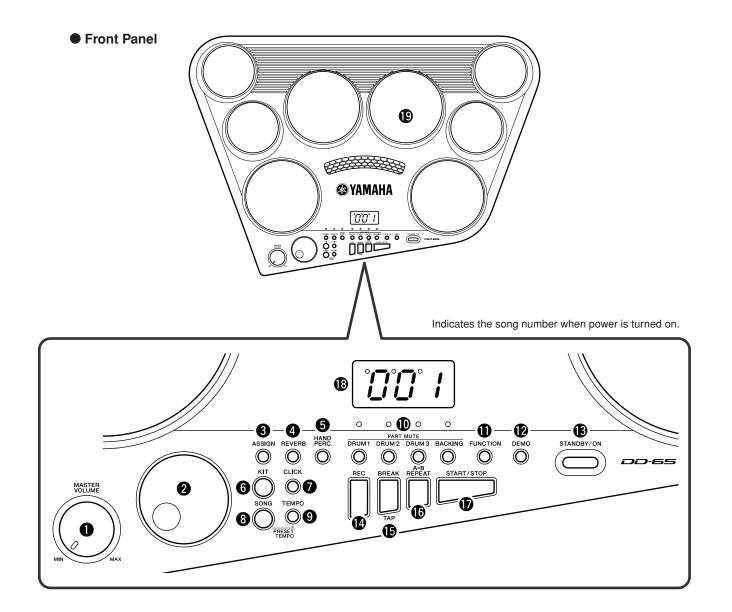
Turn down the volume by turning the [MASTER VOLUME] control to the left and press the [STANDBY/ON] switch to turn on the power. Press the [STANDBY/ON] switch again to turn the power off.



#### **A**CAUTION

- Even when the switch is in the "STANDBY" position, electricity is still flowing to the instrument at the minimum level. When you are not using the DD-65/YDD-60 for a long time, make sure you unplug the AC power adaptor from the wall AC outlet, and/or remove the batteries from the instrument.
- Never interrupt the power supply (e.g. remove the batteries or unplug the AC adaptor) during any record operation on the instrument! Doing so can result in a loss of data.
- While the data is being recorded ("-"appears and moves from left to right on the display), never interrupt the power supply (e.g., remove the batteries or unplug the AC adaptor). Doing so can result in a loss of data.

# **Panel Controls**



### **Front Panel**

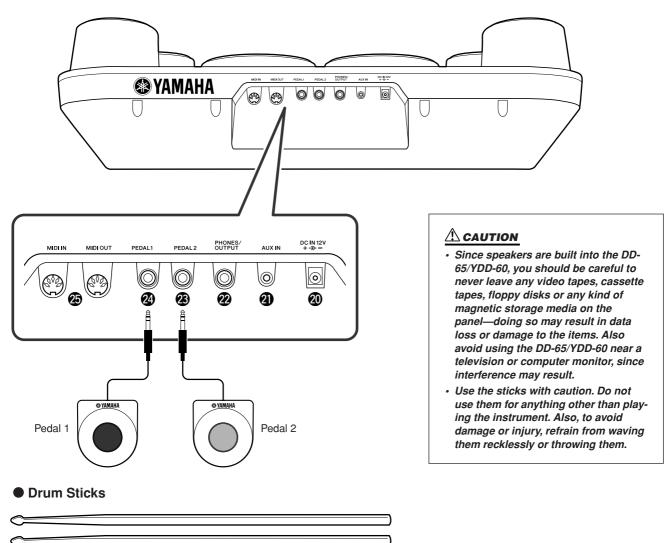
0	[MASTER VOLUME] control12	)
2	DIAL15	,
3	[ASSIGN] button16	)
4	[REVERB] button17	,
	[HAND PERC.] button14	
	[KIT] button	
	[CLICK] button19	
	[SONG] button22	
	[TEMPO] button 25	
-	PART MUTE [DRUM 1–3], [BACKING]	
	buttons	)
0	[FUNCTION] button 12	
	[DEMO] button	
-	[STANDBY/ON] button 12, 36	
-	[REC] button	
-	[BREAK/TAP] button	

Image:	
[START/STOP] button	12, 22
B DISPLAY	15
DRUM PAD x 8	



DD-65/YDD-60 Owner's Manual

Rear Panel



### **Rear Panel**

20	[DC IN 12V] (AC Adaptor) jack	8
2	[AUX IN] jack	9
	[PHONES/OUTPUT] jack	
23	[PEDAL 2] Jack	9
	[PEDAL 1] Jack	
	[MIDI IN/OUT] Terminals9	

### • Using the Foot Pedals (1/2)

When connected, these pedals can be used simultaneously play the drum set's hi-hat pedal or bass drum voices—or they can also be assigned to play other voices as well. Connect the supplied Pedal 1 to the PEDAL 1 jack 2 and Pedal 2 to the PEDAL 2 jack 3.

#### 

- Make sure that the pedal plugs are properly connected to the PEDAL jacks before turning on the power.
- Do not press the pedals while turning the power on. Doing this changes the recognized polarity of the pedal, resulting in reversed pedal operation.
- Avoid using the pedals directly on a soft floor, since they may scratch the surface of the floor.
- Avoid getting caught in or tripping over the pedal cords; this may cause the instrument to fall and result in damage or injury.

The DD-65/YDD-60 features several demonstration songs (001–005), specially created to show you the dynamic possibilities of the instrument.



DEMO



Turn on the [STANDBY/ON] switch on.

#### 

Even when the switch is in the "STANDBY" position, electricity is still flowing to the instrument at the minimum level. When you are not using the DD-65/YDD-60 for a long time, make sure you unplug the AC power adaptor from the wall AC outlet, and/or remove the batteries from the instrument.

## **2** Start the Demo Song.

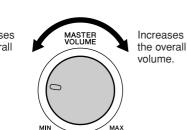
Press the [DEMO] button and the demo song starts playing.

### **3** Stop the Demo Song.

To stop playback, press the **[DEMO]** button again or press the **[START/STOP]** button.

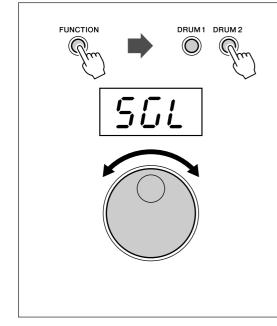
Decreases the overall volume.

DEMO



START/STOP

#### • Adjusting the volume Turn the [MASTER VOLUME] control.



### • SONG VOLUME

The SONG VOLUME can be used to adjust the balance between the song accompaniment and your own performance on the pads.

Enter the Function mode by pressing the [FUNCTION] button, then press the [DRUM 1] or [DRUM 2] button a number of times until the "55L" item appears. The current Song volume appears when it is released.

To raise the value, turn the **DIAL** to the right (clockwise), and to lower it, turn the **DIAL** to the left (counter-clockwise). Volume range is from 0 to 127.

Exit from the Function mode by pressing the **[FUNCTION]** button.



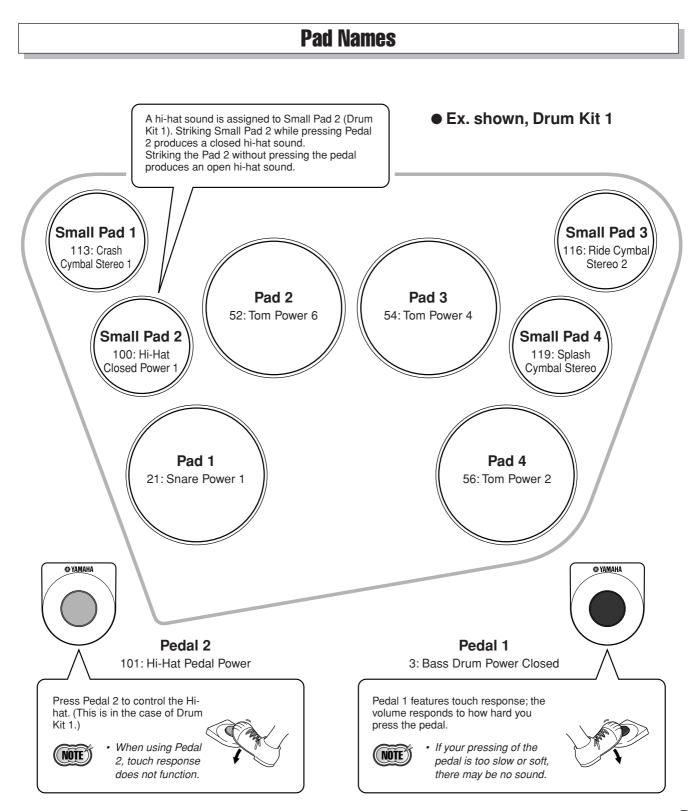
• The [DRUM 1] and [DRUM 2] buttons change the selected order of the function item.



Strike the pad with the supplied drum sticks or your hands to play the drum voices. When playing the pads with your hands, turn the Hand Percussion feature on by pressing the [HAND PERC.] button (the lamp lights).

The volume of the pads' sounds responds to your playing; when you play soft the volume is soft, and when you play strongly the volume is loud.

The actual loudness of the sound may vary according to which part of the pad is struck.



# **Setting the Hand Percussion ON/OFF**

You can play the pads of the instrument either with the supplied sticks or with your hands. Press and set the following button when you play the instrument with your hands.



## **1** Press the [HAND PERC.] button.

When you press the **[HAND PERC.]** button, the button's lamp lights, and the pad sensitivity is automatically adjusted for optimum playing by hand. At the same time, an appropriate song (059) and drum kit(37) are automatically called up.

When Hand Percussion is off, Song (001) and drum kit (01) are automatically called up.



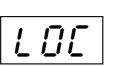
 Be sure to strike the pads only with your hands when HAND PERCUS-SION is on, since the sensitivity is automatically set to appropriate level for hand playing.

# Lock the Hand Percussion ON

If you perform on the instrument solely with your hands, we recommend that you use this operation to lock the Hand Percussion so that it is always on. This protects the instrument from being inadvertently changed during your performance.

**1** Make sure that Hand Percussion is set to on (the lamp is lit).





## **2** Set the Hand Percussion Lock to ON.

Press and hold the [HAND PERC.] button until "L U L" appears on the display.

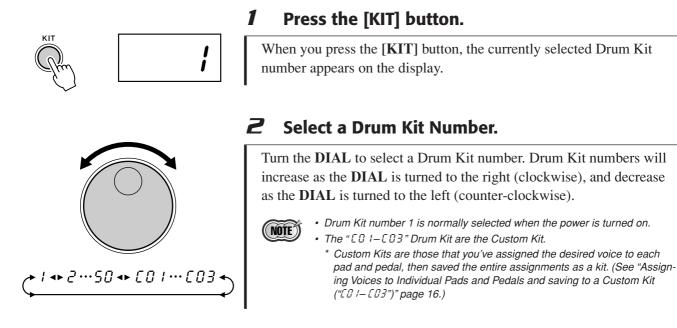
**∃** To turn off Hand Percussion Lock, press and hold the [HAND PERC.] button until the "LOC" is no longer shown on the display.

# Selecting a Drum Kit and play it

The instrument allows you to choose from 50 different Drum Kits (1–50: see the "Drum Kit List" page 41) quickly and easily. 50 of the kits have preset voice combinations that will be set to the pads and pedals when the kit is selected.

Select some different kits and try playing them.

The instrument also has three Custom Drum Kits allowing you to assign the desired voices to the eight pads or two pedals (see "Assigning Voices to Individual Pads and Pedals and saving to a Custom Kit (" $\mathcal{LD} = \mathcal{LD}$ ")" page 16).



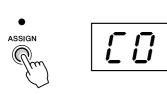
# Assigning Voices to Individual Pads and Pedals and saving to a Custom Kit ("CO = CO =")

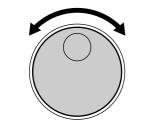
The instrument contains a total of 254 high quality drum sounds plus 25 drum phrases (see the "Drum Voice List" page 38)—and you can assign these freely to each of the 8 drum pads and 2 pedals. Try assigning some different voices and save your own " $\mathcal{L}\mathcal{D}$  –  $\mathcal{L}\mathcal{D}\mathcal{J}$ " Custom Drum Kits.

1



• Custom Kit "[0] I – [0] and "0] I drum kit contents are the same until modified (see the "Drum Kit List" page 41).





·[0| 🔸 [02 🔸 [03 🔸

# When you press the [ASSIGN] button, the button's lamp lights, and " $\mathcal{L} \mathcal{D} I$ " appears on the display.

Press the [ASSIGN] button.



# **3** Select a pad or pedal to be assigned.

Strike any pad one time (or press a pedal), and the currently assigned voice number for that pad/pedal is shown in the display.

## **4** Select a Voice Number.

You can select the voice by repeatedly striking the pad or repeatedly pressing the pedal (while listening to the voice), or by turning the **DIAL**.

### • Striking the pad or pressing the pedal to select a voice.


Every time the pad is struck or a pedal is pressed, voice numbers will increase by a value of one (1). In this method, you can hear and select an assigned voice.


### • Using the DIAL to select a voice.

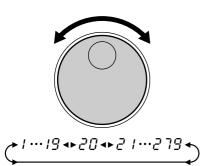
Turn the **DIAL** to the right (clockwise), and voice numbers will increase. Turn the **DIAL** to the left (counter-clockwise), and voice numbers will decrease.

See the "Drum Voice List" on page 38.

Repeat the previous steps **3** and **4** for any or all of the pads and pedals.











# **5** Save to a Custom kit.

Press the **[ASSIGN]** button to save to a Custom kit (the lamp will be off).

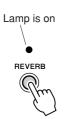
To cancel the saving, simply press the **[KIT]**, **[SONG]** or **[DEMO]** button.

After you've assigned the voice, the instrument will automatically be set to the assigned custom kit.

You can now play the voice you have assigned to the pad/pedal.

# **Setting the Reverb ON/OFF**

Different depths of the DD-65/YDD-60's reverb effect can be added to the DD-65/YDD-60's overall sound.

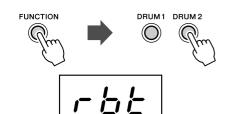


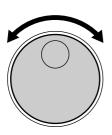
## **1** Press the [REVERB] button.

When you press the **[REVERB]** button the button's lamp lights, and the ambience of a room or concert hall is added to the sound.

# **2** To turn Reverb off, press the [REVERB] button again. (Make sure that the lamp is not lit.)

# **Setting the Reverb type**







# **1** Enter the Reverb type setting function.

Press the [FUNCTION] button once, then press the [DRUM 1] or [DRUM 2] button a number of times until the "rbt" item appears. The currently selected Reverb type number appears next to the "rbt" indication.

# **2** Change the reverb type by turning the DIAL.

#### Reverb type List

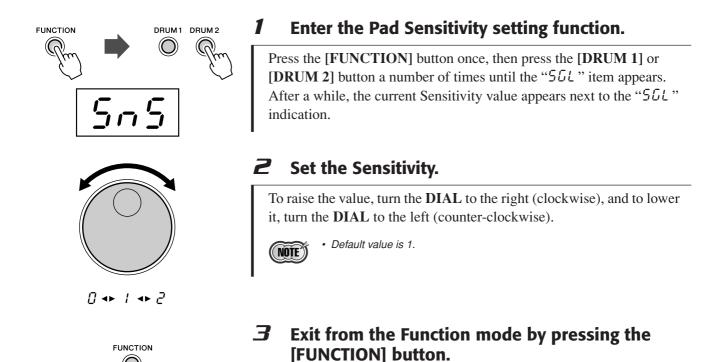
No.	Reverb Type
1	Hall 1
2	Hall 2
3	Hall 3
4	Room 1
5	Room 2
	1 2 3 4

No.	Reverb Type
6	Stage 1
7	Stage 2
8	Plate 1
9	Plate 2
10	Off

**3** Press the [FUNCTION] button to exit from the Function mode.

# **Setting the Pad Sensitivity**

The instrument allows you to custom-set the sensitivity of the pads (range 0-2). When set to a value of 2, the pad sensitivity is the highest, providing the most dynamic range for your playing (softest to loudest volume).



#### About the Pad Sound Mechanism

Each time you strike a pad, the sensor which is located at the bottom of the pad triggers an electronic signal and makes a drum sound.

If you strike a pad too strongly, nearby sensors may also respond to the hit and trigger unwanted sounds. The DD-65/ YDD-60 is set to ignore weak signals from the pads in order to prevent inadvertent, unwanted sounds. However, this may result in problems when intentionally striking two pads simultaneously. If one pad is struck strongly and the other weakly, the pad struck weakly may not sound (even though you want it to).

To solve this, you can change the DD-65/YDD-60 settings or alter your playing technique (as described below).

- Striking two pads simultaneously results in one of the pads not sounding.
  - $\rightarrow$  Set the pad sensitivity level to 2. This may solve the problem if you strike one of the pads weakly.
  - $\rightarrow$  Better yet, take care to strike both pads with equal force.
- Striking one pad results in other pads also sounding, even though they were not struck.

→ Set the pad sensitivity level to 0. With this setting, pads that are not struck are effectively kept from responding to strong hits on nearby pads.

# **Setting the Click ON/OFF**

The instrument includes a click sound with adjustable tempo and time signature.



Press the [CLICK] button. The click sounds in rhythm at the current tempo. (See "Adjusting the Tempo" on page 25.) To turn the click off, press the button once again.

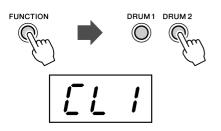
# Setting the Time Signature of the Click

### Setting the numerator of the time signature .....

The range is 0 to 16.

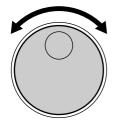
The first beat is accented with a bell sound and the rest with clicks.

1



### Enter the numerator value setting function.

Press the [FUNCTION] button once, then press the [DRUM 1] or [DRUM 2] button a number of times until the "*EL !*" item appears. After a while, the current numerator value appears next to the "*EL !*" indication.





## **2** Set the numerator value of the time signature.

To raise the value, turn the **DIAL** to the right (clockwise), and to lower it, turn the **DIAL** to the left (counter-clockwise).



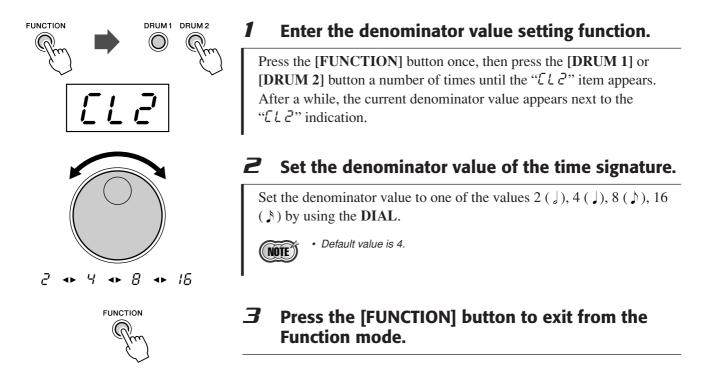
• Default value is 4.

• When set to 00, the click sounds all beats with a click sound (no accent).



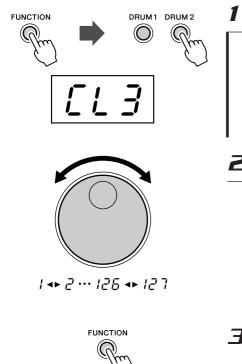
### Setting the denominator of the time signature .....

Set the basic note value for each measure.



## Setting the click volume .....

Sets the click volume (range: 1–127).



# Enter the click volume setting function.

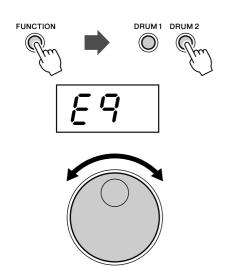
Press the **[FUNCTION]** button once, then press the **[DRUM 1]** or **[DRUM 2]** button a number of times until the " $\mathcal{L}\mathcal{J}$ " item appears. After a while current click volume will appear next to the " $\mathcal{L}\mathcal{J}$ " indication.

# **2** Set the click volume by using the dial.

# *B* Press the [FUNCTION] button to exit from the Function mode.

# **Setting Equalization On/Off**

When you use the internal speakers, set Equalization to ON (default setting is on). When you use headphones or external speakers, set this to off.



# 

OFF 🔸 On

## **1** Enter the Equalization setting function.

Press the [FUNCTION] button once, then press the [DRUM 1] or [DRUM 2] button a number of times until the " $\mathcal{E}$  9" item appears. After a while, the current On/Off setting will appear next to the " $\mathcal{E}$  9" indication.

## **2** Set the Equalizer On/Off.

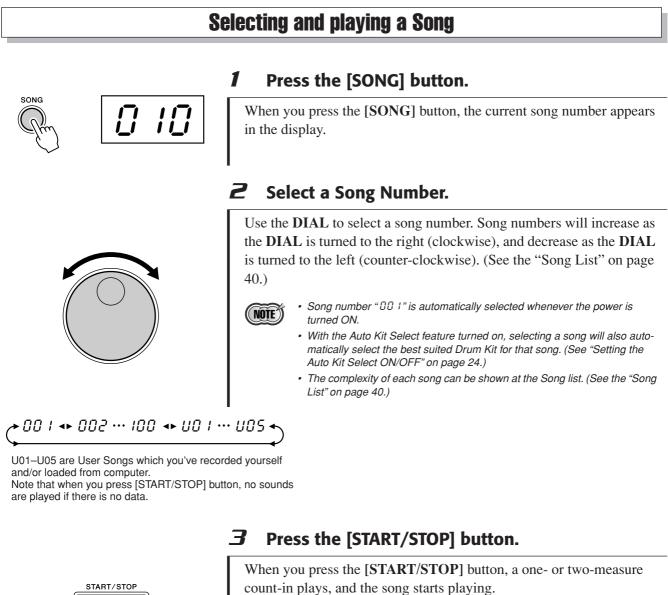
Turn the **DIAL** clockwise to set to ON, and turn it counter-clockwise to set it to OFF.

# *H* Press the [FUNCTION] button to exit from the Function mode.



This instrument features 100 different songs (five demo songs, as well as Rhythm patterns and Fill-in patterns) that can be used to provide accompaniment. (See the "Song List" on page 40.)

U01–U05 can also be used to playback songs you've recorded yourself and/or loaded from computer. Refer to the section "Transferring Song files to and from a connected computer" on page 34 for details. Select one of the songs and listen to it.



As the song is playing, the Song's current measure will be shown in the display. Try playing the pads and pedals along with the song. To stop playback of the song, press the **[START/STOP]** button once again.



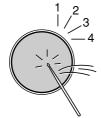
• You can also use the TAP START function to start songs (see page 23).

# Tap Start

The Tap Start function allows you to set the song's overall tempo as well as start the accompaniment—simply by tapping out the rhythm.

The accompaniment will playback at the tempo with which the pads are struck or the pedals are pressed.







## **1** Press the [BREAK/TAP] button.

While song playback is stopped, press the [**BREAK/TAP**] button. All three of the beat lamps flash, indicating the instrument is set to Tap Start standby.

To cancel the Tap Start mode, simply press the **[BREAK/TAP]** button once again (the beat lamps will turn off).

# **2** Play the Tap Start.

In the case of a song in 4/4, strike any pad or press any pedal four times, and the accompaniment will start at the desired tempo.



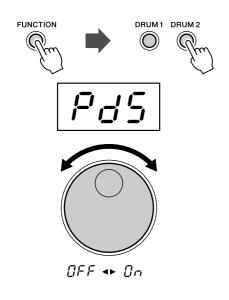
• The number of times needed to strike the pad will change according to the following time signatures; 5/4, 5 times; 4/4, 4 times; 3/4, 3 times; 6/8, 2 times.

## **3** Stop the Song Playback.

Press the **[START/STOP]** button and the song accompaniment will stop.

# **Pad Start**

The Pad Start function allows to start the song simply by striking a pad or pressing a pedal. To stop the song, press the **[START/STOP]** button.



## **1** Enter the Pad Start setting function.

Press the [FUNCTION] button once, then press the [DRUM 1] or [DRUM 2] button a number of times until the " $\rho d 5$ " item appears. After a while, the current On/Off status appears next to the " $\rho d 5$ " indication.

# **2** Turn Pad Start On/Off.

Turn the **DIAL** clockwise to set to ON, and turn it counter-clockwise to set it to OFF.

• Default setting is OFF.

# *B* Press the [FUNCTION] button to exit from the Function mode.

# Setting the Auto Kit Select ON/OFF

With the Auto Kit Select feature turned on, the best suited Drum Kit for the song will automatically be selected.

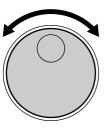
If Auto Kit Select is OFF, the Drum kit does not change even if the song number is changed.

1



## Enter the Auto Kit Select function.

Press the **[FUNCTION]** button once, then press the **[DRUM 1]** or **[DRUM 2]** button a number of times until the " $\Re \xi$  5" item appears. After a while, the current On/Off status will appear next to the " $\Re \xi$  5" indication.



0FF 🔸 0n



# **2** Turn Auto Kit Select On/Off.

Turn the **DIAL** clockwise to set to ON, and turn it counter-clockwise to set it to OFF.





• Default setting is ON.

# *B* Press the [FUNCTION] button to exit from the Function mode.



• Original factory setting is on.

# **Adjusting the Tempo**

The song tempo and Click tempo can be set anywhere from 11 to 320 beats per minute. The higher the tempo value, the faster the tempo.

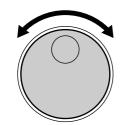




1

# Press the [TEMPO] button.

The current tempo value (11–320) appears in the display.



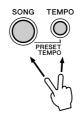
| | → |2 … 3 |9 → 320

# **2** Set the Tempo.

Use the **DIAL** to select the TEMPO. Turn the **DIAL** to the right (clockwise) to increase the Tempo value, and turn it to the left (counter-clockwise) to decrease the value.



 When both the [SONG] and [TEMPO] buttons are pressed simultaneously, the preset tempo of the currently selected song is automatically applied.



### • About the Beat Indicator

During song playback, the three beat lamps in the display will flash in a specific pattern to help you in keeping the beat.

For a song in 4/4 time at a tempo of 120 bpm:

1st beat	2nd beat	3rd beat	4th beat
. 15.0	. 150	° /2°0	° <b>/ 2 0</b>

# Press the [SONG] button to exit from the Tempo setting mode.



 The tempo value cannot be changed while the demo is playing or during recording.

# Play along with a Song



### Use the pads and pedals to play along with the song accompaniment.

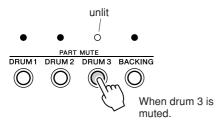


The instrument can play a total of 32 notes simultaneously. That includes notes produced by song accompaniment, pads, foot pedals, and note data received through the MIDI IN jack.

# **Setting the Track ON/OFF**

The instrument's song accompaniment consists of 4 tracks: Drum tracks 1, 2, and 3, and the Backing track.

DRUM 1	Bass Drum
DRUM 2	Snare Drum
DRUM 3	Cymbal
BACKING	Backing



Pressing a Track button ([**DRUM 1**], [**DRUM 2**], [**DRUM 3**], [**BACKING**]) will mute (turn off the sound) the corresponding track and its indicator lamp will turn off.

Muting DRUM 1, DRUM 2 and DRUM 3 tracks allows you to play along with the song and practice the missing part.

## **Break**

With the Break function, you can liven up songs by adding your own solos or fills, whenever you want.

Striking a pad while in the Break mode, the song's accompaniment will be muted until the end of the measure you have finished your fill or solo in.





# **1** During song playback, press the [BREAK/TAP] button.

During song playback, press the [**BREAK/TAP**] button. The three beat lamps in the display flash, indicating the instrument is in Break standby mode. To cancel the Break mode, simply press the [**BREAK**/ **TAP**] button once again. (The beat lamps flash in tempo.)

# **2** Play the Break.

Strike any pad or pedal, and the accompaniment will mute until the end of the measure you played in. You can play a drum fill or drum solo during this break.

The instrument returns to the Break standby mode when the Break measure is completed.



#### 7 Exit the Break mode.

To exit the Break mode, press the [BREAK/TAP] button. The Break mode is also exited when the song is stopped.



The Break does not function if DEMO is started.

# **Using A-B Repeat**

If you want to practice a particular section of a song, you can specify that section's "A" (start repeat) and "B" (end repeat) points. The accompaniment will continuously repeat between points "A" and "B" allowing you to practice between those points for as long as you like.



#### 1 Set the "A" (start repeat) point.

When the song playback has reached the start of the section you want to practice, press the [A-B REPEAT] button and the "A" repeat point is set. An " $\mathcal{A}$ " will appear in the display.

When the song playback has reached the end point of the section you want to practice, press the [A-B REPEAT] button once again to set the "B" point ("b" appears in the display). A one-measure count-in plays ("R - b" appears in the display), then the specified section plays back

repeatedly. The current measure number will appear in the display dur-

# Set the "B" (end repeat) point.



iΠ

R



ing repeat playback.

• The A-B Repeat start and end points can only be set in measure steps.

#### 3 Stop the A-B REPEAT.

Press the [START/STOP] button and the song accompaniment will stop.

Press the [START/STOP] button once again and the accompaniment will again repeat between the set points.



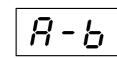
· Repeat is canceled when a different song is selected.

### Exit the Repeat

To exit the A-B Repeat function, press the [A-B REPEAT] button during playback, and the A-B Repeat mode will be canceled (the A-B Repeat points will also be canceled) and normal playback of the accompaniment will continue.

When the song is stopped, pressing the [A-B REPEAT] button cancels the A-B Repeat points.





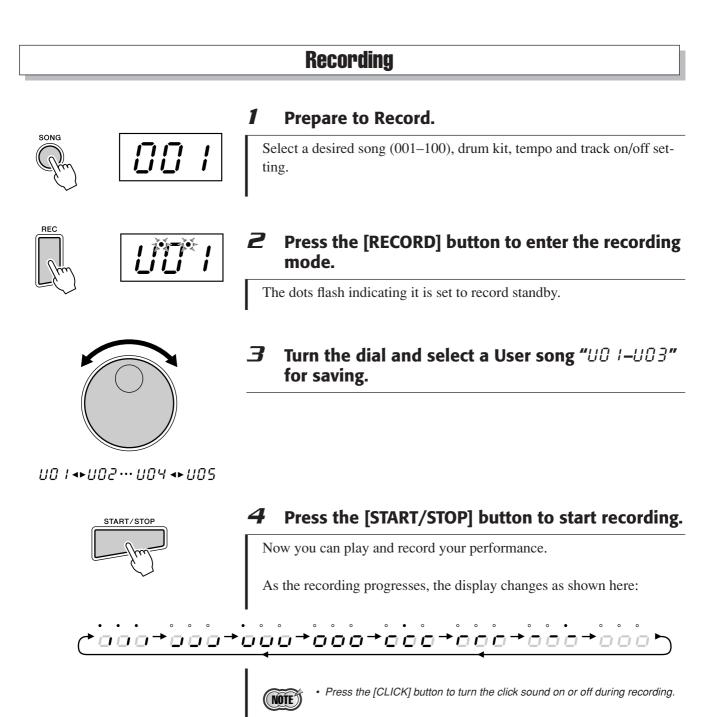




The User Songs feature (song number UO1–UO5) allows you to record and playback five original songs (Maximum 10,000 notes approximately per song).

### Data that can be recorded in the User Song Mode

- Drum pad and pedal played data
- Song data (the number cannot be changed while in the RECORD Mode)
- Track On/Off settings
- Tempo setting (The tempo cannot be changed while in the RECORD mode)
- Song Volume setting





# **5** Stop Recording.

To stop recording, press the [START/STOP] button.



 If the memory becomes full while recording is in progress, "FL" will appear in the display and recording will automatically stop.

#### **<u>A</u> CAUTION**

- Please note that if, in step 3, you select a User Song which has been recorded or contains data, it will be overwritten with new data.
- While the data is being recorded ("-"appears and moves from left to right on the display), never interrupt the power supply (e.g., remove the batteries or unplug the AC adaptor). Doing so can result in a loss of data.

# Playing the recorded song

The recorded User Songs (UO1–UO5) can be played back in the same manner as any song (song numbers 001–100).



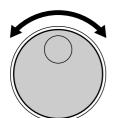
The user songs (UO1–UO5) are located to next to the number 100 (before 001).

# **Song Clear**

The Song clear operation completely erases all recorded data on all tracks of a selected user song.

1





00 / ◀► 002 ··· 004 ◀► 005



### Press the [REC] button.

# Turn the dial to select the desired song (U01–U05) to be cleared.

To cancel the Clear operation, press the [REC] button again.

# *B* Press the [START/STOP] button two times.

The Clear operation will be executed.

#### 

• While the data is being cleared (a "-" mark appears and moves from left to right on the display), never interrupt the power supply (e.g., by removing the batteries or unplugging the AC adaptor). Doing so can result in loss of data.



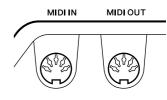
The MIDI IN and MIDI OUT terminals, located on this instrument's rear panel, allow connection to other MIDI instruments, devices and computers for expanded musical functionality—for example, using this instrument to play sounds on other instruments, or for recording your performance to a sequencer or computer.



• Preset song data cannot be transmitted via the MIDI OUT terminal.

# What is MIDI?

MIDI (Musical Instrument Digital Interface) is a world-standard interface for communication between electronic musical instruments and music devices. When MIDI-equipped instruments are connected via a MIDI cable, it becomes possible to transfer performance and setting data between them for significantly enhanced performance and production potential.



#### 

Connect this instrument to external equipment only after turning off power for all devices. Then, turn
on the power, first to this instrument, then to the connected external equipment.

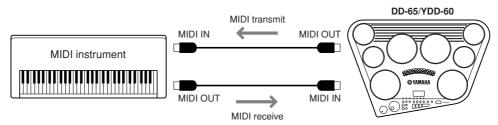
# What You Can Do With MIDI

- Transferring performance data between this instrument and MIDI-equipped instruments or computer. (page 30)
- Transferring SONG data between this instrument and computer. (page 34)

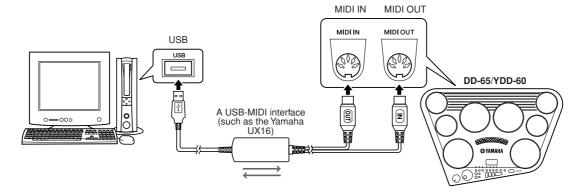
# **Transferring Performance Data To and From Another Instrument**

By connecting this instrument to other MIDI devices or a computer, the performance data of the instrument can be used on those other MIDI devices or computer, and also the performance data from other MIDI devices and computer can be received and sounded with this instrument.

#### • When the instrument is connected with another MIDI device, it transmits/receives performance data.



• When the instrument is connected with a computer, it transmits/receives performance data.



About MIDI

A Yamaha UX16 or similar USB-MIDI interface (sold separately) will be necessary for MIDI connection between the instrument and a USB equipped computer.

Make sure to purchase a Yamaha UX16 or a quality USB-MIDI interface at a musical instrument store, computer store or electrical appliance store.

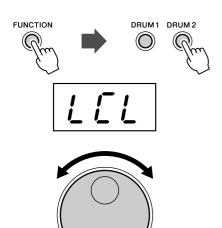
If you use the UX16 interface, install the driver supplied with the interface on your computer.



• When using a computer, special software (sequencer software) is needed.

# 

 Normally, this should be set to "on"—since you'll want to hear the sound of the instrument as you play it. However, for external sequencer applications, you may need to set this to "off" to avoid getting "double" notes, in which the sounds of the instrument are played twice—once from the pads and once again by the pad data routed through the sequencer.



NOTE

NFF 🔸 On



## Enter the Local On/Off setting function.

Press the [FUNCTION] button once, then press the [DRUM 1] or [DRUM 2] button a number of times until the "L [L" item appears. After a while, the current On/Off status appears next to the "L [L" indication.

# **2** Turn Local On/Off.

Turn the **DIAL** clockwise to set to ON, and turn it counter-clockwise to set it to OFF.



1

Default setting is ON.

# *H* Press the [FUNCTION] button to exit from the Function mode.

 Regardless of the Local ON/OFF setting, the instrument's performance data is always sent to the MIDI OUT terminals for transmission to external MIDI devices.

### 

NOTE

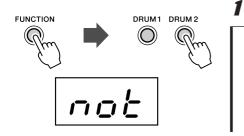
• No sound comes from speakers when Local control is set to OFF.

# **Setting the MIDI Note Number**

Each pad and pedal (10 total) can be assigned a specific MIDI note number anywhere from C-2 to G8.



For information on transmit notes and voices, refer to the "Drum Map" on page 48.



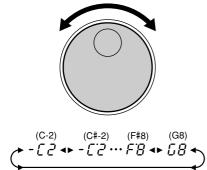
# Enter the MIDI Note number setting function.

Press the **[FUNCTION]** button once, then press the **[DRUM 1]** or **[DRUM 2]** button a number of times until the "nok" item appears. After a while, the MIDI note number currently assigned to Pad 1 appears next to the "nok" indication.



\* (sharp)

Indicates the note number is C#-2





# **2** Select a pad or pedal to be assigned a MIDI Note Number.

Strike any pad to see the currently assigned MIDI note number for the pad in the display. Sharp notes are indicated by a beat lamp on the right side of the display.

# **3** Assign a MIDI Note Number.

To select the desired MIDI note number, turn the **DIAL** to the right (clockwise) and the MIDI note numbers will increase. Turn the **DIAL** to the left (counter-clockwise) and MIDI note numbers will decrease.



You can also select the MIDI note number by striking the pad repeatedly. Every time the pad is struck, the value will increase by semitone steps.

# **4** Press the [FUNCTION] button to exit from the Function mode.



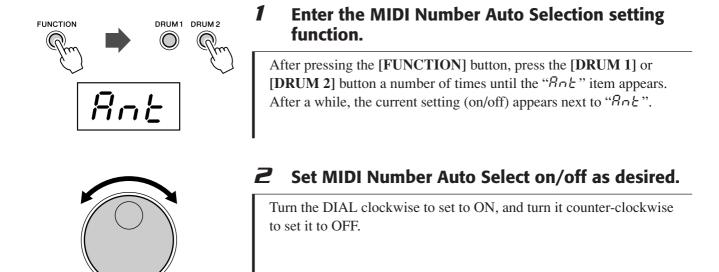
 When you select a drum Kit or Custom Kit, the MIDI Note Number will be applied to the preset value. If the Auto Kit Select is set to ON and another Song is selected, the MIDI Note Number will be applied to the preset value.

• MIDI Note Number Auto Selection ON/OFF is automatically turned off when a MIDI Note Number is changed.

# **MIDI Note Number Auto Selection ON/OFF**

Ordinarily, you should keep this function set to on for the instrument (default setting is on). When MIDI Number Auto Selection is on and you strike the pad, the MIDI note number corresponding to the pad (voice) you strike is sent via the MIDI OUT terminal.

On the other hand, when MIDI Number Auto Selection is off and you strike the pad, the MIDI note number that you've specifically assigned to the pad is sent via the MIDI OUT terminal.





OFF 🔸 On

# *H* Press the [FUNCTION] button to exit from the Function mode.



 MIDI Note Number Auto Selection ON/OFF is automatically turned off when a MIDI Note Number is changed.

# **Transferring Song files to and from a connected computer**

Even though this instrument has 100 preset songs, you can also transmit Song files from your computer to this instrument's Flash memory. Since the area in Flash memory is shared between User songs (U01–O05) and loaded songs, you may need to erase some User songs to load the data. Files of SMF format 0 that you've loaded to the instrument can be played. For details about how to transmit the data using the Musicsoft Downloader application, refer to the Online help topic "Transferring Data Between the Computer and Instrument (for unprotected data)" of the Musicsoft Downloader.

\* The SMF (Standard MIDI File) format is one of the most common and widely compatible sequence formats used for storing sequence data. There are two variations: Format 0 and Format 1. A large number of MIDI devices are compatible with SMF Format 0, and most commercially available MIDI sequence data is provided in SMF Format.

### Installing Musicsoft Downloader.....

You can download the "Musicsoft Downloader" application from the following website. Make sure that your computer has an Internet communication, and then install the application on your computer.

#### http://music.yamaha.com/download/



You can obtain the latest version of the Musicsoft Downloader at the above website address.

#### • The minimum computer requirements for Musicsoft Downloader operation

OS	: Windows 98SE/Me/2000/XP Home Edition/XP Professional
CPU	: 233 MHz or higher; Intel® Pentium®/Celeron® processor family (500 MHz or more is recommended)
	recommended)
Memory	: 64 MB or more (256 MB or more is recommended)
Hard Disk	: at least 128 MB of free space (at least 512 MB of free space is recommended)
Display	: 800 x 600 HighColor (16-bit)
Other	: Microsoft <sup>®</sup> Internet Explorer <sup>®</sup> 5.5 or higher

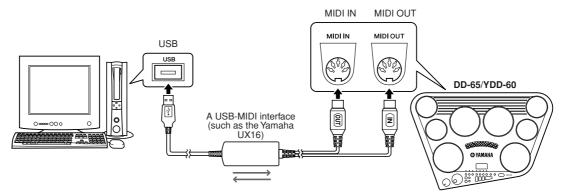
### Connecting a personal computer .....

After installing the Musicsoft Downloader application on your computer, connect the instrument as described below.

A Yamaha UX16 or similar USB-MIDI interface (sold separately) will be necessary for MIDI connection between the instrument and a USB equipped computer.

Make sure to purchase a Yamaha UX16 or a quality USB-MIDI interface at a musical instrument store, computer store or electrical appliance store.

If you use the UX16 interface, install the driver supplied with the interface on your computer.



### ■ Transferring song files from a computer .....

You can transmit Song files from your computer to your instrument's Flash Memory. For details about how to transmit the data using the Musicsoft Downloader application, refer to the Online help topic "Transferring Data Between the Computer and Instrument (for unprotected data)" of the Musicsoft Downloader.



 The Musicsoft Downloader application may not be able to access the instrument in the following cases:

- During Demo playback
- During Song playback
- During recording

#### • Data that can be loaded to the instrument from a computer

Songs	: 5 Songs max (U01–U05)
Data	: 70 Kbytes per song
Song data Format	: SMF Format 0
Song data	: ***.MID (MIDI Song)

#### 

- Use the power adaptor when transferring data. The data can be corrupted if the batteries fail during the transfer.
- Note that user songs 01 to 05 are commonly used for songs you've recorded and/or loaded. Be careful not to erase your important data.
- Never turn the power off and never plug/unplug the AC power adaptor during data transmission. Not only will the data fail to be transferred and saved, but operation of the flash memory may become unstable and its contents may disappear completely when the power is turned on or off.



 Close the window to exit from the Musicsoft Downloader and re-enable control of the instrument.

### ■ Transferring user song files from the instrument to a computer...

You can transfer the User Songs or loaded Songs from computer stored to the instrument, to a computer by using Musicsoft Downloader. For details about how to transmit Song data using the Musicsoft Downloader application, refer to the Online help topic "Transferring Data Between the Computer and Instrument (for unprotected data)" in the application.

• Data that can be transferred to a computer from the instrument

• User songs (U01–U05)



· Preset Song data cannot be transmitted from the instrument.

• Do not rename the user file on the computer. If you do so, it will not be recognized when transferred to the instrument.

#### • Erasing Transferred Song from the instrument's Memory

To erase all Memory (including data transferred from a computer), use the Initial Clear function on page 36.

To erase specific Songs transferred from the computer, use the Delete function on Musicsoft Downloader.



# Backup and Initialization.....

#### Backup

Some internal parameters will be backed up to internal memory even if the power is turned off. You can initialize all internal memory to the default settings or initialize the memory excepting the Songs.

#### Following parameters remain in memory

- User Songs (including songs loaded from computer)
- Custom Kit
- Touch Sensitivity
- Auto Kit Select ON/OFF
- Song Volume

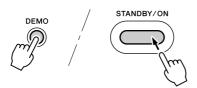
- Click Volume
- Pad Start ON/OFF
- MIDI note number
- MIDI Note Number Auto Selection ON/ OFF
- Equalization ON/OFF

#### Initialization

This function erases all backup data in the instrument's flash memory and restores the initial default settings. The following initialization procedures are provided.

# ■ Initial Clear.....

To clear all data backed up to the internal flash memory (described above), turn the power on by pressing the [STANDBY/ON] switch while holding the [DEMO] button. The backed up data will be erased and the default values restored.





"FEL" appears, followed by song number "00 I"

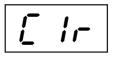
### 🗥 CAUTION

When you execute the Initial Clear operation, all backup data will be cleared. You can save the data of the five built-in User Songs to a computer by using Musicsoft Downloader.

## Back Up Clear.....

To clear all backed up data, with the exception of song data, that has been memorized to the internal flash memory, turn the power on by pressing the [STANDBY/ON] switch while holding the [FUNC-TION] button.





"L Ir" appears, followed by song number "00 I"

# Troubleshooting.....

In many cases, problems or malfunctions that occur during use can be remedied easily. Please check the following list before deciding that your instrument is damaged. If the suggested remedy is ineffective, take the instrument to an authorized Yamaha dealer for proper diagnosis and repair. Do not attempt to repair this digital instrument by yourself as serious damage may occur.

Problem	Cause/Solution
A buzz or click occurs momentarily when the instrument is turned ON or OFF	This is a normal power surge noise that occurs when the POWER switch is operated.
The LED display is completely dark.	The batteries are low and should be replaced with a com-
When the pads are struck, the display is dark and returns to " $DD$ /".	plete set of six new batteries immediately. Ideally, an optional AC adaptor should be used to power the instrument
The Custom Kit voice assignments have disappeared or defaulted.	(see page 8).
When using a mobile phone, noise is produced.	Using a mobile phone in close proximity to the instrument may produce interference. To prevent this, turn off the mobile phone or use it further away from the instrument.
No sound comes from the speakers.	<ul> <li>The volume is set too low. Adjust the volume (see page 12).</li> <li>A plug is inserted into the PHONES/OUTPUT jack and should be taken out (see page 9).</li> <li>The LOCAL ON/OFF is set to OFF. Set the LOCAL ON/ OFF to ON (see page 31).</li> </ul>
The selected voice does not sound when the pad is struck.	Use the PAD ASSIGN function to program the desired voice to the appropriate pad (see page 16).
The desired voice has not been assigned to the pad.	
Suddenly "FL" appears and recording is stopped.	The amount of recorded data has exceeded the limit of 10,000 notes.
Song is automatically started when Pad is struck.	Pad Start is set to ON. Set Pad Start to OFF. (See page 23.)

# Drum Voice List .....

# Panel Voice List

Voice	
No.	Voice Name
*1	Bass Drum AMB+
*2	Bass Drum Power Open
*3	Bass Drum Power Closed
4	Bass Drum Soft
5	Bass Drum Hard
6	Bass Drum
7	Bass Drum 2
8	Bass Drum H
9	BD Rock
10	BD Gate
11	BD Analog L
12	BD Analog H
13	AnBD Dance-1
14	AnBD Dance-2
15	AnBD Dance-3
16	BD Jazz
17	Bass Drum L
18	Gran Cassa
19	Gran Cassa Mute
*20	Snare Soft Power 1
<b>*</b> 21	Snare Power 1
*22	Snare Rough 1
*23	Open Rim Power 1
*24	Snare Power 2
*25	Snare Rough 2
26	Snare H Soft
27	Snare M
28	Snare H Hard
29	Open Rim Shot
30	Snare H Soft 2
31	Snare M 2
32	Snare H Hard 2
33	Open Rim Shot 2
34	SD Room L
35	SD Room H
36	SD Rock H
37	SD Rock L
38	SD Rock Rim
39	Snare L
40	SD Elec L
41	Analog Snare 1
42	AnSD Snappy
43	AnSD Q
43	AnSD Ana+Acoustic
45	AnSD OpenRim
45	SD Jazz L
40	SD Jazz M
	Marching Sn M
48	Marching Sn M Marching Sn H
50	Brush Tap
51 *50	Brush Slap
*52	Tom Power 6
*53 *54	Tom Power 5
54	Tom Power 4

Voice No.	Voice Name
<b>*</b> 55	Tom Power 3
<b>*</b> 56	Tom Power 2
<b>*</b> 57	Tom Power 1
58	High Tom
59	Mid Tom H
60	Mid Tom L
61	Low Tom
62	Floor Tom H
63	Floor Tom L
64	Room Tom 6
65	Room Tom 5
66	Room Tom 4
67	Room Tom 3
68	Room Tom 2
69	Room Tom 1
70	Rock Tom 6
71	Rock Tom 5
72	Rock Tom 4
73	Rock Tom 3
74	Rock Tom 2 Rock Tom 1
75	
76 77	E Tom 6 E Tom 5
77	E Tom 4
78	E Tom 3
80	E Tom 2
81	E Tom 1
82	Analog Tom 6
83	Analog Tom 5
84	Analog Tom 4
85	Analog Tom 3
86	Analog Tom 2
87	Analog Tom 1
88	Jazz Tom 6
89	Jazz Tom 5
90	Jazz Tom 4
91	Jazz Tom 3
92	Jazz Tom 2
93	Jazz Tom 1
94	Brush Tom 6
95	Brush Tom 5
96	Brush Tom 4
97	Brush Tom 3
98	Brush Tom 2
99	Brush Tom 1
**100	Hi-Hat Closed Power 1
**101	Hi-Hat Pedal Power
**102	Hi-Hat Open Power
**103	Hi-Hat Closed Power 2
*104	Hi-Hat Closed
*105	Hi-Hat Pedal
*106	Hi-Hat Open
*107	Analog HH Closed 1
*108	Analog HH Closed 2

Voice	
No.	Voice Name
*109	Analog HH Open
*110	Analog HH Closed 3
*111	Analog HH Closed 4
*112	Analog HH Open 2
<b>*</b> 113	Crash Cymbal Stereo 1
<b>*</b> 114	Crash Cymbal Stereo 2
<b>*</b> 115	Ride Cymbal Stereo 1
<b>*</b> 116	Ride Cymbal Stereo 2
<b>*</b> 117	Ride Cymbal Cup Stereo
<b>*</b> 118	Chinese Cymbal Power
<b>*</b> 119	Splash Cymbal Power
120	Crash Cymbal 1
121	Crash Cymbal 2
122	Ride Cymbal 1
123	Ride Cymbal 2
124	Ride Cymbal Cup
125	Chinese Cymbal
126	Splash Cymbal
127	Analog Cymbal
<b>*</b> 128	Side Stick Power
129	Side Stick
130	Analog Side Stick
131	Hand Clap
132	Sticks
133	Castanet
134	Tambourine 1
135	Tambourine 2
136	Finger Snap
137	Vibraslap
138	Conga H Tip
139	Conga H Heel
140	Conga H Open
141	Conga H Mute
142	Conga H Slap Open
143	Conga H Slap
144	Conga H Slap Mute
145	Conga L Open
146	Conga L Mute
147	Conga L Slap Open
148	Conga L Slide
149	Bongo H Open 1 Finger
150	Bongo H Open 3 Finger
151	Bongo H Rim
152	Bongo H Tip
153	Bongo H Heel
154	Bongo H Slap
155	Bongo L Open 1 Finger
156	Bongo L Open 3 Finger
157	Bongo L Rim
158	Bongo L Slap
150	Timbale H Open
160	Timbale L Open
160	Timbale Paila H
162	Timbale Paila L

Voice No.	Voice Name	
163	Cowbell Top	
164	Agogo H	
165	Agogo L	
166	Cabasa	
167	Maracas	
168	Guiro Short	
169	Guiro Long	
170	Claves	
171	Wood Block H	
172	Wood Block L	
173	Cuica Mute	
174	Cuica Open	
175	Triangle Mute	
176	Triangle Open	
177	Shaker	
178	Jingle Bell	
179	Wind Chime	
180	Surdo Mute	
181	Surdo Open	
182	Tablah Tak 4	
183	Tablah Tak 2	
184	Tablah Sak 1	
185	Tablah Dom 1	
186	Daholla Dom	
187	Riq Snouj 2	
188	Riq Tak 1	
189	Riq Tak 2	
190	Riq Brass 2	
191	Riq Dom	
192	Katem Dom	
193	Katem Sak 2	
194	Sagat 2	
195	Baya Ge	
196	Baya Ke	
197	Baya Ghe	
198	Baya Ka	
199	Tabla Na	
200	Tabla Tin	
201	Tabla Di	
202	Tabla Ne	F
203	Bangu	

Voice No.	Voice Name
204	Paigu Middle
205	Dagu Heavy
206	Zhongcha Open
207	Zhongcha Mute
208	Luo Big
209	Luo High
210	Zhongluo Open
211	Xiaoluo Open
212	Xiaocha Mute
213	Muyu Mid
214	Cajon Lo
215	Cajon Mute
216	Cajon Slap
217	Djembe Lo
218	Djembe Mute
219	Djembe Slap
220	PotDrum Open
221	PotDrum Close
222	TalkingDrum Open
223	TalkingDrum BendUp
224	TalkingDrum Slap
225	TalkingDrum LeftHand-Open
226	Oodaiko
227	Oodaiko Rim
228	Yaguradaiko
229	Yaguradaiko Rim
230	Atarigane
231	Shimedaiko
232	Tsudumi
233	Ainote
234	Scratch Cut
235	Scratch
236	Laugh
237	Scream
238	Punch
239	Car Crash
240	Yo!
241	Go!
242	Get up!
243	Whoow!
244	Huuaah!

Voice Name
Uh!+Hit
Footsteps
Frog
Rooster
Dog
Cat
Owl
Horse Neigh
Cow
Lion

# Phrase List

Voice No.	Voice Name
255	Simple Rock
256	Pop Rock
257	R&R
258	Groove Rock
259	Hard Rock
260	Black Contemporary
261	Hard Shuffles
262	Blues Shuffle
263	AOR
264	Soul
265	Club Mix
266	House
267	Jazz Funk
268	Ballad
269	R&B
270	Motown
271	Urban Funk
272	Fusion
273	Fusion Samba
274	Jazz
275	Arabic
276	Indian
277	African
278	Conga
279	Timbal

The voice is recorded in stereo.

- \* By assigning Closed and Open Hi-Hat voices to both the Pad and Foot Pedal 2, those voices can be controlled with the Foot Pedal 2 as follows:
  - Strike the pad while pressing the Foot Pedal 2, the "Closed" Hi-Hat voice will sound.
  - Strike the pad without pressing the Foot Pedal 2, the "Open" Hi-Hat voice will sound.
  - Press the Foot Pedal 2 without striking the pad, the Hi-Hat "Pedal" voice will sound.
  - If these voices have been assigned to more than one pad, only the left-most pad can be used with the Pedal function (Closed/Open).

## NOTE:

- Phrase data cannot be transmitted.
- The pan data for each voice is fixed and cannot be changed, regardless of the pad assignments. For example, if a voice containing a "left" pan setting is assigned to a right pad, the actual sound will come from the left.

# Song List .....

Demo           001         DD Funk         -           002         16Beat Ballad         -           003         Swing Jazz         -           004         Latin Pop         -           005         World Beat         -           006         8 Beat 1         Easy           007         8 Beat 2         Easy           008         8 Beat 3         Easy           009         8 Beat 4         Easy           010         8 Beat Pop         Easy           011         8 Beat Rock'n Roll         Nomal           012         16 Beat 1         Nomal           013         16 Beat 2         Nomal           014         16 Beat 3         Nomal           015         16 Beat Dance         Nomal           016         Hard Rock 1         Nomal           017         Hard Rock 3         Difficult           018         Hard Rock 3         Difficult           019         8 Beat Ballad 1         Easy           020         8 Beat Ballad 2         Nomal           021         16 Beat Ballad 3         Nomal           022         16 Beat Shuffle 1         Difficult	Song No.	Song Name	Diffi- culty
00216Beat Ballad-003Swing Jazz-004Latin Pop-005World Beat-Pattern0068 Beat 1Easy0078 Beat 2Easy0088 Beat 3Easy0098 Beat 4Easy0108 Beat PopEasy0118 Beat Rock'n RollNomal01216 Beat 1Nomal01316 Beat 2Nomal01416 Beat 3Nomal01516 Beat DanceNomal016Hard Rock 1Nomal017Hard Rock 2Nomal018Hard Rock 3Difficult0198 Beat Ballad 1Easy0208 Beat Ballad 2Nomal02116 Beat Ballad 1Easy02216 Beat Ballad 2Nomal02316 Beat Ballad 4Nomal02416 Beat Shuffle 1Difficult02516 Beat Shuffle 1Difficult02616 Beat Shuffle 2Difficult0276/8 Slow Rock 1Easy0286/8 Slow Rock 2Nomal030Pop Shuffle 1Nomal031Pop Shuffle 2Nomal032Rock'n Roll ShuffleNomal033Dance SoulNomal034Dance BeatDifficult		Demo	-
003Swing Jazz-004Latin Pop-005World Beat-Pattern0068 Beat 1Easy0078 Beat 2Easy0088 Beat 3Easy0098 Beat 4Easy0108 Beat PopEasy0118 Beat Rock'n RollNomal01216 Beat 1Nomal01316 Beat 2Nomal01416 Beat 3Nomal01516 Beat DanceNomal016Hard Rock 1Nomal017Hard Rock 2Nomal018Hard Rock 3Difficult0198 Beat Ballad 1Easy0208 Beat Ballad 2Nomal02116 Beat Ballad 1Easy02216 Beat Ballad 2Nomal02316 Beat Ballad 4Nomal02416 Beat Shuffle 1Difficult02516 Beat Shuffle 1Difficult0266/8 Slow Rock 1Easy0286/8 Slow Rock 2Nomal030Pop Shuffle 2Nomal031Pop Shuffle 2Nomal032Rock'n Roll ShuffleNomal033Dance SoulNomal034Dance BeatDifficult	001	DD Funk	-
004Latin Pop-005World Beat-Pattern0068 Beat 1Easy0078 Beat 2Easy0088 Beat 3Easy0098 Beat 4Easy0108 Beat PopEasy0118 Beat Rock'n RollNomal01216 Beat 1Nomal01316 Beat 2Nomal01416 Beat 3Nomal01516 Beat DanceNomal016Hard Rock 1Nomal017Hard Rock 2Nomal018Hard Rock 3Difficult0198 Beat Ballad 1Easy0208 Beat Ballad 2Nomal02116 Beat Ballad 2Nomal02216 Beat Ballad 3Nomal02316 Beat Shuffle 1Difficult02416 Beat Shuffle 1Difficult02516 Beat Shuffle 2Difficult0266/8 Slow Rock 1Easy0296/8 Slow Rock 2Nomal030Pop Shuffle 2Nomal031Pop Shuffle 2Nomal032Rock'n Roll ShuffleNomal033Dance SoulNomal034Dance BeatDifficult	002	16Beat Ballad	-
O05         World Beat         -           Pattern           006         8 Beat 1         Easy           007         8 Beat 2         Easy           008         8 Beat 3         Easy           009         8 Beat 4         Easy           010         8 Beat Pop         Easy           011         8 Beat Pop         Easy           012         16 Beat 1         Nomal           013         16 Beat 2         Nomal           014         16 Beat 3         Nomal           015         16 Beat Dance         Nomal           016         Hard Rock 1         Nomal           017         Hard Rock 2         Nomal           018         Hard Rock 3         Difficult           019         8 Beat Ballad 1         Easy           020         8 Beat Ballad 2         Nomal           021         16 Beat Ballad 2         Nomal           022         16 Beat Ballad 3         Nomal           023         16 Beat Shuffle 1         Difficult           024         16 Beat Shuffle 2         Difficult           025         16 Beat Shuffle 2         Nomal           025	003	Swing Jazz	-
Pattern0068 Beat 1Easy0078 Beat 2Easy0088 Beat 3Easy0098 Beat 4Easy0108 Beat PopEasy0118 Beat Rock'n RollNomal01216 Beat 1Nomal01316 Beat 2Nomal01416 Beat 3Nomal01516 Beat DanceNomal016Hard Rock 1Nomal017Hard Rock 2Nomal018Hard Rock 3Difficult0198 Beat Ballad 1Easy0208 Beat Ballad 2Nomal02116 Beat Ballad 2Nomal02216 Beat Ballad 3Nomal02316 Beat Ballad 4Nomal02416 Beat Shuffle 1Difficult02516 Beat Shuffle 1Difficult0266/8 Slow Rock 1Easy0286/8 Slow Rock 2Nomal030Pop Shuffle 2Nomal031Pop Shuffle 2Nomal032Rock'n Roll ShuffleNomal033Dance SoulNomal034Dance BeatDifficult	004	Latin Pop	-
0068 Beat 1Easy0078 Beat 2Easy0088 Beat 3Easy0098 Beat 4Easy0108 Beat 4Easy0108 Beat PopEasy0118 Beat Rock'n RollNomal01216 Beat 1Nomal01316 Beat 2Nomal01416 Beat 3Nomal01516 Beat DanceNomal016Hard Rock 1Nomal017Hard Rock 2Nomal018Hard Rock 3Difficult0198 Beat Ballad 1Easy0208 Beat Ballad 2Nomal02116 Beat Ballad 2Nomal02316 Beat Ballad 3Nomal02416 Beat Shuffle 1Difficult02516 Beat Shuffle 2Difficult0266/8 Slow Rock 1Easy0276/8 BalladEasy0286/8 Slow Rock 1Easy0296/8 Slow Rock 1Easy030Pop Shuffle 2Nomal031Pop Shuffle 2Nomal032Rock'n Roll ShuffleNomal033Dance SoulNomal034Dance BeatDifficult	005	World Beat	-
0078 Beat 2Easy0088 Beat 3Easy0098 Beat 4Easy0108 Beat 4Easy0108 Beat PopEasy0118 Beat Rock'n RollNomal01216 Beat 1Nomal01316 Beat 2Nomal01416 Beat 3Nomal01516 Beat DanceNomal016Hard Rock 1Nomal017Hard Rock 2Nomal018Hard Rock 3Difficult0198 Beat Ballad 1Easy0208 Beat Ballad 2Nomal02116 Beat Ballad 1Easy02216 Beat Ballad 2Nomal02316 Beat Ballad 4Nomal02416 Beat Shuffle 1Difficult02516 Beat Shuffle 2Difficult0266/8 Slow Rock 1Easy0276/8 BalladEasy0286/8 Slow Rock 1Easy0296/8 Slow Rock 2Nomal030Pop Shuffle 2Nomal031Pop Shuffle 2Nomal032Rock'n Roll ShuffleNomal033Dance SoulNomal034Dance BeatDifficult		Pattern	
0088 Beat 3Easy0098 Beat 4Easy0108 Beat PopEasy0118 Beat Rock'n RollNomal01216 Beat 1Nomal01316 Beat 2Nomal01416 Beat 3Nomal01516 Beat DanceNomal016Hard Rock 1Nomal017Hard Rock 2Nomal018Hard Rock 3Difficult0198 Beat Ballad 1Easy0208 Beat Ballad 2Nomal02116 Beat Ballad 2Nomal02316 Beat Ballad 3Nomal02416 Beat Shuffle 1Difficult02516 Beat Shuffle 2Difficult0266/8 Slow Rock 1Easy0286/8 Slow Rock 2Nomal030Pop Shuffle 2Nomal031Pop Shuffle 2Nomal033Dance SoulNomal034Dance BeatDifficult	006	8 Beat 1	Easy
0098 Beat 4Easy0108 Beat PopEasy0118 Beat PopEasy0118 Beat Rock'n RollNomal01216 Beat 1Nomal01316 Beat 2Nomal01416 Beat 3Nomal01516 Beat DanceNomal016Hard Rock 1Nomal017Hard Rock 2Nomal018Hard Rock 3Difficult0198 Beat Ballad 1Easy0208 Beat Ballad 2Nomal02116 Beat Ballad 2Nomal02216 Beat Ballad 3Nomal02316 Beat Ballad 4Nomal02416 Beat Shuffle 1Difficult02516 Beat Shuffle 2Difficult0266/8 Slow Rock 1Easy0286/8 Slow Rock 2Nomal030Pop Shuffle 2Nomal031Pop Shuffle 2Nomal033Dance SoulNomal034Dance BeatDifficult	007	8 Beat 2	Easy
0108 Beat PopEasy0118 Beat Rock'n RollNomal01216 Beat 1Nomal01316 Beat 2Nomal01416 Beat 3Nomal01516 Beat DanceNomal016Hard Rock 1Nomal017Hard Rock 2Nomal018Hard Rock 3Difficult0198 Beat Ballad 1Easy0208 Beat Ballad 2Nomal02116 Beat Ballad 2Nomal02216 Beat Ballad 3Nomal02316 Beat Ballad 4Nomal02416 Beat Shuffle 1Difficult02516 Beat Shuffle 1Difficult0266/8 Slow Rock 1Easy0276/8 BalladEasy0286/8 Slow Rock 2Nomal030Pop Shuffle 2Nomal031Pop Shuffle 2Nomal033Dance SoulNomal034Dance BeatDifficult	008	8 Beat 3	Easy
0118 Beat Rock'n RollNomal01216 Beat 1Nomal01316 Beat 2Nomal01416 Beat 3Nomal01516 Beat DanceNomal016Hard Rock 1Nomal017Hard Rock 2Nomal018Hard Rock 3Difficult0198 Beat Ballad 1Easy0208 Beat Ballad 2Nomal02116 Beat Ballad 2Nomal02216 Beat Ballad 3Nomal02316 Beat Ballad 4Nomal02416 Beat Shuffle 1Difficult02516 Beat Shuffle 2Difficult0266/8 Slow Rock 1Easy0286/8 Slow Rock 2Nomal030Pop Shuffle 1Nomal031Pop Shuffle 2Nomal033Dance SoulNomal034Dance BeatDifficult	009	8 Beat 4	Easy
01216 Beat 1Nomal01316 Beat 2Nomal01416 Beat 3Nomal01516 Beat DanceNomal016Hard Rock 1Nomal017Hard Rock 2Nomal018Hard Rock 3Difficult0198 Beat Ballad 1Easy0208 Beat Ballad 2Nomal02116 Beat Ballad 2Nomal02216 Beat Ballad 3Nomal02316 Beat Ballad 4Nomal02416 Beat Shuffle 1Difficult02516 Beat Shuffle 2Difficult0266/8 Slow Rock 1Easy0286/8 Slow Rock 2Nomal030Pop Shuffle 1Nomal031Pop Shuffle 2Nomal033Dance SoulNomal034Dance BeatDifficult	010	8 Beat Pop	Easy
01316 Beat 2Nomal01416 Beat 3Nomal01516 Beat DanceNomal016Hard Rock 1Nomal017Hard Rock 2Nomal018Hard Rock 3Difficult0198 Beat Ballad 1Easy0208 Beat Ballad 2Nomal02116 Beat Ballad 1Easy02216 Beat Ballad 2Nomal02316 Beat Ballad 3Nomal02416 Beat Shuffle 1Difficult02516 Beat Shuffle 2Difficult0266/8 Slow Rock 1Easy0286/8 Slow Rock 1Easy0296/8 Slow Rock 2Nomal030Pop Shuffle 1Nomal031Pop Shuffle 2Nomal033Dance SoulNomal034Dance BeatDifficult	011	8 Beat Rock'n Roll	Nomal
01416 Beat 3Nomal01416 Beat DanceNomal01516 Beat DanceNomal016Hard Rock 1Nomal017Hard Rock 2Nomal018Hard Rock 3Difficult0198 Beat Ballad 1Easy0208 Beat Ballad 2Nomal02116 Beat Ballad 1Easy02216 Beat Ballad 2Nomal02316 Beat Ballad 3Nomal02416 Beat Ballad 4Nomal02516 Beat Shuffle 1Difficult02616 Beat Shuffle 2Difficult0276/8 BalladEasy0286/8 Slow Rock 1Easy030Pop Shuffle 1Nomal031Pop Shuffle 2Nomal032Rock'n Roll ShuffleNomal033Dance SoulNomal034Dance BeatDifficult	012	16 Beat 1	Nomal
01516 Beat DanceNomal016Hard Rock 1Nomal017Hard Rock 2Nomal018Hard Rock 3Difficult0198 Beat Ballad 1Easy0208 Beat Ballad 2Nomal02116 Beat Ballad 1Easy02216 Beat Ballad 2Nomal02316 Beat Ballad 3Nomal02416 Beat Ballad 4Nomal02516 Beat Shuffle 1Difficult02616 Beat Shuffle 2Difficult0276/8 BalladEasy0286/8 Slow Rock 1Easy0296/8 Slow Rock 2Nomal030Pop Shuffle 2Nomal031Pop Shuffle 2Nomal032Rock'n Roll ShuffleNomal033Dance SoulNomal034Dance BeatDifficult	013	16 Beat 2	Nomal
016Hard Rock 1Nomal017Hard Rock 2Nomal018Hard Rock 3Difficult0198 Beat Ballad 1Easy0208 Beat Ballad 2Nomal02116 Beat Ballad 1Easy02216 Beat Ballad 2Nomal02316 Beat Ballad 3Nomal02416 Beat Ballad 4Nomal02516 Beat Shuffle 1Difficult02616 Beat Shuffle 2Difficult0276/8 BalladEasy0286/8 Slow Rock 1Easy0296/8 Slow Rock 2Nomal030Pop Shuffle 1Nomal031Pop Shuffle 2Nomal032Rock'n Roll ShuffleNomal033Dance SoulNomal034Dance BeatDifficult	014	16 Beat 3	Nomal
017Hard Rock 2Nomal018Hard Rock 3Difficult0198 Beat Ballad 1Easy0208 Beat Ballad 2Nomal02116 Beat Ballad 2Nomal02216 Beat Ballad 2Nomal02316 Beat Ballad 3Nomal02416 Beat Ballad 4Nomal02516 Beat Shuffle 1Difficult02616 Beat Shuffle 2Difficult0276/8 BalladEasy0286/8 Slow Rock 1Easy0296/8 Slow Rock 2Nomal030Pop Shuffle 1Nomal031Pop Shuffle 2Nomal032Rock'n Roll ShuffleNomal033Dance SoulNomal034Dance BeatDifficult	015	16 Beat Dance	Nomal
018Hard Rock 3Difficult0198 Beat Ballad 1Easy0208 Beat Ballad 2Nomal02116 Beat Ballad 2Nomal02216 Beat Ballad 2Nomal02316 Beat Ballad 3Nomal02416 Beat Ballad 4Nomal02516 Beat Shuffle 1Difficult02616 Beat Shuffle 2Difficult0276/8 BalladEasy0286/8 Slow Rock 1Easy0296/8 Slow Rock 2Nomal030Pop Shuffle 1Nomal031Pop Shuffle 2Nomal033Dance SoulNomal034Dance BeatDifficult	016	Hard Rock 1	Nomal
0198 Beat Ballad 1Easy0208 Beat Ballad 2Nomal02116 Beat Ballad 2Nomal02216 Beat Ballad 2Nomal02316 Beat Ballad 3Nomal02416 Beat Ballad 4Nomal02516 Beat Shuffle 1Difficult02616 Beat Shuffle 2Difficult0276/8 BalladEasy0286/8 Slow Rock 1Easy0296/8 Slow Rock 2Nomal030Pop Shuffle 1Nomal031Pop Shuffle 2Nomal032Rock'n Roll ShuffleNomal033Dance SoulNomal034Dance BeatDifficult	017	Hard Rock 2	Nomal
0208 Beat Ballad 2Nomal02116 Beat Ballad 1Easy02216 Beat Ballad 2Nomal02316 Beat Ballad 3Nomal02416 Beat Ballad 4Nomal02516 Beat Shuffle 1Difficult02616 Beat Shuffle 2Difficult0276/8 BalladEasy0286/8 Slow Rock 1Easy0296/8 Slow Rock 2Nomal030Pop Shuffle 1Nomal031Pop Shuffle 2Nomal032Rock'n Roll ShuffleNomal033Dance SoulNomal034Dance BeatDifficult	018	Hard Rock 3	Difficult
02116 Beat Ballad 1Easy02216 Beat Ballad 2Nomal02316 Beat Ballad 3Nomal02416 Beat Ballad 4Nomal02516 Beat Shuffle 1Difficult02616 Beat Shuffle 2Difficult0276/8 BalladEasy0286/8 Slow Rock 1Easy0296/8 Slow Rock 2Nomal030Pop Shuffle 1Nomal031Pop Shuffle 2Nomal032Rock'n Roll ShuffleNomal033Dance SoulNomal034Dance BeatDifficult	019	8 Beat Ballad 1	Easy
02216 Beat Ballad 2Nomal02316 Beat Ballad 3Nomal02416 Beat Ballad 4Nomal02516 Beat Shuffle 1Difficult02616 Beat Shuffle 2Difficult0276/8 BalladEasy0286/8 Slow Rock 1Easy0296/8 Slow Rock 2Nomal030Pop Shuffle 1Nomal031Pop Shuffle 2Nomal032Rock'n Roll ShuffleNomal033Dance SoulNomal034Dance BeatDifficult	020	8 Beat Ballad 2	Nomal
02316 Beat Ballad 3Nomal02416 Beat Ballad 4Nomal02516 Beat Shuffle 1Difficult02616 Beat Shuffle 2Difficult0276/8 BalladEasy0286/8 Slow Rock 1Easy0296/8 Slow Rock 2Nomal030Pop Shuffle 1Nomal031Pop Shuffle 2Nomal032Rock'n Roll ShuffleNomal033Dance SoulNomal034Dance BeatDifficult	021	16 Beat Ballad 1	Easy
02416 Beat Ballad 4Nomal02516 Beat Shuffle 1Difficult02616 Beat Shuffle 2Difficult0276/8 BalladEasy0286/8 Slow Rock 1Easy0296/8 Slow Rock 2Nomal030Pop Shuffle 1Nomal031Pop Shuffle 2Nomal032Rock'n Roll ShuffleNomal033Dance SoulNomal034Dance BeatDifficult	022	16 Beat Ballad 2	Nomal
02516 Beat Shuffle 1Difficult02616 Beat Shuffle 2Difficult0276/8 BalladEasy0286/8 Slow Rock 1Easy0296/8 Slow Rock 2Nomal030Pop Shuffle 1Nomal031Pop Shuffle 2Nomal032Rock'n Roll ShuffleNomal033Dance SoulNomal034Dance BeatDifficult	023	16 Beat Ballad 3	Nomal
02616 Beat Shuffle 2Difficult0276/8 BalladEasy0286/8 Slow Rock 1Easy0296/8 Slow Rock 2Nomal030Pop Shuffle 1Nomal031Pop Shuffle 2Nomal032Rock'n Roll ShuffleNomal033Dance SoulNomal034Dance BeatDifficult	024	16 Beat Ballad 4	Nomal
0276/8 BalladEasy0286/8 Slow Rock 1Easy0296/8 Slow Rock 2Nomal030Pop Shuffle 1Nomal031Pop Shuffle 2Nomal032Rock'n Roll ShuffleNomal033Dance SoulNomal034Dance BeatDifficult	025	16 Beat Shuffle 1	Difficult
0286/8 Slow Rock 1Easy0296/8 Slow Rock 2Nomal030Pop Shuffle 1Nomal031Pop Shuffle 2Nomal032Rock'n Roll ShuffleNomal033Dance SoulNomal034Dance BeatDifficult	026	16 Beat Shuffle 2	Difficult
0296/8 Slow Rock 2Nomal030Pop Shuffle 1Nomal031Pop Shuffle 2Nomal032Rock'n Roll ShuffleNomal033Dance SoulNomal034Dance BeatDifficult	027	6/8 Ballad	Easy
030Pop Shuffle 1Nomal031Pop Shuffle 2Nomal032Rock'n Roll ShuffleNomal033Dance SoulNomal034Dance BeatDifficult	028	6/8 Slow Rock 1	Easy
031Pop Shuffle 2Nomal032Rock'n Roll ShuffleNomal033Dance SoulNomal034Dance BeatDifficult	029	6/8 Slow Rock 2	Nomal
032Rock'n Roll ShuffleNomal033Dance SoulNomal034Dance BeatDifficult	030	Pop Shuffle 1	Nomal
033Dance SoulNomal034Dance BeatDifficult	031	Pop Shuffle 2	Nomal
034 Dance Beat Difficult	032	Rock'n Roll Shuffle	Nomal
	033	Dance Soul	Nomal
035 Hip Hop Ballad Nomal	034	Dance Beat	Difficult
	035	Hip Hop Ballad	Nomal

Song No.	Song Name	Diffi- culty
036	Hip Hop Shuffle 1	Nomal
037	Hip Hop Shuffle 2	Nomal
038	Techno Pop	Nomal
039	Disco 1	Nomal
040	Disco 2	Nomal
041	Disco 3	Nomal
042	4 Beat	Easy
043	Big Band	Nomal
044	Swing Jazz	Nomal
045	Swing	Easy
046	5/4 Jazz	Difficult
047	Dixieland	Nomal
048	Soul 1	Nomal
049	Soul 2	Nomal
050	Funk	Nomal
051	Soul Funk	Nomal
052	Rock'n Roll	Nomal
053	6/8 Blues	Nomal
054	Country	Nomal
055	Light Pop	Nomal
056	Samba	Nomal
057	Bossa Nova 1	Nomal
058	Bossa Nova 2	Nomal
059	Conga Bossa Nova	Easy
060	Montuno	Nomal
061	Mambo 1	Nomal
062	Mambo 2	Nomal
063	Chacha	Easy
064	Rhumba	Nomal
065	Salsa	Nomal
066	Beguine	Nomal
067	Reggae	Nomal
068	Waltz	Easy
069	Swing Waltz	Nomal
070	Jazz Waltz	Difficult
071	March 1	Nomal
072	March 2	Nomal

. . . . . . . . . . . . . . . .

Song No.	Song Name	Diffi- culty
073	6/8 March	Nomal
074	Arabic	Difficult
075	Indian	Difficult
076	African	Difficult
077	Folklore	Difficult
078	Japanese 1	Nomal
079	Japanese 2	Nomal
080	Chinese	Nomal
	Song	-
081	8 Beat Pop	Nomal
082	8 Beat Rock	Nomal
083	16 Beat Pop	Nomal
084	Hard Rock	Nomal
085	16 Beat Ballad	Nomal
086	6/8 Ballad	Nomal
087	Pop Rock	Nomal
088	Bossa Nova	Nomal
089	Pop Shuffle	Nomal
090	Rock'n Roll	Nomal
091	Club Mix	Nomal
092	Fusion Shuffle	Nomal
093	Blues Shuffle	Nomal
094	Funk	Difficult
095	Disco	Nomal
096	Jazz Funk	Difficult
097	Fast Jazz 1	Difficult
098	Fast Jazz 2	Difficult
099	Fusion Samba	Difficult
100	Latin Fusion	Difficult

**Demo:** These songs demonstrate the drum sounds and rhythms.

Pattern: These are special loop-repeating patterns for drum practice. A variety of basic patterns are included in this type.

**Song:** These include drum and fill-in patterns, and are ideal for general practice purposes.

101	Hi-Hat Pedal Power
105	Hi-Hat Pedal
105	Hi-Hat Pedal
108	Analog HH Closed 2
108	Analog HH Closed 2
101	

Pad 3

Small Pad 3

Pedal 1

Small Pad 4

Pad 4

# Drum Kit List .....

t No.		Voice #	Pedal 1	Voice #	
01	Stereo Kit 1	3	Bass Drum Power Closed		Hi-Hat Pedal Power
02	Stereo Kit 2	2	Bass Drum Power Open	101	Hi-Hat Pedal Power
03	Stereo Kit 3	1	Bass Drum AMB+	101	Hi-Hat Pedal Power
04	Stereo Kit 4	1	Bass Drum AMB+	101	Hi-Hat Pedal Power
05	Stereo Kit 5	3	Bass Drum Power Closed	101	Hi-Hat Pedal Power
06	Hard Rock Kit 1	9	BD Rock	105	Hi-Hat Pedal
07	Hard Rock Kit 2	9	BD Rock	105	Hi-Hat Pedal
08	Stereo Ballad Kit	1	Bass Drum AMB+	101	Hi-Hat Pedal Power
09	Ballad Kit 1	6	Bass Drum	105	Hi-Hat Pedal
10	Ballad Kit 2	7	Bass Drum 2	105	Hi-Hat Pedal
11	Analog Ballad Kit 1	12	BD Analog H	108	Analog HH Closed 2
12	Analog Ballad Kit 2	11	BD Analog L	108	Analog HH Closed 2
13	Stereo Shuffle Kit 1	2	Bass Drum Power Open	101	Hi-Hat Pedal Power
14	Stereo Shuffle Kit 2	3	Bass Drum Power Closed	101	Hi-Hat Pedal Power
15	Stereo Shuffle Kit 3	3	Bass Drum Power Closed	101	Hi-Hat Pedal Power
16	Stereo Slow Rock Kit	3	Bass Drum Power Closed	101	Hi-Hat Pedal Power
17	Electronic Kit 1	10	BD Gate	105	Hi-Hat Pedal
18	Electronic Kit 2	10	BD Gate	105	Hi-Hat Pedal
19	Dance Kit 1	14	AnBD Dance-2	-	Analog HH Closed 4
20	Dance Kit 2	15	AnBD Dance-3	111	Analog HH Closed 4
21	Analog Kit	12	BD Analog H		Analog HH Closed 2
22	DJ Kit	13	AnBD Dance-1		Analog HH Closed 4
23	Disco Kit 1	6	Bass Drum		Hi-Hat Pedal
24	Disco Kit 2	14	AnBD Dance-2		Analog HH Closed 4
25	Jazz Kit	16	BD Jazz	-	Hi-Hat Pedal
26	Brush Kit	5	Bass Drum Hard		Hi-Hat Pedal
27	5/4 Jazz Kit	4	Bass Drum Soft		Hi-Hat Pedal
28	Dixieland Kit	5	Bass Drum Hard		Hi-Hat Pedal
29	Soul Kit	2	Bass Drum Power Open		Hi-Hat Pedal Power
30	R & R Kit	6	Bass Drum		Hi-Hat Pedal
31	6/8 Blues Kit	1	Bass Drum AMB+		Hi-Hat Pedal Power
32	Country Kit	6	Bass Drum		Hi-Hat Pedal
33	Samba Kit	3	Bass Drum Power Closed		Hi-Hat Pedal Power
34	BossaNova Kit 1	5	Bass Drum Hard		Hi-Hat Pedal
35	BossaNova Kit 2	2	Bass Drum Power Open		Hi-Hat Pedal Power
36	Conga Kit	6	Bass Drum		Cowbell Top
37	Conga & Bongo Kit	7	Bass Drum 2		Cowbell Top
37	Salsa Kit	6	Bass Drum	-	Wood Block H
38	Beguine Kit	ь 5	Bass Drum Hard		Hi-Hat Pedal
	Reggae Kit	5 1	Bass Drum AMB+		Hi-Hat Pedal Power
40 41	Waltz Kit		Bass Drum AMB+ BD Jazz		Hi-Hat Pedal Power
42	March Kit	18	Gran Cassa		Hi-Hat Pedal
43	Arabic Kit		Katem Dom		Katem Sak 2
44	lindian Kit		Daholla Dom		Riq Snouj 2
45	African Kit	6	Bass Drum		Cabasa
46	Folklore Kit	6	Bass Drum	-	Jingle Bell
47	Japanese Kit		Ainote		Jingle Bell
48	China Kit		Bangzi		Bangu
49	SE Kit 1		Footsteps		Footsteps
50	SE Kit 2	238	Punch	246	Footsteps

.....

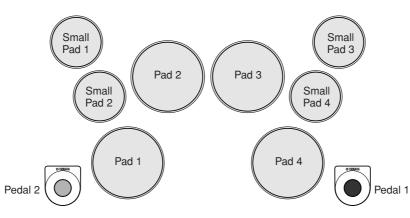
Pad 2

Small Pad 1

Pedal 2

Small Pad 2

Pad 1



Kit No.	Kit Name	Voice #	Pad 1	Voice #	Pad 2	Voice #	Pad 3	Voice #	Pad 4
01	Stereo Kit 1	21	Snare Power 1	52	Tom Power 6	54	Tom Power 4	56	Tom Power 2
02	Stereo Kit 2	24	Snare Power 2	53	Tom Power 5	55	Tom Power 3	57	Tom Power 1
03	Stereo Kit 3	25	Snare Rough 2	52	Tom Power 6	54	Tom Power 4	56	Tom Power 2
04	Stereo Kit 4	20	Snare Soft Power 1	54	Tom Power 4	56	Tom Power 2	128	Side Stick Power
04	Stereo Kit 5	22	Snare Rough 1	52	Tom Power 6	54	Tom Power 4	56	Tom Power 2
06	Hard Rock Kit 1	38	SD Rock Rim	70	Rock Tom 6	72	Rock Tom 4	74	Rock Tom 2
07	Hard Rock Kit 2	37	SD Rock L	65	Room Tom 5	67	Room Tom 3	69	Room Tom 1
08	Stereo Ballad Kit	21	Snare Power 1	53	Tom Power 5	55	Tom Power 3	57	Tom Power 1
09	Ballad Kit 1	27	Snare M	60	Mid Tom L	62	Floor Tom H	129	Side Stick
10	Ballad Kit 2	30	Snare H Soft 2	60	Mid Tom L	62	Floor Tom H	129	Side Stick
11	Analog Ballad Kit 1	41	Analog Snare 1	82	Analog Tom 6	84	Analog Tom 4	86	Analog Tom 2
12	Analog Ballad Kit 2	41	Analog Snare 1	82	Analog Tom 6	84	Analog Tom 4	86	Analog Tom 2
13	Stereo Shuffle Kit 1	22	Snare Rough 1	52	Tom Power 6	54	Tom Power 4	56	Tom Power 2
14	Stereo Shuffle Kit 2	25	Snare Rough 2	52	Tom Power 6	54	Tom Power 4	56	Tom Power 2
15	Stereo Shuffle Kit 3	25	Snare Rough 2	52	Tom Power 6	54	Tom Power 4	56	Tom Power 2
16	Stereo Slow Rock Kit	20	Snare Soft Power 1	52	Tom Power 6	54	Tom Power 4	56	Tom Power 2
17	Electronic Kit 1	40	SD Elec L	76	E Tom 6	78	E Tom 4	80	E Tom 2
18	Electronic Kit 2	39	Snare L	76	E Tom 6	78	E Tom 4	80	E Tom 2
19	Dance Kit 1	43	AnSD Q	82	Analog Tom 6	84	Analog Tom 4	86	Analog Tom 2
20	Dance Kit 2	42	AnSD Snappy	82	Analog Tom 6	84	Analog Tom 4	86	Analog Tom 2
20	Analog Kit	41	Analog Snare 1	131	Hand Clap	85	Analog Tom 3	87	Analog Tom 1
22	DJ Kit	45	Analog Snare OpenRim	234	Scratch Cut	235	Scratch	87	Analog Tom 1
23	Disco Kit 1	28	Snare H Hard	59	Mid Tom H	61	Low Tom	63	Floor Tom L
23	Disco Kit 2	42	AnSD Snappy	131	Hand Clap	84	Analog Tom 4	86	Analog Tom 2
24	Jazz Kit	46	SD Jazz L	88	Jazz Tom 6	90	Jazz Tom 4	92	Jazz Tom 2
25	Brush Kit	51	Brush Slap	94	Brush Tom 6	96	Brush Tom 4	98	Brush Tom 2
20	5/4 Jazz Kit	30	Snare H Soft 2	58	High Tom	60	Mid Tom L	62	Floor Tom H
28	Dixieland Kit	30	Snare H Soft 2	50	Brush Tap	51	Brush Slap	63	Floor Tom L
29	Soul Kit	25	Snare Rough 2	53	Tom Power 5	55	Tom Power 3	57	Tom Power 1
30	R & R Kit	26	Snare H Soft	58	High Tom	60	Mid Tom L	62	Floor Tom H
31	6/8 Blues Kit	20	Snare Soft Power 1	53	Tom Power 5	55	Tom Power 3	57	Tom Power 1
32	Country Kit	34	SD Room L	66	Room Tom 4	68	Room Tom 2	129	Side Stick
33	Samba Kit	22	Snare Rough 1	165	Agogo L	164	Agogo H	181	Surdo Open
34	BossaNova Kit 1	129	Side Stick	95	Brush Tom 5	97	Brush Tom 3	51	Brush Slap
35	BossaNova Kit 2	21	Snare Power 1	52	Tom Power 6	54	Tom Power 4	128	Side Stick Power
36	Conga Kit	144	Conga H Slap Mute	140	Conga H Open	148	Conga L Slide	145	Conga L Open
37	Conga & Bongo Kit	140	Conga H Open	145	Conga L Open	149	Bongo H Open 1F	156	Bongo L Open 3F
38	Salsa Kit	61	Low Tom	145	Bongo L Open 3F	159	Timbale H Open	160	Timbale L Open
39	Beguine Kit	26	Snare H Soft	61	Low Tom	63	Floor Tom L	129	Side Stick
40	Reggae Kit	22	Snare Rough 1	159	Timbale H Open	160	Timbale L Open	57	Tom Power 1
40	Waltz Kit	51	Brush Slap	171	Wood Block H	172	Wood Block L	98	Brush Tom 2
42	March Kit	48	Marching Sn M	135	Tambourine 2	134	Tambourine 1	49	Marching Sn H
42	Arabic Kit	185	Tablah Dom 1	183	Tablah Tak 2	188	Rig Tak 1	191	Rig Dom
44	lindian Kit	197	Baya Ghe	195	Baya Ge	199	Tabla Na	201	Tabla Di
45	African Kit	219	Djembe Slap	217	Djembe Lo	225	TalkingDrum LeftHand-Open	223	TalkingDrum BendUp
45	Folklore Kit	219	PotDrum Open	217	Cajon Mute	216	Cajon Slap	214	Cajon Lo
40	Japanese Kit	220	Oodaiko	231	Shimedaiko	230	Atarigane	214	Yaguradaiko
48	China Kit	204	Paigu Middle	203	Bangu	212	Xiaocha Mute	208	Luo big
40	SE Kit 1	204	Rooster	203	Horse Neigh	253	Cow	208	Lion
49 50	SE Kit 2		Laugh		Huuaah!		Uh!+Hit	234	Scream
50		230	Lauyii	244	I luuadii!	243		23/	Sciedili

Kit No.	Voice #	Small Pad 1	Voice #	Small Pad 2	Voice #	Small Pad 3	Voice #	Small Pad 4
01	113	Crash Cymbal Stereo 1	100	Hi-Hat Closed Power 1	116	Ride Cymbal Stereo 2	119	Splash Cymbal Stereo
02	113	Crash Cymbal Stereo 1	103	Hi-Hat Closed Power 2	116	Ride Cymbal Stereo 2	119	Splash Cymbal Stereo
03	113	Crash Cymbal Stereo 1	103	Hi-Hat Closed Power 2	116	Ride Cymbal Stereo 2	119	Splash Cymbal Stereo
04	113	Crash Cymbal Stereo 1	100	Hi-Hat Closed Power 1	116	Ride Cymbal Stereo 2	119	Splash Cymbal Stereo
05	113	Crash Cymbal Stereo 1	100	Hi-Hat Closed Power 1		Ride Cymbal Stereo 2	119	Splash Cymbal Stereo
06	120	Crash Cymbal 1	104	Hi-Hat Closed	122	Ride Cymbal 1	125	Chinese Cymbal
07	120	Crash Cymbal 1	104	Hi-Hat Closed	122	Ride Cymbal 1	125	Chinese Cymbal
08	113	Crash Cymbal Stereo 1	100	Hi-Hat Closed Power 1	116	Ride Cymbal Stereo 2	119	Splash Cymbal Stereo
09	120	Crash Cymbal 1	104	Hi-Hat Closed	122	Ride Cymbal 1	135	Tambourine 2
10	120	Crash Cymbal 1	104	Hi-Hat Closed	122	Ride Cymbal 1	135	Tambourine 2
11	127	Analog Cymbal	107	Analog HH Closed 1	123	Ride Cymbal 2	170	Claves
12	127	Analog Cymbal	107	Analog HH Closed 1	123	Ride Cymbal 2	170	Claves
13	113	Crash Cymbal Stereo 1	100	Hi-Hat Closed Power 1		Ride Cymbal Stereo 2	119	Splash Cymbal Stereo
14	113	Crash Cymbal Stereo 1	103	Hi-Hat Closed Power 2	116	Ride Cymbal Stereo 2	119	Splash Cymbal Stereo
15	113	Crash Cymbal Stereo 1	103	Hi-Hat Closed Power 2	116	Ride Cymbal Stereo 2	134	Tambourine 1
16	113	Crash Cymbal Stereo 1	100	Hi-Hat Closed Power 1	116	Ride Cymbal Stereo 2	119	Splash Cymbal Stereo
17	120	Crash Cymbal 1	104	Hi-Hat Closed	122	Ride Cymbal 1	125	Chinese Cymbal
18	120	Crash Cymbal 1	104	Hi-Hat Closed	122	Ride Cymbal 1	125	Chinese Cymbal
19	127	Analog Cymbal	110	Analog HH Closed 3	176	Triangle Open	175	Triangle Mute
20	127	Analog Cymbal	110	Analog HH Closed 3	131	Hand Clap	135	Tambourine 2
21	127	Analog Cymbal	107	Analog HH Closed 1	163	Cowbell Top	135	Tambourine 2
22	127	Analog Cymbal	110	Analog HH Closed 3	122	Ride Cymbal 1	121	Crash Cymbal 2
23	120	Crash Cymbal 1	104	Hi-Hat Closed	122	Ride Cymbal 1	126	Splash Cymbal
24	127	Analog Cymbal	110	Analog HH Closed 3	121	Crash Cymbal 2	135	Tambourine 2
25	120	Crash Cymbal 1	104	Hi-Hat Closed	122	Ride Cymbal 1	124	Ride Cymbal Cup
26	120	Crash Cymbal 1	104	Hi-Hat Closed	122	Ride Cymbal 1	124	Ride Cymbal Cup
27	120	Crash Cymbal 1	104	Hi-Hat Closed	122	Ride Cymbal 1	135	Tambourine 2
28	120	Crash Cymbal 1	104	Hi-Hat Closed	122	Ride Cymbal 1	125	Chinese Cymbal
29	113	Crash Cymbal Stereo 1	100	Hi-Hat Closed Power 1	116	Ride Cymbal Stereo 2	131	Hand Clap
30	120	Crash Cymbal 1	104	Hi-Hat Closed	122	Ride Cymbal 1	126	Splash Cymbal
31	113	Crash Cymbal Stereo 1	100	Hi-Hat Closed Power 1	116	Ride Cymbal Stereo 2	131	Hand Clap
32	120	Crash Cymbal 1	104	Hi-Hat Closed	122	Ride Cymbal 1	126	Splash Cymbal
33	113	Crash Cymbal Stereo 1	100	Hi-Hat Closed Power 1	116	Ride Cymbal Stereo 2	119	Splash Cymbal Stereo
34	120	Crash Cymbal 1	104	Hi-Hat Closed	122	Ride Cymbal 1	179	Bell Tree
35	113	Crash Cymbal Stereo 1	100	Hi-Hat Closed Power 1	116	Ride Cymbal Stereo 2	118	Chinese Cymbal Stereo
36	138	Conga H Tip	139	Conga H Heel	168	Guiro Short	169	Guiro Long
37	139	Conga H Heel	144	Conga H Slap Mute	121	Crash Cymbal 2	152	Bongo H Tip
38	170	Claves	149	Bongo H Open 1F	123	Ride Cymbal 2	163	Cowbell Top
39	120	Crash Cymbal 1	104	Hi-Hat Closed	122	Ride Cymbal 1	170	Claves
40	113	Crash Cymbal Stereo 1	100	Hi-Hat Closed Power 1	116	Ride Cymbal Stereo 2	125	Chinese Cymbal
41	120	Crash Cymbal 1	104	Hi-Hat Closed	122	Ride Cymbal 1	179	Wind Chime
42	120	Crash Cymbal 1	104	Hi-Hat Closed	122	Ride Cymbal 1	179	Wind Chime
43	184	Tablah Sak 1	182	Tablah Tak 4	189	Riq Tak 2	190	Riq Brass 2
44	196	Baya Ke	198	Baya Ka	202	Tabla Ne	200	Tabla Tin
45	120	Crash Cymbal 1	218	Djembe Mute	224	TalkingDrum Slap	222	TalkingDrum Open
46	164	Agogo H	221	PotDrum Close	165	Agogo L	163	Cowbell Top
47	232	Tsudumi	227	Oodaiko Rim	170	Claves	229	Yaguradaiko Rim
48	210	Zhongluo Open	206	Zhongcha Open	209	Luo High	211	Xiaocha Mute
49	250	Cat	249	Dog	247	Frog	251	Owl
50	241	Go!	242	Get up!	239	Car Crash	240	Yo!

# Voice List ...

# Maximum Polyphony

The instrument has 32-note maximum polyphony. This means that it can play a maximum of up to 32 notes at once, regardless of what functions are used. Auto accompaniment uses a number of the available notes, so when auto accompaniment is used the total number of available notes for playing on the pads is correspondingly reduced.

## NOTE

- The Voice List includes MIDI program change numbers for each voice. Use these program change numbers when playing the instrument via MIDI from an external device.
- Program Numbers 001 to 128 directly relate to MIDI Program Change Numbers 000 to 127. That is, Program Numbers and Program Change Numbers differ by a value of 1. Remember to take this into consideration.

Program Voice Norme	
MSB LSB (0–127) (0–127) Change# Voice Name (1–128)	
PIANO	
0 112 1 Grand Piano	
0 112 2 Bright Piano	
0 112 7 Harpsichord	
0 112 4 Honky-tonk Piano	
0 112 3 MIDI Grand Piano	
0 113 3 CP 80	
E.PIANO	
0 114 5 Cool! Galaxy Electric Pianc	)
0 113 6 Hyper Tines	
0 112 5 Funky Electric Piano	
0 112 6 DX Modern Electric Piano	
0 114 6 Venus Electric Piano	
0 112 8 Clavi	
ORGAN	
0 112 17 Jazz Organ 1	
0 113 17 Jazz Organ 2	
0 112 19 Rock Organ	
0 114 19 Purple Organ	
0 112 18 Click Organ	
0 116 17 Bright Organ	
0 127 19 Theater Organ	
0 121 20 16'+2' Organ	
0 120 20 16'+4' Organ	
0 113 20 Chapel Organ	
0 112 20 Church Organ	
0 112 21 Reed Organ	
ACCORDION	
0 112 22 Musette Accordion	
0 113 22 Traditional Accordion	
0 113 24 Bandoneon	
0 112 23 Harmonica	
GUITAR	
0 112 25 Classical Guitar	
0 112 26 Folk Guitar	
0 112 27 Jazz Guitar	
0 117 28 60's Clean Guitar	
0 113 26 12Strings Guitar	
0 112 28 Clean Guitar	
0 113 27 Octave Guitar	
0 112 29 Muted Guitar	
0 112 30 Overdriven Guitar	
0 112 31 Distortion Guitar	
BASS	
0 112 34 Finger Bass	
0 112 33 Acoustic Bass	
0 112 35 Pick Bass	
0 112 36 Fretless Bass	
0 112 37 Slap Bass	
0 112 39 Synth Bass	
0 113 39 Hi-Q Bass	
0 113 40 Dance Bass	
STRINGS	
0 112 49 String Ensemble	
0 112 50 Chamber Strings	

Bank	Select	MIDI	
MSB (0–127)	LSB (0–127)	Program Change# (1–128)	Voice Name
0	113	50	Slow Strings
0	112	45	Tremolo Strings
0	112	51	Synth Strings
0	112	46	Pizzicato Strings
0	112	41	Violin
0	112	43	Cello
0	112	44	Contrabass
0	112	47	Harp
0	112	106	Banjo
0	112	56	Orchestra Hit
			CHOIR
0	112	53	Choir
0	113	53	Vocal Ensemble
0	112	55	Air Choir
0	112	54	Vox Humana
0		•	AXOPHONE
0	112	67	Tenor Sax
0	112	66	Alto Sax
0	112	65	Soprano Sax
0	112	68	Baritone Sax
0	114	67	Breathy Tenor Sax
0	112	72	Clarinet
0	112	69	Oboe
0	112	70	English Horn
		70	
0	112		Bassoon TRUMPET
0	112	57	
0	112	58	Trumpet Trombone
0	112	58	Trombone Section
0	112	60	Muted Trumpet
0	112	60	French Horn
		59	
0	112	59	Tuba BRASS
0	112	62	Brass Section
0			
0	113	62	Big Band Brass
0	113	63	80's Brass
0	119	62	Mellow Horns
0	114	63	Techno Brass
0	112	63	Synth Brass
0	110	74	FLUTE
0	112	74	Flute
0	112	73	Piccolo
0	112	76	Pan Flute
0	112	75	Recorder
0	112	80	Ocarina
0	140	0.1	SYNTH
0	112	81	Square Lead
0	112	82	Sawtooth Lead
0	115	82	Analogon
0	119	82	Fargo
0	112	99	Star Dust
0	112	86	Voice Lead
0	112	101	Brightness
0	112	92	Xenon Pad
0	112	95	Equinox

	Dank	0.1	MIDI	
	-	Select	MIDI Program	
	MSB (0, 107)	LSB (0, 127)	Change#	Voice Name
	(0–127)	(0–127)	(1–128)	
	0	112	89	Fantasia
	0	113 113	90 101	Dark Moon Bell Pad
	0	115	-	RCUSSION
	0	112	12	Vibraphone
	0	112	13	Marimba
	0	112	14	Xylophone
	0	112	115	Steel Drums
	0	112 112	9 11	Celesta Music Box
	0	112	15	Tubular Bells
	0	112	48	Timpani
	-			RUM KITS
	127	0	1	Standard Kit 1
	127	0	2	Standard Kit 2
	127	0	9	Room Kit
	127 127	0	17 25	Rock Kit Electronic Kit
	127	0	25	Analog Kit
	127	0	113	Dance Kit
	127	0	33	Jazz Kit
	127	0	41	Brush Kit
	127	0	49	Symphony Kit
	127	0	88	Stereo Power Kit 1
	127	0	89	Stereo Power Kit 2
	126 126	0	1	SFX Kit 1 SFX Kit 2
	126	0	35	China Kit
	126	0	37	Arabic Kit
	126	0 40		Indian Kit
	126	0	44	Pop Latin Kit
	126	0	113	Sound Effect Kit
	126	0	114	World Kit
	0	0	1	XG PIANO Grand Piano
	0	1	1	Grand Plano KSP
	0	40	1	Piano Strings
	0	41	1	Dream
	0	0	2	Bright Piano
	0	1	2	Bright Piano KSP
	0	0	3	Electric Grand Piano
	0	32	3	Electric Grand Piano KSP Detuned CP80
	0	0	4	Honky-tonk Piano
	0	1	4	Honky-tonk Piano KSP
	0	0	5	Electric Piano 1
	0	1	5	Electric Piano 1 KSP
	0	32	5	Chorus Electric Piano 1
	0	0	6	Electric Piano 2
*	0	1 32	6 6	Electric Piano 2 KSP Chorus Electric Piano 2
	0	41	6	DX + Analog Electric Piano
	0	0	7	Harpsichord
	0	1	7	Harpsichord KSP
	0	35	7	Harpsichord 2
	0	0	8	Clavi
	0	1	8	Clavi KSP
	0	0	9	CHROMATIC Celesta
	0	0	10	Glockenspiel
	0	0	10	Music Box
	0	64	11	Orgel
	0	0	12	Vibraphone
	0	1	12	Vibraphone KSP
	0	0	13	Marimba
	0	1 64	13 13	Marimba KSP Sine Marimba
	0	97	13	Balimba
	0	98	13	Log Drums
	0	0	14	Xylophone

Bank	Select	MIDI			
MSB			Voice Name		
(0–127)	(0–127)	(1–128)			
0	0	15	Tubular Bells		
0	96 97	15 15	Church Bells Carillon		
0	0	16	Dulcimer		
0	35	16	Dulcimer 2		
0	96	16	Cimbalom		
0	97	16	Santur		
0	0	<b>)</b>	<b>(G ORGAN</b> Drawbar Organ		
0	32	17	Detuned Drawbar Organ		
0	33	17	60's Drawbar Organ 1		
0	34	17	60's Drawbar Organ 2		
0	35	17 17	70's Drawbar Organ 1		
0	37 40	17	60's Drawbar Organ 3 16+2'2/3		
0	64	17	Organ Bass		
0	65	17	70's Drawbar Organ 2		
0	66	17	Cheezy Organ		
0	67	17	Drawbar Organ 2		
0	0 24	18 18	Percussive Organ		
0	32	18	70's Percussive Organ Detuned Percussive Organ		
0	33	18	Light Organ		
0	37	18	Percussive Organ 2		
0	0	19	Rock Organ		
0	64	19	Rotary Organ		
0	65	19	Slow Rotary Fast Rotary		
0	66 0	19 20	Church Organ		
0	32	20	Church Organ 3		
0	35	20	Church Organ 2		
0	40	20	Notre Dame		
0	64	20	Organ Flute		
0	65 0	20 21	Tremolo Organ Flute Reed Organ		
0	40	21	Puff Organ		
0	0	22	Accordion		
0	0	23	Harmonica		
0	32	23	Harmonica 2		
0	0 64	24 24	Tango Accordion Tango Accordion 2		
	04		G GUITAR		
0	0	25	Nylon Guitar		
0	43	25	Velocity Guitar Harmonics		
0	96	25	Ukulele		
0	0 35	26	Steel Guitar		
0	40	26 26	12-string Guitar Nylon & Steel Guitar		
0	40	26	Steel Guitar with Body Sound		
0	96	26	Mandolin		
0	0	27	Jazz Guitar		
0	32	27	Jazz Amp		
0	0 32	28 28	Clean Guitar Chorus Guitar		
0	32	28	Muted Guitar		
0	40	29	Funk Guitar		
0	41	29	Muted Steel Guitar		
0	45	29	Jazz Man		
0	0	30	Overdriven Guitar Guitar Pinch		
0	43 0	30 31	Distortion Guitar		
0	40	31	Feedback Guitar		
0	41	31	Feedback Guitar 2		
0	0	32	Guitar Harmonics		
0	65	32	Guitar Feedback		
0	66	32	Guitar Harmonics 2 XG BASS		
0	0	33	Acoustic Bass		
0	40	33	Jazz Rhythm		
0	45	33	Velocity Crossfade Upright Bass		
			DD-65/VDD-60 Owner's Manual		

MSB (0-127) 0 0 0 0 0 0 0 0 0 0 0 0 0 0 0 0 0 0 0	LSB (0-127) 0 18 40 43 45 65 0 28 0 28 0 28 0 32 33 34 0 32 33 34 0 32 0 43 0 0 40 0 0	Program Change# (1–128) 34 34 34 34 34 35 35 35 36 36 36 36 36 36 37 37 37 38	Voice Name Finger Bass Finger Dark Bass & Distorted Electric Guitar Finger Slap Bass Finger Bass 2 Modulated Bass Pick Bass Pick Bass Muted Pick Bass Fretless Bass 2 Fretless Bass 2 Fretless Bass 3 Fretless Bass 4 Slap Bass 1
0 0 0 0 0 0 0 0 0 0 0 0 0 0 0 0 0 0 0	18           40           43           45           65           0           28           0           32           33           34           0           32           0           43           0           43           0           43           0           43           0           40	34 34 34 35 35 36 36 36 36 36 37 37 37 38	Finger Dark Bass & Distorted Electric Guitar Finger Slap Bass Finger Bass 2 Modulated Bass Pick Bass Muted Pick Bass Fretless Bass Fretless Bass 2 Fretless Bass 3 Fretless Bass 4 Slap Bass 1
0 0 0 0 0 0 0 0 0 0 0 0 0 0 0 0 0 0 0	40 43 45 65 0 28 0 32 33 34 0 32 0 32 0 43 0 43 0 40	34 34 34 35 35 36 36 36 36 36 37 37 37 38	Bass & Distorted Electric Guitar Finger Slap Bass Finger Bass 2 Modulated Bass Pick Bass Muted Pick Bass Fretless Bass Fretless Bass 2 Fretless Bass 3 Fretless Bass 4 Slap Bass 1
0 0 0 0 0 0 0 0 0 0 0 0 0 0 0 0 0 0 0	43 45 65 0 28 0 32 33 34 0 32 0 43 0 43 0 40	34 34 35 35 36 36 36 36 36 37 37 37 38	Finger Slap Bass Finger Bass 2 Modulated Bass Pick Bass Muted Pick Bass Fretless Bass Fretless Bass 2 Fretless Bass 3 Fretless Bass 4 Slap Bass 1
0 0 0 0 0 0 0 0 0 0 0 0 0 0 0 0 0 0 0	45 65 0 28 0 32 33 34 0 32 0 43 0 43 0 40	34 34 35 35 36 36 36 36 37 37 37 38	Finger Bass 2 Modulated Bass Pick Bass Muted Pick Bass Fretless Bass Fretless Bass 2 Fretless Bass 3 Fretless Bass 4 Slap Bass 1
0 0 0 0 0 0 0 0 0 0 0 0 0 0 0 0 0 0 0	65 0 28 0 32 33 34 0 32 0 43 0 43 0 40	34 35 36 36 36 36 36 37 37 37 38	Modulated Bass Pick Bass Muted Pick Bass Fretless Bass Fretless Bass 2 Fretless Bass 3 Fretless Bass 4 Slap Bass 1
0 0 0 0 0 0 0 0 0 0 0 0 0 0 0 0 0 0 0	0 28 0 32 33 34 0 32 0 43 0 43 0 40	35 35 36 36 36 36 37 37 37 38	Pick Bass Muted Pick Bass Fretless Bass Fretless Bass 2 Fretless Bass 3 Fretless Bass 4 Slap Bass 1
0 0 0 0 0 0 0 0 0 0 0 0 0 0 0 0 0 0 0	28 0 32 33 34 0 32 0 43 0 43 0 40	35 36 36 36 36 37 37 37 38	Muted Pick Bass Fretless Bass Fretless Bass 2 Fretless Bass 3 Fretless Bass 4 Slap Bass 1
0 0 0 0 0 0 0 0 0 0 0 0 0 0 0 0 0	0 32 33 34 0 32 0 43 0 40	36 36 36 36 37 37 37 38	Fretless Bass Fretless Bass 2 Fretless Bass 3 Fretless Bass 4 Slap Bass 1
0 0 0 0 0 0 0 0 0 0 0 0 0 0 0	32 33 34 0 32 0 43 0 40	36 36 37 37 37 38	Fretless Bass 2 Fretless Bass 3 Fretless Bass 4 Slap Bass 1
0 0 0 0 0 0 0 0 0 0 0 0 0 0 0	33 34 0 32 0 43 0 40	36 36 37 37 38	Fretless Bass 3 Fretless Bass 4 Slap Bass 1
0 0 0 0 0 0 0 0 0 0 0 0 0 0 0 0	34 0 32 0 43 0 40	36 37 37 38	Fretless Bass 4 Slap Bass 1
0 0 0 0 0 0 0 0 0 0 0 0 0	0 32 0 43 0 40	37 37 38	Slap Bass 1
0 0 0 0 0 0 0 0 0 0 0	32 0 43 0 40	37 38	
0 0 0 0 0 0 0 0 0 0	0 43 0 40	38	Punch Thumb Bass
0 0 0 0 0 0 0 0	43 0 40		Slap Bass 2
0 0 0 0 0 0	0 40	38	Velocity Switch Slap
0 0 0 0 0	40	39	Synth Bass 1
0 0 0 0	-	39	Techno Synth Bass
0		40	Synth Bass 2
0	6	40	Mellow Synth Bass
0	12	40	Sequenced Bass
	18	40	Click Synth Bass
U	19	40	Synth Bass 2 Dark
0	40	40	Modular Synth Bass
0	41	40	DX Bass
I		Х	G STRINGS
0	0	41	Violin
0	8	41	Slow Violin
0	0	42	Viola
0	0	43	Cello
0	0	44	Contrabass
0	0	45	Tremolo Strings
0	8	45	Slow Tremolo Strings
0	40	45	Suspense Strings
0	0	46	Pizzicato Strings
0	0	47	Orchestral Harp
0	40	47	Yang Chin
0	0	48	Timpani
0	0		
0	0	49	Strings 1
0	3	49 49	Stereo Strings
0	8	-	Slow Strings
0	35 40	49 49	60's Strings Orchestra
0	40	49 49	Orchestra Orchestra 2
0	41	49 49	Tremolo Orchestra
0	42	49 49	Velocity Strings
0	45	49 50	Strings 2
0	3	50	Strings 2 Stereo Slow Strings
0	8	50	Legato Strings
0	40	50	Warm Strings
0	40	50	Kingdom
0	0	51	Synth Strings 1
	0	52	Synth Strings 2
0	0	53	Choir Aahs
0		53	Stereo Choir
0	3	53	Mellow Choir
0	3		
0 0 0	32		
0 0 0 0	32 40	53	Choir Strings
0 0 0 0 0	32 40 0	53 54	Choir Strings Voice Oohs
0 0 0 0 0 0	32 40 0 0	53 54 55	Choir Strings Voice Oohs Synth Voice
0 0 0 0 0 0 0 0	32 40 0 0 40	53 54 55 55	Choir Strings Voice Oohs Synth Voice Synth Voice 2
0 0 0 0 0 0 0 0 0	32 40 0 40 40 41	53 54 55 55 55	Choir Strings Voice Oohs Synth Voice Synth Voice 2 Choral
0 0 0 0 0 0 0 0 0 0	32 40 0 40 41 64	53 54 55 55 55 55 55	Choir Strings Voice Oohs Synth Voice Synth Voice 2 Choral Analog Voice
0 0 0 0 0 0 0 0 0 0 0 0 0 0	32 40 0 40 41 64 0	53 54 55 55 55 55 55 55 56	Choir Strings Voice Oohs Synth Voice Synth Voice 2 Choral Analog Voice Orchestra Hit
0 0 0 0 0 0 0 0 0 0 0 0 0 0 0	32 40 0 40 41 64 0 35	53 54 55 55 55 55 55 56 56	Choir Strings Voice Oohs Synth Voice Synth Voice 2 Choral Analog Voice Orchestra Hit Orchestra Hit 2
0 0 0 0 0 0 0 0 0 0 0 0 0 0	32 40 0 40 41 64 0	53 54 55 55 55 55 56 56 56 56	Choir Strings Voice Oohs Synth Voice Synth Voice 2 Choral Analog Voice Orchestra Hit Orchestra Hit 2 Impact
0 0 0 0 0 0 0 0 0 0 0 0 0	32 40 0 40 41 64 0 35 64	53 54 55 55 55 55 56 56 56 56	Choir Strings Voice Oohs Synth Voice Synth Voice 2 Choral Analog Voice Orchestra Hit Orchestra Hit 2 Impact <b>KG BRASS</b>
0 0 0 0 0 0 0 0 0 0 0 0 0 0 0	32 40 0 40 41 64 0 35	53 54 55 55 55 55 56 56 56 56	Choir Strings Voice Oohs Synth Voice Synth Voice 2 Choral Analog Voice Orchestra Hit Orchestra Hit 2 Impact

Bank	Select	MIDI	
MSB (0–127)	LSB (0–127)	Program Change# (1–128)	Voice Name
0	18	58	Trombone 2
0	0	59	Tuba
0	0	60 61	Muted Trumpet French Horn
0	6	61	French Horn Solo
0	32	61	French Horn 2
0	37	61	Horn Orchestra
0	0	62	Brass Section
0	35	62	Trumpet & Trombone Section
0	0	63	Synth Brass 1
0	20	63	Resonant Synth Brass
0	0	64	Synth Brass 2
0	18 41	64 64	Soft Brass Choir Brass
0	41	04	XG REED
0	0	65	Soprano Sax
0	0	66	Alto Sax
0	40	66	Sax Section
0	0	67	Tenor Sax
0	40	67	Breathy Tenor Sax
0	0	68	Baritone Sax
0	0	69	Oboe
0	0	70	English Horn
0	0	71 72	Bassoon Clarinet
0	0	12	XG PIPE
0	0	73	Piccolo
0	0	74	Flute
0	0	75	Recorder
0	0	76	Pan Flute
0	0	77	Blown Bottle
0	0	78	Shakuhachi
0	0	79	Whistle
0	0	80	Ocarina
			SYNTH LEAD
0	0	81	Square Lead
0	6	81	Square Lead 2
0	8 18	81 81	LM Square Hollow
0	19	81	Shroud
0	64	81	Mellow
0	65	81	Solo Sine
0	66	81	Sine Lead
0	0	82	Sawtooth Lead
0	6	82	Sawtooth Lead 2
0	8	82	Thick Sawtooth
0	18	82	Dynamic Sawtooth
0	19	82	Digital Sawtooth
0	20 96	82 82	Big Lead
0	96	82 83	Sequenced Analog Calliope Lead
0	65	83	Pure Lead
0	0	84	Chiff Lead
0	0	85	Charang Lead
0	64	85	Distorted Lead
0	0	86	Voice Lead
0	0	87	Fifths Lead
0	35	87	Big Five
0	0	88	Bass & Lead
0	16	88	Big & Low
0	64 65	88	Fat & Perky
0	60	88	Soft Whirl SYNTH PAD
0	0	89	New Age Pad
0	64	89	Fantasy
0	0	90	Warm Pad
0	0	91	Poly Synth Pad
0	0	92	Choir Pad
0	66	92	Itopia
0	0	93	Bowed Pad

DD-65/YDD-60 Owner's Manual

MSB (0-127)         LSB (0-127)         Program (hange# (0-127)         Voice Name           0         0         94         Metallic Pad           0         0         95         Halo Pad           0         0         95         Halo Pad           0         0         96         Sweep Pad           XG SYNTH EFFECTS           0         0         97         Rain           0         66         97         Carib           0         0         98         Sound Track           0         0         99         Crystal           0         14         99         Popcorn           0         18         99         Tiny Bells           0         35         99         Round Glockenspiel           0         40         99         Chorus Bells           0         41         99         Chorus Bells           0         72         99         Gamelimba           0         72         99         Gamelimba           0         100         Hollow Release           0         1010         Hollow Release           0         102         Goblins Synth </th <th></th> <th></th> <th></th> <th></th>						
MSB         LSB         Change# (I-127)         Voice Name           0         0         94         Metallic Pad           0         0         95         Halo Pad           0         0         95         Sweep Pad           XG SYNTH EFFECTS           0         0         97         Rain           0         65         97         Carib           0         0         98         Sound Track           0         27         98         Prologue           0         12         99         Synth Drum Comp           0         14         99         Popcorn           0         18         99         Round Glockenspiel           0         41         99         Chorus Bells           0         41         99         Chorus Bells           0         70         99         Air Bells           0         71         99         Bel Harp           0         72         99         Gamelimba           0         100         Atmosphere           0         18         100         Molo Markmosphere           0         1010         Brightness </th <th></th> <th></th> <th>MIDI</th> <th colspan="3"></th>			MIDI			
(P-121)         (P-121)         (P-121)           0         0         95         Halo Pad           0         0         96         Sweep Pad           XG SYNTH EFFECTS         XG SYNTH EFFECTS           0         66         97         Carib           0         66         97         Carib           0         0         98         Sound Track           0         12         99         Synth Drum Comp           0         14         99         Popcorn           0         14         99         Popcarn           0         14         99         Clear Bells           0         14         99         Clear Bells           0         40         99         Clear Bells           0         42         99         Chorus Bells           0         71         99         Bell Harp           0         71         99         Bell Harp           0         72         99         Garnelimba           0         0         100         Atrosphere           0         18         100         Warm Atmosphere           0         19         100 <th>-</th> <th></th> <th>Change#</th> <th>Voice Name</th>	-		Change#	Voice Name		
0         0         95         Halo Pad           XG SVTME EFFECTS           0         0.5         97         Rain           0         65         97         Atrican Wind           0         66         97         Carib           0         0.9         97         Rain           0         0.6         97         Carib           0         0.9         98         Sound Track           0         12         99         Synth Drum Comp           0         14         99         Popcorn           0         14         99         Chorus Bells           0         35         99         Round Glockenspiel Chimes           0         40         99         Clear Bells           0         42         99         Chorus Bells           0         70         99         Air Bells           0         71         99         Bell Harp           0         72         99         Gamelimba           0         100         Atmosphere           0         18         100         Warm Atmosphere           0         65         100         Ha	· · ·		(1–128)			
0         96         Sweep Pad           XG SVNTH EFFECTS           0         0         97         Rain           0         65         97         African Wind           0         66         97         Carib           0         0         98         Sound Track           0         0         99         Crystal           0         12         99         Synth Drum Comp           0         14         99         Popcorn           0         18         99         Tiny Bells           0         35         99         Round Glockenspiel           0         41         99         Clear Bells           0         41         99         Clear Bells           0         42         99         Chorus Bells           0         70         99         Gamelimba           0         71         99         Gamelimba           0         72         99         Gamelimba           0         100         Atmosphere           0         18         100         Nylon Harp           0         66         100         Atmosphere Pad		-				
XG SYNTH ÉFFECTS           0         0         97         Rain           0         66         97         Carib           0         0         98         Pologue           0         12         99         Synth Drum Comp           0         12         99         Synth Drum Comp           0         12         99         Synth Drum Comp           0         14         99         Popcorn           0         14         99         Popcorn           0         14         99         Clear Bells           0         40         99         Glockenspiel Chimes           0         41         99         Clear Bells           0         42         99         Chorus Bells           0         72         99         Gamelimba           0         72         99         Gamelimba           0         100         Atmosphere         0           0         100         Hollow Release         0           0         100         Hollow Release         0           0         101         Brightness         0           0         102         Goblins Sy	-	-				
0         0         97         Rain           0         65         97         African Wind           0         0         98         Sound Track           0         27         98         Prologue           0         12         99         Synth Drum Comp           0         12         99         Synth Drum Comp           0         14         99         Popcorn           0         14         99         Round Glockenspiel           0         14         99         Clear Bells           0         40         99         Clear Bells           0         41         99         Clear Bells           0         42         99         Chorus Bells           0         42         99         Chorus Bells           0         70         99         Air Bells           0         71         99         Gamelimba           0         72         99         Gamelimba           0         100         Atmosphere           0         100         Holow Release           0         100         Atmosphere Pad           0         66         100		0				
0         66         97         Carib           0         0         98         Sound Track           0         27         98         Prologue           0         12         99         Synth Drum Comp           0         14         99         Popcorn           0         14         99         Popcorn           0         18         99         Tiny Bells           0         40         99         Glockenspiel           0         42         99         Chorus Bells           0         42         99         Chorus Bells           0         42         99         Chorus Bells           0         70         99         Air Bells           0         71         99         Bell Harp           0         72         99         Gamelimba           0         10         Atmosphere           0         18         100         Warm Atmosphere           0         10         Hollow Release           0         40         100         Nylon Electric Piano           0         65         102         Creeper           0         66	0	0		Rain		
0         0         98         Sound Track           0         27         98         Prologue           0         12         99         Synth Drum Comp           0         14         99         Popcorn           0         18         99         Tiny Bells           0         35         99         Round Glockenspiel           0         40         99         Clear Bells           0         41         99         Clear Bells           0         41         99         Clear Bells           0         41         99         Clear Bells           0         70         99         Air Bells           0         71         99         Bell Harp           0         72         99         Gamelimba           0         0         100         Atmosphere           0         18         100         Warm Atmosphere           0         18         100         Nylon Electric Piano           0         66         100         Atmosphere Pad           0         0         101         Brightness           0         0         102         Goblins	-		-			
0         27         98         Prologue           0         0         99         Crystal           0         12         99         Synth Drum Comp           0         18         99         Tiny Bells           0         35         99         Round Glockenspiel           0         41         99         Clear Bells           0         42         99         Chorus Bells           0         42         99         Chorus Bells           0         42         99         Chorus Bells           0         70         99         Air Bells           0         72         99         Gamelimba           0         71         99         Gamelimba           0         18         100         Warm Atmosphere           0         18         100         Nylon Electric Piano           0         64         100         Nylon Harp           0         65         100         Atmosphere Pad           0         0         101         Brightness           0         0         102         Goblins           0         64         102         Creeper	-		-			
0         0         99         Crystal           0         12         99         Synth Drum Comp           0         14         99         Popcorn           0         18         99         Tiny Bells           0         35         99         Round Glockenspiel           0         40         99         Glockenspiel Chimes           0         41         99         Clear Bells           0         42         99         Chorus Bells           0         65         99         Soft Crystal           0         71         99         Bell Harp           0         72         99         Gamelimba           0         71         99         Bell Harp           0         72         99         Gamelimba           0         100         Atmosphere           0         18         100         Warm Atmosphere           0         18         100         Nylon Electric Piano           0         66         100         Atmosphere Pad           0         61         102         Robins           0         65         102         Creeper	-					
0         12         99         Synth Drum Comp           0         14         99         Popcorn           0         18         99         Round Glockenspiel           0         40         99         Glockenspiel Chimes           0         40         99         Clear Bells           0         41         99         Clear Bells           0         41         99         Clear Bells           0         41         99         Clear Bells           0         65         99         Soft Crystal           0         70         99         Gamelimba           0         71         99         Bell Harp           0         72         99         Gamelimba           0         18         100         Warm Atmosphere           0         18         100         Marm Atmosphere           0         19         100         Hollow Release           0         40         100         Nylon Harp           0         65         100         Atmosphere Pad           0         0         102         Goblins           0         0         102         Gisten	-					
0         14         99         Popcorn           0         18         99         Tiny Bells           0         35         99         Round Glockenspiel           0         40         99         Glockenspiel Chimes           0         41         99         Clear Bells           0         42         99         Chorus Bells           0         42         99         Chorus Bells           0         70         99         Air Bells           0         70         99         Bell Harp           0         72         99         Gamelimba           0         71         99         Gamelimba           0         18         100         Warm Atmosphere           0         18         100         Nylon Electric Piano           0         64         100         Nylon Harp           0         65         100         Atmosphere Pad           0         0         101         Brightness           0         0         102         Goblins           0         0         102         Ritual           0         66         102         Reit						
0         35         99         Round Glockenspiel           0         40         99         Glockenspiel Chimes           0         41         99         Clear Bells           0         42         99         Chorus Bells           0         65         99         Soft Crystal           0         70         99         Air Bells           0         71         99         Gamelimba           0         72         99         Gamelimba           0         0         100         Atmosphere           0         18         100         Warm Atmosphere           0         18         100         Hollow Release           0         40         100         Nylon Harp           0         65         100         Atmosphere Pad           0         0         101         Brightness           0         0         102         Goblins           0         0         102         Goblins           0         66         102         To Heaven           0         67         102         Ritual           0         68         102         Bell Choir	0	14	99	Popcorn		
0         40         99         Glockenspiel Chimes           0         41         99         Chorus Bells           0         42         99         Chorus Bells           0         70         99         Air Bells           0         71         99         Bell Harp           0         72         99         Gamelimba           0         71         99         Gamelimba           0         72         99         Gamelimba           0         72         99         Gamelimba           0         72         99         Gamelimba           0         72         99         Gamelimba           0         100         Atmosphere         Atmosphere           0         18         100         Warm Atmosphere           0         101         Harp Vox         Atmosphere Pad           0         65         100         Atmosphere Pad           0         0         1012         Goblins           0         64         102         Goblins Synth           0         65         102         Creeper           0         67         102         Bile	-			Tiny Bells		
0         41         99         Clear Bells           0         42         99         Soft Crystal           0         70         99         Air Bells           0         71         99         Bell Harp           0         72         99         Gamelimba           0         0         100         Atmosphere           0         18         100         Warm Atmosphere           0         19         100         Hollow Release           0         40         100         Nylon Electric Piano           0         64         100         Harp Vox           0         66         100         Atmosphere Pad           0         0         101         Brightness           0         0         102         Goblins           0         0         102         Goblins Synth           0         66         102         To Heaven           0         67         102         Ritual           0         68         102         To Heaven           0         70         102         Bilsten           0         0         103         Echoes						
0         42         99         Chorus Bells           0         65         99         Soft Crystal           0         70         99         Air Bells           0         71         99         Gamelimba           0         72         99         Gamelimba           0         0         100         Atmosphere           0         18         100         Warm Atmosphere           0         19         100         Hollow Release           0         40         100         Nylon Electric Piano           0         65         100         Harp Vox           0         66         100         Atmosphere Pad           0         0         101         Brightness           0         0         102         Goblins Synth           0         65         102         Relual           0         66         102         Rell Choir           0         66         102         Rell Choir           0         67         102         Ritual           0         67         102         Ritual           0         67         102         Ritual		-				
0         65         99         Soft Crystal           0         70         99         Air Bells           0         71         99         Bell Harp           0         72         99         Gamelimba           0         0         100         Atmosphere           0         18         100         Warm Atmosphere           0         18         100         Nylon Electric Piano           0         40         100         Nylon Harp           0         65         100         Harp Vox           0         66         100         Atmosphere Pad           0         0         101         Brightness           0         0         102         Goblins           0         64         102         Goblins           0         65         102         Creeper           0         67         102         Ritual           0         68         102         To Heaven           0         71         102         Glisten           0         71         102         Bell Choir           0         0         104         Sci-Fi <td col<="" td=""><td></td><td></td><td></td><td></td></td>	<td></td> <td></td> <td></td> <td></td>					
0         70         99         Air Bells           0         71         99         Gamelimba           0         72         99         Gamelimba           0         100         Atmosphere         100           0         18         100         Warm Atmosphere           0         19         100         Hollow Release           0         40         100         Nylon Electric Piano           0         65         100         Harp Vox           0         65         100         Atmosphere Pad           0         0         101         Brightness           0         0         102         Goblins Synth           0         65         102         Creeper           0         67         102         Ritual           0         68         102         To Heaven           0         71         102         Glisten           0         71         102         Bell Choir           0         0         103         Echoes           0         0         105         Sitar           0         35         105         Sitar 2 <t< td=""><td>-</td><td></td><td></td><td></td></t<>	-					
0         72         99         Gamelimba           0         0         100         Atmosphere           0         18         100         Warm Atmosphere           0         19         100         Hollow Release           0         40         100         Nylon Electric Piano           0         64         100         Harp Vox           0         66         100         Atmosphere Pad           0         0         101         Brightness           0         0         102         Goblins           0         0         102         Goblins Synth           0         66         102         Creeper           0         67         102         Ritual           0         68         102         To Heaven           0         70         102         Bill Choir           0         71         102         Glisten           0         71         102         Bell Choir           0         103         Echoes         0           0         104         Sci-Fi            0         0         105         Sitar           0 </td <td>0</td> <td>70</td> <td></td> <td>Air Bells</td>	0	70		Air Bells		
0         0         100         Atmosphere           0         18         100         Warm Atmosphere           0         19         100         Hollow Release           0         40         100         Nylon Electric Piano           0         64         100         Nylon Harp           0         65         100         Harp Vox           0         66         100         Atmosphere Pad           0         0         101         Brightness           0         0         102         Goblins Synth           0         665         102         Creeper           0         67         102         Ritual           0         67         102         Ritual           0         68         102         To Heaven           0         70         102         Bilstern           0         96         102         Bell Choir           0         0         103         Echoes           0         0         105         Sitar           0         0         105         Sitar 2           0         0         106         Banjo           0 </td <td></td> <td></td> <td></td> <td></td>						
0         18         100         Warm Atmosphere           0         19         100         Hollow Release           0         40         100         Nylon Electric Piano           0         64         100         Nylon Harp           0         65         100         Harp Vox           0         66         100         Atmosphere Pad           0         0         101         Brightness           0         0         102         Goblins           0         64         102         Goblins Synth           0         65         102         Creeper           0         67         102         Ritual           0         67         102         Right           0         71         102         Glisten           0         71         102         Bell Choir           0         0         103         Echoes           0         0         104         Sci-Fi           VK         WORLD         O         35         105           0         32         105         Detuned Sitar           0         35         105         Sitar 2						
0         19         100         Hollow Release           0         40         100         Nylon Electric Piano           0         64         100         Nylon Harp           0         65         100         Harp Vox           0         66         100         Atmosphere Pad           0         0         101         Brightness           0         0         102         Goblins Synth           0         65         102         Creeper           0         67         102         Ritual           0         67         102         Ritual           0         67         102         Ritual           0         67         102         Night           0         70         102         Night           0         71         102         Glisten           0         96         102         Bell Choir           0         0         103         Echoes           0         0         104         Sci-Fi           XG WORLD         O         35         105         Sitar 2           0         97         105         Tamboura	-	-				
0         40         100         Nylon Electric Piano           0         64         100         Nylon Harp           0         65         100         Harp Vox           0         66         100         Atmosphere Pad           0         0         101         Brightness           0         0         102         Goblins           0         64         102         Goblins Synth           0         65         102         Creeper           0         67         102         Ritual           0         68         102         To Heaven           0         70         102         Bell Choir           0         71         102         Glisten           0         71         102         Bell Choir           0         0         103         Echoes           0         0         105         Sitar           0         0         105         Sitar           0         32         105         Detuned Sitar           0         32         105         Tamboura           0         97         106         Ropichant           0	-					
0         64         100         Nylon Harp           0         65         100         Harp Vox           0         66         100         Atmosphere Pad           0         0         101         Brightness           0         0         102         Goblins           0         64         102         Goblins Synth           0         65         102         Creeper           0         67         102         Ritual           0         68         102         To Heaven           0         70         102         Bill Choir           0         71         102         Glisten           0         71         102         Bill Choir           0         96         102         Bell Choir           0         0         103         Echoes           0         0         104         Sci-Fi           V         VORLD         Vortice         Vortice           0         35         105         Sitar           0         35         105         Sitar 2           0         97         106         Gopichant           0         <		-				
0         66         100         Atmosphere Pad           0         0         101         Brightness           0         0         102         Goblins           0         64         102         Goblins Synth           0         65         102         Creeper           0         67         102         Ritual           0         68         102         To Heaven           0         71         102         Glisten           0         71         102         Glisten           0         71         102         Bell Choir           0         0         103         Echoes           0         0         105         Sitar           0         0         105         Sitar           0         32         105         Detuned Sitar           0         32         105         Tamboura           0         97         105         Tamboura           0         96         106         Rabab           0         97         106         Gopichant           0         98         106         Oud           0         97	0	64	100	Nylon Harp		
0         0         101         Brightness           0         0         102         Goblins           0         64         102         Goblins Synth           0         65         102         Creeper           0         67         102         Ritual           0         68         102         To Heaven           0         70         102         Bell Choir           0         70         102         Bell Choir           0         0         103         Echoes           0         0         104         Sci-Fi           XG WORLD           0         0         105         Sitar           0         32         105         Detuned Sitar           0         35         105         Sitar 2           0         97         105         Tamboura           0         96         106         Babab           0         97         106         Gopichant           0         98         106         Oud           0         97         108         Kanoon           0         97         108         Kanoon	-					
0         0         102         Goblins           0         64         102         Goblins Synth           0         65         102         Creeper           0         67         102         Ritual           0         68         102         To Heaven           0         70         102         Night           0         71         102         Glisten           0         96         102         Bell Choir           0         96         102         Bell Choir           0         0         103         Echoes           0         0         105         Sitar           0         32         105         Detuned Sitar           0         35         105         Sitar 2           0         97         105         Tamboura           0         0         106         Banjo           0         96         106         Babab           0         97         106         Gopichant           0         98         106         Oud           0         97         108         Kanoon           0         109         Ka						
0         64         102         Goblins Synth           0         65         102         Creeper           0         67         102         Ritual           0         68         102         To Heaven           0         70         102         Night           0         71         102         Glisten           0         96         102         Bell Choir           0         0         103         Echoes           0         0         104         Sci-Fi           V         WORLD         O         0           0         0         105         Sitar           0         32         105         Detuned Sitar           0         35         105         Sitar 2           0         97         105         Tamboura           0         0         106         Banjo           0         98         106         Oud           0         97         106         Gopichant           0         98         106         Oud           0         97         108         Kanoon           0         97         108		-	-			
0         65         102         Creeper           0         67         102         Ritual           0         68         102         To Heaven           0         70         102         Night           0         71         102         Glisten           0         96         102         Bell Choir           0         96         102         Bell Choir           0         0         103         Echoes           0         0         104         Sci-Fi           XG WORLD           0         0         105         Ditar           0         32         105         Detuned Sitar           0         32         105         Detuned Sitar           0         32         105         Tamboura           0         97         105         Tamboura           0         97         106         Banjo           0         96         106         Rabab           0         97         106         Gopichant           0         98         106         Oud           0         107         Shamisen           0 </td <td></td> <td></td> <td></td> <td></td>						
0         67         102         Ritual           0         68         102         To Heaven           0         70         102         Night           0         71         102         Glisten           0         96         102         Bell Choir           0         0         103         Echoes           0         0         104         Sci-Fi           XG WORLD           0         0         105           0         32         105         Detuned Sitar           0         35         105         Sitar 2           0         97         105         Tamboura           0         0         106         Banjo           0         96         106         Rabab           0         97         106         Gopichant           0         98         106         Oud           0         0         107         Shamisen           0         0         108         Katoo           0         97         108         Kanoon           0         97         108         Kanoon           0         110<	-	-		Creeper		
0         70         102         Night           0         71         102         Glisten           0         96         102         Bell Choir           0         0         103         Echoes           0         0         104         Sci-Fi           XG WORLD           0         0         105         Sitar           0         32         105         Detuned Sitar           0         35         105         Sitar 2           0         97         105         Tamboura           0         0         106         Banjo           0         28         106         Muted Banjo           0         96         106         Rabab           0         97         106         Gopichant           0         98         106         Oud           0         97         108         Kanoon           0         97         108         Kanoon           0         97         108         Kanoon           0         97         108         Kanoon           0         0         111         Fiddle <t< td=""><td>0</td><td>67</td><td></td><td></td></t<>	0	67				
0         71         102         Glisten           0         96         102         Bell Choir           0         0         103         Echoes           0         0         104         Sci-Fi           XG WORLD           0         0         105         Sitar           0         32         105         Detuned Sitar           0         35         105         Sitar 2           0         97         105         Tamboura           0         0         106         Banjo           0         97         106         Gopichant           0         98         106         Oud           0         97         106         Gopichant           0         98         106         Oud           0         97         108         Kanoon           0         96         108         Taisho-kin           0         97         108         Kanoon           0         97         108         Kanoon           0         0         110         Bagpipe           0         0         111         Fiddle           <	-					
0         96         102         Bell Choir           0         0         103         Echoes           0         0         104         Sci-Fi           XG WORLD           0         0         105         Sitar           0         32         105         Detuned Sitar           0         35         105         Sitar 2           0         97         105         Tamboura           0         0         106         Banjo           0         28         106         Muted Banjo           0         96         106         Rabab           0         97         106         Gopichant           0         98         106         Oud           0         97         108         Kanoon           0         96         108         Taisho-kin           0         97         108         Kanoon           0         0         110         Bagpipe           0         0         111         Fiddle           0         0         113         Tinkle Bell           0         96         113         Bonang						
0         0         103         Echoes           0         0         104         Sci-Fi           XG WORLD           0         0         105         Sitar           0         32         105         Detuned Sitar           0         35         105         Sitar 2           0         97         105         Tamboura           0         0         106         Banjo           0         28         106         Muted Banjo           0         96         106         Rabab           0         96         106         Gopichant           0         97         106         Gopichant           0         98         106         Oud           0         98         106         Oud           0         98         106         Oud           0         97         108         Kanoon           0         97         108         Kanoon           0         97         108         Kanoon           0         0         111         Fiddle           0         0         111         Bappipe           0 <td>-</td> <td></td> <td></td> <td></td>	-					
0         0         104         Sci-Fi           XG WORLD           0         0         105         Sitar           0         32         105         Detuned Sitar           0         35         105         Sitar 2           0         97         105         Tamboura           0         0         106         Banjo           0         28         106         Muted Banjo           0         96         106         Rabab           0         97         106         Gopichant           0         98         106         Oud           0         97         108         Kanoon           0         96         108         Taisho-kin           0         97         108         Kanoon           0         97         108         Kanoon           0         97         108         Kanoon           0         0         110         Bagpipe           0         0         111         Fiddle           0         0         112         Shanai           XG PERCUSSIVE           0         0         113	-					
0         0         105         Sitar           0         32         105         Detuned Sitar           0         35         105         Sitar 2           0         97         105         Tamboura           0         0         106         Banjo           0         0         106         Banjo           0         28         106         Muted Banjo           0         96         106         Rabab           0         97         106         Gopichant           0         97         106         Gopichant           0         97         106         Gopichant           0         98         106         Oud           0         0         107         Shamisen           0         0         108         Koto           0         96         108         Taisho-kin           0         97         108         Kanoon           0         97         108         Kanoon           0         0         110         Bagpipe           0         0         111         Fiddle           0         0         113						
0         32         105         Detuned Sitar           0         35         105         Sitar 2           0         97         105         Tamboura           0         0         106         Banjo           0         28         106         Muted Banjo           0         96         106         Rabab           0         96         106         Gopichant           0         97         106         Gopichant           0         98         106         Oud           0         97         108         Koto           0         96         108         Taisho-kin           0         96         108         Kainoon           0         97         108         Kanoon           0         97         108         Kanoon           0         97         108         Kanoon           0         0         110         Bagpipe           0         0         111         Fiddle           0         0         112         Shanai           XG PERCUSSIVE           0         0         113         Bonang			>	(G WORLD		
0         35         105         Sitar 2           0         97         105         Tamboura           0         0         106         Banjo           0         28         106         Muted Banjo           0         96         106         Rabab           0         96         106         Gopichant           0         97         106         Gopichant           0         97         106         Oud           0         97         106         Gopichant           0         97         108         Koto           0         96         108         Taisho-kin           0         96         108         Taisho-kin           0         97         108         Kanoon           0         97         108         Kanoon           0         0         110         Bagpipe           0         0         111         Fiddle           0         0         112         Shanai           XG PERCUSSIVE           0         0         113         Bonang           0         96         113         Bonang						
0         97         105         Tamboura           0         0         106         Banjo           0         28         106         Muted Banjo           0         96         106         Rabab           0         97         106         Gopichant           0         97         106         Gopichant           0         97         106         Oud           0         97         108         Koto           0         96         108         Taisho-kin           0         96         108         Kanoon           0         97         108         Kanoon           0         97         108         Kanoon           0         0         110         Bagpipe           0         0         111         Fiddle           0         0         112         Shanai           XG PERCUSSIVE           0         0         113         Bonang           0         96         113         Bonang           0         97         113         Altair           0         98         113         Gamelan Gongs						
0         0         106         Banjo           0         28         106         Muted Banjo           0         96         106         Rabab           0         97         106         Gopichant           0         97         106         Gopichant           0         98         106         Oud           0         98         106         Oud           0         0         107         Shamisen           0         0         108         Koto           0         96         108         Taisho-kin           0         97         108         Kanoon           0         97         108         Kanoon           0         0         110         Bagpipe           0         0         111         Fiddle           0         0         112         Shanai           XG PERCUSSIVE           0         0         113         Tinkle Bell           0         96         113         Bonang           0         97         113         Altair           0         98         113         Gamelan Gongs						
0         28         106         Muted Banjo           0         96         106         Rabab           0         97         106         Gopichant           0         98         106         Oud           0         98         106         Oud           0         98         106         Oud           0         0         107         Shamisen           0         0         108         Koto           0         96         108         Taisho-kin           0         97         108         Kanoon           0         97         108         Kanoon           0         0         110         Bagpipe           0         0         111         Fiddle           0         0         112         Shanai           XG PERCUSSIVE           0         0         113         Tinkle Bell           0         96         113         Bonang           0         97         113         Altair           0         98         113         Gamelan Gongs           0         99         113         Stereo Gamelan Gongs </td <td>-</td> <td></td> <td></td> <td></td>	-					
0         96         106         Rabab           0         97         106         Gopichant           0         98         106         Oud           0         0         107         Shamisen           0         0         108         Koto           0         96         108         Taisho-kin           0         96         108         Taisho-kin           0         97         108         Kanoon           0         97         108         Kanoon           0         0         109         Kalimba           0         0         110         Bagpipe           0         0         111         Fiddle           0         0         112         Shanai           XG PERCUSSIVE           0         0         113         Tinkle Bell           0         96         113         Bonang           0         97         113         Altair           0         98         113         Gamelan Gongs           0         99         113         Stereo Gamelan Gongs				Muted Banjo		
0         98         106         Oud           0         0         107         Shamisen           0         0         108         Koto           0         96         108         Taisho-kin           0         97         108         Kanoon           0         97         108         Kanoon           0         97         108         Kanoon           0         0         109         Kalimba           0         0         110         Bagpipe           0         0         111         Fiddle           0         0         112         Shanai           XG PERCUSSIVE           0         0         113         Bonang           0         96         113         Bonang           0         97         113         Altair           0         98         113         Gamelan Gongs           0         99         113         Stereo Gamelan Gongs	0	96	106	Rabab		
0         0         107         Shamisen           0         0         108         Koto           0         96         108         Taisho-kin           0         97         108         Kanoon           0         0         109         Kalimba           0         0         110         Bagpipe           0         0         111         Fiddle           0         0         112         Shanai           XG PERCUSSIVE           0         0         113         Tinkle Bell           0         96         113         Bonang           0         97         113         Altair           0         98         113         Gamelan Gongs           0         99         113         Stereo Gamelan Gongs						
0         0         108         Koto           0         96         108         Taisho-kin           0         97         108         Kanoon           0         0         109         Kalimba           0         0         110         Bagpipe           0         0         111         Fiddle           0         0         111         Fiddle           0         0         112         Shanai           XG PERCUSSIVE           0         0         113         Tinkle Bell           0         96         113         Bonang           0         97         113         Altair           0         98         113         Gamelan Gongs           0         99         113         Stereo Gamelan Gongs						
0         96         108         Taisho-kin           0         97         108         Kanoon           0         0         109         Kalimba           0         0         110         Bagpipe           0         0         111         Fiddle           0         0         112         Shanai           XG PERCUSSIVE           0         0         113         Tinkle Bell           0         96         113         Bonang           0         97         113         Altair           0         98         113         Gamelan Gongs           0         99         113         Stereo Gamelan Gongs						
0         97         108         Kanoon           0         0         109         Kalimba           0         0         110         Bagpipe           0         0         111         Fiddle           0         0         111         Fiddle           0         0         112         Shanai           XG PERCUSSIVE           0         0         113         Tinkle Bell           0         96         113         Bonang           0         97         113         Altair           0         98         113         Gamelan Gongs           0         99         113         Stereo Gamelan Gongs						
0         0         109         Kalimba           0         0         110         Bagpipe           0         0         111         Fiddle           0         0         111         Fiddle           0         0         112         Shanai           XG PERCUSSIVE           0         0         113         Tinkle Bell           0         96         113         Bonang           0         97         113         Altair           0         98         113         Gamelan Gongs           0         99         113         Stereo Gamelan Gongs						
0         0         110         Bagpipe           0         0         111         Fiddle           0         0         112         Shanai           XG PERCUSSIVE           0         0         113         Tinkle Bell           0         96         113         Bonang           0         97         113         Altair           0         98         113         Gamelan Gongs           0         99         113         Stereo Gamelan Gongs	0		109	Kalimba		
0         0         112         Shanai           XG PERCUSSIVE           0         0         113         Tinkle Bell           0         96         113         Bonang           0         97         113         Altair           0         98         113         Gamelan Gongs           0         99         113         Stereo Gamelan Gongs				Bagpipe		
XG PERCUSSIVE           0         0         113         Tinkle Bell           0         96         113         Bonang           0         97         113         Altair           0         98         113         Gamelan Gongs           0         99         113         Stereo Gamelan Gongs						
0         0         113         Tinkle Bell           0         96         113         Bonang           0         97         113         Altair           0         98         113         Gamelan Gongs           0         99         113         Stereo Gamelan Gongs	0	0				
0         96         113         Bonang           0         97         113         Altair           0         98         113         Gamelan Gongs           0         99         113         Stereo Gamelan Gongs	0	0				
097113Altair098113Gamelan Gongs099113Stereo Gamelan Gongs						
0         98         113         Gamelan Gongs           0         99         113         Stereo Gamelan Gongs	0		113			
			113	Gamelan Gongs		
	0	100	113	Rama Cymbal		
0 0 114 Agogo 0 0 115 Steel Drums						
0 97 115 Glass Percussion			115			
0 98 115 Thai Bells		-	115			
0 0 116 Woodblock		-				
0 96 116 Castanets	0	96	116	Castanets		

Bank	Select	MIDI	
MSB	LSB	Program	Voice Name
(0–127)	(0–127)	Change# (1–128)	
0	0	117	Taiko Drum
0	96	117	Gran Cassa
0	0	118	Melodic Tom
0	64	118	Melodic Tom 2
0	65	118	Real Tom
0	66	118	Rock Tom
0	0	119	Synth Drum
0	64	119	Analog Tom
0	65	119	Electronic Percussion
0	0	120	Reverse Cymbal
	-		OUND EFFECTS
0	0	121	Fret Noise
0	0	122	Breath Noise
0	0	123	Seashore
0	0	124	Bird Tweet
0	0	125	Telephone Ring
0	0	126	Helicopter
0	0	127	Applause
0	0	128	Gunshot
64	0	1	Cutting Noise
64	0	2	Cutting Noise 2
64	0	4 17	String Slap
64 64	0	33	Flute Key Click Shower
64	0	33	Thunder
64	0	35	Wind
64	0	36	Stream
64	0	37	Bubble
64	0	38	Feed
64	0	49	Dog
64	0	50	Horse
64	0	51	Bird Tweet 2
64	0	56	Maou
64	0	65	Phone Call
64	0	66	Door Squeak
64	0	67	Door Slam
64	0	68	Scratch Cut
64	0	69	Scratch Split
64	0	70	Wind Chime
64	0	71	Telephone Ring 2
64	0	81	Car Engine Ignition
64	0	82	Car Tires Squeal
64	0	83	Car Passing
64	0	84	Car Crash
64	0	85	Siren
64	0	86	Train
64	0	87	Jet Plane
64	0	88	Starship
64	0	89	Burst
64	0	90	Roller Coaster
64	0	91	Submarine
64	0	97	Laugh
64	0	98	Scream
64	0	99	Punch
64	0	100	Heartbeat
64	0	101	Footsteps
64	0	113	Machine Gun
64	0	114	Laser Gun
64	0	115	Explosion
64	0	116	Firework

The voice with an asterisk (\*) is XGlite optional voice.

# Drum Map ..

- "indicates that in the column on the immediate left.
  Each percussion voice uses one note.
  The MIDI Note # and Note are actually one octave lower than listed. For example, in "Standard Kit 1", the "Seq Click H" (Note# 36/Note C1) corresponds to (Note# 24/Note C0).
- If you strike several pads simultaneously which are assigned to the same alternate assign number, the instrument will sound only one voice.
  The alternate assign number only applies to the voices of MSB 127.

. . . . . . . . . . . . . . . . .

. . . . . .

..........

			') / LSB	(0–127	) / PC	(1–128)	127/000/001	127/000/002	127/000/009	127/000/017	127/000/025	127/000/026
	board			IDI	Key	Alternate	Standard Kit 1	Standard Kit 2	Room Kit	Rock Kit	Electronic Kit	Analog Kit
Note# 25	No C#	te 0	Note# 13	Note C# -1	Off	assign 3	Surdo Mute					
26	D	0	14	D -1		3	Surdo Open					
27	D#	0	15	D# -1		-	HiQ					
28	E	0	16	E -1			Whip Slap					
29	F	0	17	F -1		4	Scratch Push					
30	F#	0	18	F# -1		4	Scratch Pull					
31 32	G G#	0	19 20	G -1 G# -1			Finger Snap Click Noise					
33	A	0	20	A -1			Metronome Click					
34	A#	0	22	A# -1			Metronome Bell					
35	В	0	23	B -1			Seq Click L					
36	C	1	24	C 0			Seq Click H					
37 38	C#	1	25	C# 0 D 0			Brush Tap					
38	D#	1	26 27	D 0 D# 0	0		Brush Swirl Brush Slap					
40	E	1	28	E 0			Brush Tap Swirl				Reverse Cymbal	Reverse Cymbal
41	F	1	29	F 0			Snare Roll					
42	F#	1	30	F# 0			Castanet				Hi Q 2	Hi Q 2
43	G	1	31	G 0			Snare H Soft	Snare H Soft 2		SD Rock H	Snare L	SD Rock H
44 45	G#	1	32 33	G# 0 A 0			Sticks Bass Drum Soft				Bass Drum H	Bass Drum H
45	A A#	1	33	A# 0			Open Rim Shot	Open Rim Shot 2			Dass Diulli H	
40	B	1	35	B 0			Bass Drum Hard			Bass Drum H	BD Rock	BD Analog L
48	C	2	36	C 1			Bass Drum	Bass Drum 2		BD Rock	BD Gate	BD Analog H
49	C#	2	37	C# 1			Side Stick					Analog Side Stick
50	D	2	38	D 1			Snare M	Snare M 2	SD Room L	SD Rock L	SD Rock L	Analog Snare 1
51	D#	2	39	D# 1			Hand Clap	0 1111 10				
52 53	E F	2	40 41	E 1 F 1			Snare H Hard Floor Tom L	Snare H Hard 2	SD Room H Room Tom 1	SD Rock Rim Rock Tom 1	SD Rock H E Tom 1	Analog Snare 2 Analog Tom 1
54	F#	2	41	F# 1		1	Hi-Hat Closed			NUCK TUILT		Analog HH Closed 1
55	G	2	43	G 1			Floor Tom H		Room Tom 2	Rock Tom 2	E Tom 2	Analog Tom 2
56	G#	2	44	G# 1		1	Hi-Hat Pedal					Analog HH Closed 2
57	A	2	45	A 1			Low Tom		Room Tom 3	Rock Tom 3	E Tom 3	Analog Tom 3
58	A#	2	46	A# 1		1	Hi-Hat Open					Analog HH Open
59	B	2	47	B 1			Mid Tom L Mid Tom H		Room Tom 4	Rock Tom 4	E Tom 4	Analog Tom 4
60 61	C C#	3 3	48 49	C 2 C# 2			Crash Cymbal 1		Room Tom 5	Rock Tom 5	E Tom 5	Analog Tom 5 Analog Cymbal
62	D	3	50	D 2			High Tom		Room Tom 6	Rock Tom 6	E Tom 6	Analog Tom 6
63	D#	3	51	D# 2			Ride Cymbal 1				2.101110	7 thatog ronn o
64	E	3	52	E 2			Chinese Cymbal					
65	F	3	53	F 2			Ride Cymbal Cup					
66	F#	3	54	F# 2			Tambourine 2					
67	G G#	3	55 56	G 2 G# 2			Splash Cymbal					Analas Cawhall
68 69	A A	3	56	A 2			Cowbell Crash Cymbal 2					Analog Cowbell
70	A#	3	58	A# 2			Vibraslap					
71	B	3	59	B 2			Ride Cymbal 2					
72	С	4	60	C 3			Bongo H					
73	C#	4	61	C# 3			Bongo L					
74	D	4	62	D 3			Conga H Mute					Analog Conga H
75 76	D# E	4	63 64	D# 3 E 3			Conga H Open Conga L					Analog Conga M Analog Conga L
77	F	4	65	F 3			Timbale H					Analog Conga L
78	F#	4	66	F# 3			Timbale L					
79	G	4	67	G 3			Agogo H					
80	G#	4	68	G# 3			Agogo L					
81	A	4	69	A 3			Cabasa					An alan Ma
82 83	A# B	4	70 71	A# 3 B 3			Maracas Samba Whistle H					Analog Maracas
83	C	4		в 3 С 4			Samba Whistle L					
85	C#	5	73	C# 4			Guiro Short					
86	D	5	74	D 4			Guiro Long					
87	D#	5	75	D# 4			Claves					Analog Claves
88	E	5	76	E 4			Wood Block H					
89	F F#	5	77	F 4 F# 4			Wood Block L				Corotob Duch	Corotob Duch
90 91	F# G	5 5	78 79	F# 4 G 4			Cuica Mute Cuica Open				Scratch Push Scratch Pull	Scratch Push Scratch Pull
91	G#	5 5	80	G# 4		2	Triangle Mute					
93	A	5	81	A 4		2	Triangle Open					
94	A#	5	82	A# 4			Shaker					
95	В	5	83	B 4			Jingle Bell					
96	C	6	84	C 5	L		Bell Tree					
97	C#	6	85	C# 5 D 5	-			l				
98 99	D D#	6 6	86 87	D 5 D# 5	+							
100	E	6	88	E 5						+		
100	F	6	89	F 5						1		
102	F#	6	90	F# 5								
103	G	6	91	G 5								
	_		_		_							

Mei	D /0 10	7) / I C D	(0 107		(1 100)	127/000/001	107/000/112	127/000/022	107/000/041	127/000/049	127/000/88
	b (U-12	7) / LSB	(0-127 IDI	Key	Alternate		127/000/113	127/000/033	127/000/041		
Note#		Note#		Off	assign	Standard Kit 1	Dance Kit	Jazz Kit	Brush Kit	Symphony Kit	Stereo Power Kit 1
25	C# 0		C# -1		3	Surdo Mute					
26	D 0	14	D -1		3	Surdo Open					
27	D# 0		D# -1			Hi Q					
28	E 0		E -1			Whip Slap					
29	F 0		F -1		4	Scratch Push					
30	F# 0		F# -1		4	Scratch Pull					
31	G 0		G -1			Finger Snap					
32	G# 0		G# -1			Click Noise					
33 34	A 0 A# 0		A -1 A# -1			Metronome Click Metronome Bell					
34	A# 0 B 0		B -1			Seg Click L					
36	C 1	24	C 0			Seq Click H					
37	C# 1		C# 0			Brush Tap					
38	D 1		D 0			Brush Swirl					
39	D# 1		D# 0			Brush Slap					
40	E 1	28	E 0	0		Brush Tap Swirl	Reverse Cymbal				
41	F 1	29	F 0	0		Snare Roll					
42	F# 1	30	F# 0			Castanet	Hi Q 2				
43	G 1		G 0			Snare H Soft	AnSD Snappy	SD Jazz H Light	Brush Slap L		Snare Soft Power 1
44	G# 1		G# 0			Sticks					
45	A 1	33	A 0			Bass Drum Soft	AnBD Dance-1			Bass Drum L	Bass Drum AMB+
46	A# 1	34	A# 0			Open Rim Shot	AnSD OpenRim				Open Rim Power 1
47	B 1		B 0			Bass Drum Hard	AnBD Dance-2			Gran Cassa	Bass Drum Power Open
48	C 2		C 1			Bass Drum	AnBD Dance-3	BD Jazz	BD Jazz	Gran Cassa Mute	Bass Drum Power Closed
49	C# 2		C# 1			Side Stick	Analog Side Stick	CD lass l	Druch Clar	Marahing Or M	Side Stick Power
50	D 2		D 1			Snare M	AnSD Q	SD Jazz L	Brush Slap	Marching Sn M	Snare Power 1
51	D# 2		D# 1			Hand Clap		CD loss M	Druch Tor	Marahing Or II	Chara Daugh d
52 53	E 2 F 2		E 1 F 1			Snare H Hard Floor Tom L	AnSD Ana+Acoustic Analog Tom 1	SD Jazz M Jazz Tom 1	Brush Tap Brush Tom 1	Marching Sn H Jazz Tom 1	Snare Rough 1 Tom Power 1
53	F 2 F# 2		F# 1		1	Hi-Hat Closed	Analog Tom T Analog HH Closed 3	Ja22 10111 1		Jazz 10111	Hi-Hat Closed Power 1
55	G 2		G 1			Floor Tom H	Analog Tom 2	Jazz Tom 2	Brush Tom 2	Jazz Tom 2	Tom Power 2
56	G# 2		G# 1		1	Hi-Hat Pedal	Analog HH Closed 4	0422 101112		0422 10112	Hi-Hat Pedal Power
57	A 2		A 1			Low Tom	Analog Tom 3	Jazz Tom 3	Brush Tom 3	Jazz Tom 3	Tom Power 3
58	A# 2		A# 1		1	Hi-Hat Open	Analog HH Open 2			CULL I OIL O	Hi-Hat Open Power
59	B 2		B 1			Mid Tom L	Analog Tom 4	Jazz Tom 4	Brush Tom 4	Jazz Tom 4	Tom Power 4
60	C 3		C 2			Mid Tom H	Analog Tom 5	Jazz Tom 5	Brush Tom 5	Jazz Tom 5	Tom Power 5
61	C# 3		C# 2			Crash Cymbal 1	Analog Cymbal			Hand Cym. L	Crash Cymbal Stereo 1
62	D 3		D 2			High Tom	Analog Tom 6	Jazz Tom 6	Brush Tom 6	Jazz Tom 6	Tom Power 6
63	D# 3		D# 2			Ride Cymbal 1	Ŭ			Hand Cym.Short L	Ride Cymbal Stereo 1
64	E 3	52	E 2			Chinese Cymbal					Chinese Cymbal Power
65	F 3		F 2			Ride Cymbal Cup					Ride Cymbal Cup Stereo
66	F# 3		F# 2			Tambourine 2					Tambourine 1
67	G 3		G 2			Splash Cymbal					Splash Cymbal Power
68	G# 3		G# 2			Cowbell	Analog Cowbell				
69	A 3		A 2			Crash Cymbal 2				Hand Cym. H	Crash Cymbal Stereo 2
70	A# 3		A# 2			Vibraslap					
71	B 3 C 4		B 2 C 3			Ride Cymbal 2				Hand Cym.Short H	Ride Cymbal Stereo 2
72	C# 4					Bongo H					
73	C# 4		C# 3 D 3			Bongo L Conga H Mute	Analog Conga H				
74	D# 4		D# 3			Conga H Open	Analog Conga M				
76	E 4		E 3			Conga L	Analog Conga L				
77	F 4		F 3			Timbale H					
78	F# 4		F# 3			Timbale L					
79	G 4		G 3			Agogo H					
80	G# 4		G# 3			Agogo L					
81	A 4		A 3			Cabasa					
82	A# 4	-	A# 3			Maracas	Analog Maracas				
83	B 4		B 3			Samba Whistle H					
84	C 5		C 4			Samba Whistle L					
85	C# 5		C# 4			Guiro Short					
86	D 5		D 4			Guiro Long	A 1 01				
87	D# 5		D# 4			Claves	Analog Claves				
88	E 5		E 4			Wood Block H					
89	F 5		F 4			Wood Block L	Caratab Durch				
	F# 5		F# 4			Cuica Mute	Scratch Push Scratch Pull				
91	G 5 G# 5		G 4 G# 4		2	Cuica Open Triangle Mute	Scratch Pull				
92 93	A 5		G# 4		2	Triangle Mute Triangle Open					
93	A 5		A# 4		2	Shaker					
94	B 5		B 4			Jingle Bell					
95	C 6		C 5			Bell Tree					WindChime
97	C# 6		C# 5	<u> </u>		2011100					
98	D 6		D 5								
99	D# 6		D# 5						1	1	1
100	E 6		E 5						1		1
100	F 6		F 5								
	F# 6		F# 5								
	G 6		G 5								
										•	•

MS	B (0–12	7) / LSE	3 (0–127	) / PC	(1–128)	127/000/001	127/000/89	126/000/001	126/000/002	126/000/035	126/000/037
	board		IDI	Key	Alternate	Standard Kit 1	Stereo Power Kit 2	SFX Kit 1	SFX Kit 2	China Kit	Atabic Kit
Note# 25	Note C# 0	Note# 13	Note C# -1	Off	assign 3	Surdo Mute					Zarb Back mf
26	D 0		D -1		3	Surdo Open					Zarb Tom f
27	D# 0		D# -1			Hi Q					Zarb Eshareh
28	E 0		E -1			Whip Slap					Zarb Whipping
29 30	F 0 F# 0		F -1		4	Scratch Push Scratch Pull					Tombak Tom f Neghareh Tom f
30	G 0		G -1		4	Finger Snap					Tombak Back f
32	G# 0		G# -1			Click Noise					Neghareh Back f
33	A 0	21	A -1			Metronome Click					Tombak Snap f
34	A# 0		A# -1			Metronome Bell					Neghareh Pelang f
35 36	B 0 C 1		B -1 C 0			Seq Click L Seq Click H				Luo Big	Tombak Trill Khaligi Clap 1
37	C# 1		C# 0			Brush Tap				Luo Dig	Zalgouta Open
38	D 1	26	D 0			Brush Swirl					Khaligi Clap 2
39	D# 1		D# 0			Brush Slap					Zalgouta Close
40	E 1 F 1		E 0 F 0			Brush Tap Swirl Snare Roll			_		Arabic Hand Clap Tabel Tak 1
41	F# 1		F# 0			Castanet					Sagat 1
43	G 1		G 0			Snare H Soft					Tabel Dom
44	G# 1		G# 0			Sticks					Sagat 2
45	A 1		A 0			Bass Drum Soft					Tabel Tak 2
46	A# 1 B 1		A# 0 B 0			Open Rim Shot Bass Drum Hard					Sagat 3 Rig Tik 3
47	C 2		C 1			Bass Drum Hard		Cutting Noise	Phone Call	Bangu	Rig Tik 2
49	C# 2	37	C# 1			Side Stick	1	Cutting Noise 2	Door Squeak	Dagu Mute	Riq Tik Hard 1
50	D 2	38	D 1			Snare M	Snare Power 2		Door Slam	Dagu Heavy	Riq Tik 1
51	D# 2		D# 1			Hand Clap		String Slap	Scratch Cut	Paigu High	Riq Tik Hard 2
52 53	E 2		E 1 F 1			Snare H Hard Floor Tom L			Scratch Wind Chime	Paigu Middle Paigu Low	Riq Tik Hard 3 Rig Tish
53	F 2 F# 2		F# 1		1	Hi-Hat Closed			Telephone Ring 2	aigu LOW	Riq Snouj 2
55	G 2	43	G 1			Floor Tom H					Rig Roll
56	G# 2		G# 1		1	Hi-Hat Pedal					Riq Snouj
57	A 2		A 1		4	Low Tom					Riq Sak
58 59	A# 2 B 2		A# 1 B 1		1	Hi-Hat Open Mid Tom L					Riq Snouj 3 Riq Snouj 4
60	C 3		C 2			Mid Tom H					Riq Tak 1
61	C# 3		C# 2			Crash Cymbal 1					Riq Brass 1
62	D 3		D 2			High Tom					Riq Tak 2
63 64	D# 3 E 3		D# 2 E 2			Ride Cymbal 1 Chinese Cymbal		Elute Key Oliek	Car Engine Ignition	Zhongcha Mute	Riq Brass 2 Rig Dom
65	F 3		E 2 F 2			Ride Cymbal Cup		Flute Key Click	Car Engine Ignition Car Tires Squeal	Zhongcha Open	Katem Tak Doff
66	F# 3		F# 2			Tambourine 2			Car Passing	Zhongluo Mute	Katem Dom
67	G 3	55	G 2			Splash Cymbal			Car Crash	Zhongluo Open	Katem Sak 1
68	G# 3		G# 2			Cowbell			Siren	Xiaoluo Open	Katem Tak 1
69 70	A 3 A# 3		A 2 A# 2			Crash Cymbal 2 Vibraslap			Train Jet Plane	Xiaocha Mute Xiaocha Open	Katem Sak 2 Katem Tak 2
70	B 3		B 2			Ride Cymbal 2			Starship	Luo High	Daholla Sak 2
72	C 4		C 3			Bongo H			Burst		Daholla Sak 1
73	C# 4		C# 3			Bongo L			Roller Coaster		Daholla Tak 1
74 75	D 4 D# 4		D 3 D# 3			Conga H Mute			Submarine		Daholla Dom Daholla Tak 2
75	E 4		E 3			Conga H Open Conga L					Tablah Prok
77	F 4		F 3			Timbale H					Tablah dom 2
78	F# 4	66	F# 3			Timbale L					Tabla Roll of Edge
79	G 4		G 3 G# 3			Agogo H		Shower	Lough	Popari	Tablah Tak Finger 4
80 81	G# 4 A 4		G# 3 A 3			Agogo L Cabasa		Shower Thunder	Laugh Scream	Bangzi Muyu High	Tablah Tak Trill 1 Tablah Tak Finger 3
82	A# 4		A# 3			Maracas		Wind	Punch	Muyu Mid-High	Tablah Tak Trill 2
83	B 4	71	B 3	0		Samba Whistle H		Stream	Heartbeat	Muyu Mid	Tablah Tak Finger 2
84	C 5		C 4			Samba Whistle L		Bubble	Footsteps	Muyu Mid-Low	Tablah Tak Finger 1
85 86	C# 5 D 5	73 74	C# 4 D 4	0		Guiro Short Guiro Long		Feed		Muyu Low	Tablah Tik 2 Tablah Tik 4
87	D# 5		D# 4			Claves					Tablah Tik 3
88	E 5	76	E 4			Wood Block H					Tablah Tik 1
89	F 5	77	F 4			Wood Block L					Tablah Tak 3
90	F# 5 G 5	78	F# 4			Cuica Mute					Tablah Tak 1
91 92	G 5 G# 5		G 4 G# 4		2	Cuica Open Triangle Mute					Tablah Tak 4 Tablah Tak 2
93	A 5		A 4		2	Triangle Open		1	1	1	Tablah Sak 2
94	A# 5	82	A# 4			Shaker					Tablah Tremolo
95	B 5		B 4			Jingle Bell		Dur	Mashina C		Tablah Sak 1
96 97	C 6 C# 6		C 5 C# 5			Bell Tree	WindChime	Dog Horse	Machine Gun Laser Gun		Tablah Dom 1
97	D 6		D 5					Bird Tweet 2	Explosion		
99	D# 6		D# 5						Firework		
100	E 6	88	E 5								
101	F 6		F 5								
102	F# 6 G 6		F# 5 G 5				l	Maou	+		
							8			-	

Appendix

MS	B (0 12	27) / LSE	0 127		(1 128)	127/000/001	126/000/040	126/000/044	126/000/113	126/000/114
	board			Key	Alternate					
Note#		Note#		Off	assign	Standard Kit 1	Indian Kit	Pop Latin Kit	Sound Effect Kit	World Kit
25	C# 0		C# -1		3	Surdo Mute				
26	D 0		D -1		3	Surdo Open				
27	D# 0		D# -1			Hi Q				
28	E 0		E -1 F -1		4	Whip Slap Scratch Push	l			
29 30	F 0 F# 0		F -1		4	Scratch Push Scratch Pull		Hand Clap		
31	G 0		G -1		4	Finger Snap				
32	G# 0		G# -1			Click Noise				
33	A 0		A -1			Metronome Click				
34	A# 0	) 22	A# -1			Metronome Bell		Conga H Tip		
35	B 0		B -1			Seq Click L		Conga H Heel		
36	C 1		C 0			Seq Click H	Baya Ge	Conga H Open		
37	C# 1		C# 0			Brush Tap	Baya Ke	Conga H Mute	-	
38 39	D 1 D# 1		D 0 D# 0			Brush Swirl Brush Slap	Baya Ghe	Conga H Slap Open Conga H Slap	-	
40	E 1		E 0			Brush Tap Swirl	Baya Ka Tabla Na	Conga H Slap Mute	-	
40	F 1		F 0			Snare Roll	Tabla Tin	Conga L Tip	-	
42	F# 1		F# 0			Castanet	Tablabaya Dha	Conga L Heel	Drum Loop	
43	G 1		G			Snare H Soft	Tabla Tun	Conga L Open	-	
44	G# 1		G# 0			Sticks	Tablabaya Dhin	Conga L Mute		
45	A 1	33	A 0			Bass Drum Soft	Tabla Di	Conga L Slap Open	]	
46	A# 1	34	A# 0			Open Rim Shot	Tablabaya Dhe	Conga L Slap		
47	B 1		B 0			Bass Drum Hard	Tabla Ti	Conga L Slide		
48	C 2	2 36	C 1			Bass Drum	Tabla Ne	Bongo H Open 1 finger	Heartbeat	Cajon Lo
49	C# 2		C# 1			Side Stick	Tabla Taran	Bongo H Open 3 finger	Footsteps	Cajon Mute
50	D 2		D 1			Snare M	Tabla Tak	Bongo H Rim	Door Squeak	Cajon Slap
51	D# 2		D# 1 E 1			Hand Clap Snare H Hard	Chipri Kaniira Opon	Bongo H Tip	Door Slam	
52 53	E 2 F 2	2 40	E 1			Floor Tom L	Kanjira Open Kanjira Slap	Bongo H Heel Bongo H Slap	Applause Camera	Djembe Lo
54	F# 2	2 42	F# 1		1	Hi-Hat Closed	Kanjira Mute	Bongo L Open 1 finger	Horn	Djembe Mute
55	G 2		G 1			Floor Tom H	Kanjira Bendup	Bongo L Open 3 finger	Hiccup	Djembe Slap
56	G# 2		G# 1		1	Hi-Hat Pedal	Kanjira Benddown	Bongo L Rim	Cuckoo Clock	
57	A 2	2 45	A 1			Low Tom	Dholak Open	Bongo L Tip	Stream	
58	A# 2	2 46	A# 1		1	Hi-Hat Open	Dholak Mute	Bongo L Heel	Frog	
59	B 2		B 1			Mid Tom L	Dholak Slap	Bongo L Slap	Rooster	
60	C 3		C 2			Mid Tom H	Dhol Open	Timbale L Open	Dog	PotDrum Open
61	C# 3		C# 2			Crash Cymbal 1	Dhol Mute		Cat	PotDrum Close
62	D 3 D# 3	3 <u>50</u> 3 51	D 2 D# 2			High Tom Ride Cymbal 1	Dhol Slap Dhol Slide		Owl Horse Gallop	
63 64	E 3		E 2			Chinese Cymbal	Mridangam Normal		Horse Neigh	
65	F 3		F 2			Ride Cymbal Cup	Mridangam Open	Timbale Paila L	Cow	TalkingDrum Open
66	F# 3		F# 2			Tambourine 2	Mridangam Mute	Timbale H Open	Lion	TalkingDrum BendUp
67	G 3		G 2			Splash Cymbal	Mridangam Slap		Scratch	TalkingDrum Slap
68	G# 3	3 56	G# 2			Cowbell	Mridangam Rim		Yo!	TalkingDrum LeftHand-Open
69	A 3		A 2			Crash Cymbal 2	Chimta Open		Go!	
70	A# 3		A# 2			Vibraslap	Chimta Normal		Get up!	
71	B 3		B 2			Ride Cymbal 2	Chimta Ring	Timbale Paila H	Whoow!	
72	C 4		C 3			Bongo H	Dholki Open	Cowbell Top	-	Oodaiko
73	C# 4		C# 3 D 3			Bongo L Conga H Mute	Dholki Mute Dholki Slap		-	Oodaiko Rim
74	D# 4		D# 3			Conga H Open	Dholki Slide		-	
76	E 4		E 3			Conga L	Khol Open	Guiro Short	1	
77	F 4		F 3			Timbale H	Khol Slide	Guiro Long	   lluusek'	Yaguradaiko
78	F# 4	1 66	F# 3			Timbale L	Khol Mute	Ĭ	Huuaah!	Yaguradaiko Rim
79	G 4		G 3			Agogo H	Manjira Open			
80	G# 4		G# 3			Agogo L	Manjira Closed	Tambourine		
81	A 4		A 3			Cabasa	Jhanji Open		4	
82	A# 4		A# 3			Maracas	Jhanji Closed		-	Atorizono
83		71 72	B 3 C 4			Samba Whistle H	Mondira Mridang Opon	Maraoas		Atarigane
84 85	C 5 C# 5		C 4 C# 4			Samba Whistle L Guiro Short	Mridang Open Mridang Mute	Maracas Shaker	+	Shimedaiko
86	D 5		D 4			Guiro Short Guiro Long	Mridang Rim	Cabasa	1	
87	D# 5	5 75	D# 4			Claves	Mridang Slide	Cuica Mute	1	
88	E 5	5 76	E 4			Wood Block H	Khomokh Normal	Cuica Open	1	Tsudumi
89	F 5	5 77	F 4			Wood Block L	Khomokh Mute		1	Ainote
90	F# 5	5 78	F# 4			Cuica Mute	Khomokh Mltatk		Uh!+Hit	
91	G 5	5 79	G 4			Cuica Open	Hateli Long		]	
92	G# 5	5 80	G# 4		2	Triangle Mute	Hateli Short			
93	A 5	5 81	A 4	-	2	Triangle Open		Triangle Mute	4	
94	A# 5		A# 4			Shaker	l	Triangle Open	-	
95	B 5 C 6		B 4 C 5			Jingle Bell	1	Wind Chime	-	
96 97	C 6 C# 6		C# 5			Bell Tree	1	Wind Chime		
97	D 6		D 5	-			1			
99	D# 6		D# 5	-						
100	E 6		E 5				1			
101	F 6		F 5							
102	F# 6	6 90	F# 5							
103	G 6	6 91	G 5							

YAMAHA Model DD-	[ DIGITAL P DD-65/YDD-60	PERCUSSION ] MIDI Implement	[] Implementation Chart	Date:01-NOV-2006 Version : 1.0
		Transmitted	Recognized	Remarks
Func	Function			
Basic	Default	10	1 - 16	
Channel	Changed	x	х	
	Default	ſ	c	
Mode	Messages vl+ovod	X * * * * * * * * * * * * *	X	
	NO TO TU		4	
Note		0 - 127	0 - 127	
Number :	True voice	* * * * * * * * * * * * * * *	0 - 127	
Velocity	Note ON	o 9nH, v=1-127	o 9nH, v=1-127	
	Note OFF	x 9nH, v=0	х	
After	Key ' s	X	Х	
Touch	Ch's	x	х	
Pitch Bend	гď	* ×	o 0-24 semi	
	0,32	X	0	Bank Select
	Ч	x *2	0	Modulation
	7	X	0	Main Volume
	10	x *1	0	Panpot
Control	11		0	C
	84	X *2	0	Portament Cntrl
Change	6,38	x *2	0	Data Entry
	9		0	Sustain
-	71,72,73,74		0	
	91	0	0	
	σ	x *2	0	Chorus Send Lvl
	96-97	*	0	
	100-101	x *2	0	RPN LSB, MSB

52 DD-65/YDD-60 Owner's Manual

Prog Change : True #	X *******	o 0 - 127	
System Exclusive	o *3	• 3	
: Song Pos. Common : Song Sel. : Tune	x x x	x	
System :Clock Real Time:Commands	0 0	X	
Aux :All Sound OFF :Reset All Cntrls :Local ON/OFF :All Notes OFF Mes- :Active Sense sages:Reset	* * * * 0 *	o(120,126,127) o(121) o(122) o(123-125) x	
Mode 1 : OMNI ON , POLY Mode 3 : OMNI OFF, POLY	Y Mode 2 : OMNI Y Mode 4 : OMNI	II ON , MONO II OFF, MONO	o : Yes x : No

53 DD-65/YDD-60 Owner's Manual

## NOTE:

- \*1 Value of Pan for each drum pad and foot pedal is not transmitted via MIDI.
- \*2 This data is transmitted only when it is contained in the song data.
- \*3 Exclusive
- <GM System ON> F0H, 7EH, 7FH, 09H, 01H, F7H
  - This message automatically restores all default settings for the instrument, with the exception of MIDI Master Tuning.
  - <MIDI Master Volume> F0H, 7FH, 7FH, 04H, 01H, II, mm, F7H
  - This message allows the volume of all channels to be changed simultaneously (Universal System Exclusive).
  - The values of "mm" is used for MIDI Master Tuning. (Values for "II" are ignored.)
  - <Reverb Type> F0H, 43H, 1nH, 4CH, 02H, 01H, 00H, mmH, IIH, F7H • mm : Reverb Type MSB
  - II : Reverb Type LSB
  - Refer to the Effect Map (page 54) for details.

- <Chorus Type> F0H, 43H, 1nH, 4CH, 02H, 01H, 20H, mmH, IIH, F7H • mm : Chorus Type MSB • II : Chorus Type LSB
- Refer to the Effect Map (page 54) for details.
- <DRY Level> F0H, 43H, 1nH, 4CH, 08H, 0mH, 11H, IIH, F7H
- II : Dry Level
- 0m : Channel Number
- \*4 Recording to an external sequencer from the DD-65/YDD-60 and playing back the data may result in selection of a different Reverb effect or a different kit.

Sending MIDI data from the DD-65/YDD-60 to an external tone generator may result in an unexpected voice, particularly if the tone generator doesn't have the same kind of voice as the DD-65/YDD-60.

# Effect map

- \* If the received value does not contain an effect type in the TYPE LSB, the LSB will be directed to TYPE 0.
- \* The numbers in parentheses in front of the Effect Type names correspond to the number indicated in the display.
- \* By using an external sequencer, which is capable of editing and transmitting the system exclusive messages and parameter changes, you can select the Reverb, Chorus and DSP effect types which are not accessible from the DD-65/YDD-60 panel itself.

## REVERB

TYPE					TYPE LSB				
MSB	00	01	02	08	16	17	18	19	20
000	No Effect								
001	(1)Hall1				(2)Hall2	(3)Hall3			
002	Room					(4)Room1		(5)Room2	
003	Stage				(6)Stage1	(7)Stage2			
004	Plate				(8)Plate1	(9)Plate2			
005127	No Effect								

## CHORUS

TYPE					TYPE LSB				
MSB	00	01	02	08	16	17	18	19	20
000064	No Effect								
065	Chorus		(2)Chorus2						
066	Celeste					(1)Chorus1			
067	Flanger			(3)Flanger1		(4)Flanger2			
068127	No Effect								

# Specifications ...

# **Drum Pads**

8 pads (125mm x 4, 88mm x 4), Touch Sensitive

## **Maximum Polyphony**

32

## Drum Kits

50 Preset + 3 Custom

# Songs

100

# Tracks

4 (DRUM 1/DRUM 2/DRUM 3/BACKING)

# **Custom Song**

5 Songs (approximately 10,000 notes per song)

## Voices

Drum Voices 254 + phrase 25

## **Functions**

HAND PERCUSSION ON/OFF, TRACK ON/OFF, TAP START, PAD START, BREAK, A-B REPEAT, DEMO

## **Panel Controls**

ASSIGN button, REVERB button, HAND PERC. button, KIT button, CLICK button, SONG button, TEMPO button, PART MUTE DRUM 1–3, BACKING buttons, FUNC-TION button, DEMO button, STANDBY/ON button, REC button, BREAK/TAP button, A-B REPEAT button, START/STOP button, DRUM PAD x 8

# LED Display

Song/Drum Kit/Tempo etc.

# Auxiliary jacks

DC IN12 V, AUX IN, PHONES/OUTPUT, MIDI IN/OUT, PEDAL 1/2

# Main Amplifier

5W + 5W (EIAJ)

# Speaker

8 cm x 2

## **Power Consumption**

19 W

## **Power Supply**

Adaptor : Yamaha PA-5D, PA-150, or an equivalent recommended by Yamaha (sold separately) Batteries: Six "C" size, LR14 (R14P), or equivalent batteries (sold separately)

## **Dimensions (WxDxH)**

602 x 411 x 180 mm (23-11/16" x 16-3/16" x 7-1/16")

# Weight

4.5 kg (9 lbs., 15 oz.)

## **Supplied Accessories**

Drum Stick x 2, Foot Pedal 1 & 2, Owner's Manual

## **Optional Accessories**

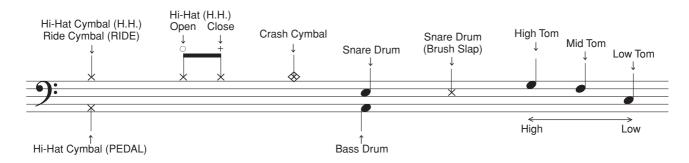
AC Power Adaptor PA-5D, PA-150, or an equivalent Headphones HPE-150/HPE-30 USB-MIDI interface UX16 Kick Pad KP65\* Hi-Hat Controller HH65

\* Optional Foot Pedal is necessary when using the optional KP65.


Specifications and descriptions in this owner's manual are for information purposes only. Yamaha Corp. reserves the right to change or modify products or specifications at any time without prior notice. Since specifications, equipment or options may not be the same in every locale, please check with your Yamaha dealer.


# Drum Score ..

There are many different types of drum score commercially available, but we've chosen the following common format for the examples below.

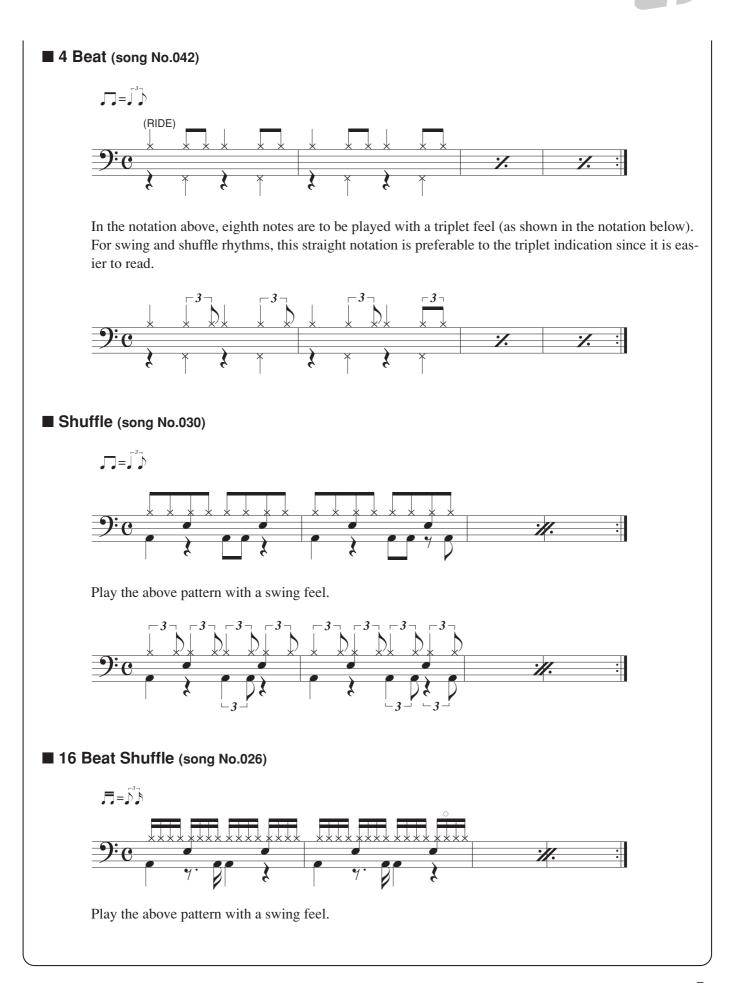


The following is an actual rhythm pattern using the notation.





Appendix



For details of products, please contact your nearest Yamaha representative or the authorized distributor listed below.

Pour plus de détails sur les produits, veuillez-vous adresser à Yamaha ou au distributeur le plus proche de vous figurant dans la liste suivante.

Die Einzelheiten zu Produkten sind bei Ihrer unten aufgeführten Niederlassung und bei Yamaha Vertragshändlern in den jeweiligen Bestimmungsländern erhältlich.

Para detalles sobre productos, contacte su tienda Yamaha más cercana o el distribuidor autorizado que se lista debajo.

# NORTH AMERICA

## CANADA

Yamaha Canada Music Ltd. 135 Milner Avenue, Scarborough, Ontario, M1S 3R1, Canada Tel: 416-298-1311

#### U.S.A.

Yamaha Corporation of America 6600 Orangethorpe Ave., Buena Park, Calif. 90620, U.S.A. Tel: 714-522-9011

## CENTRAL & SOUTH AMERICA MEXICO

#### MEAICO

Yamaha de México S.A. de C.V. Calz. Javier Rojo Gómez #1149, Col. Guadalupe del Moral C.P. 09300, México, D.F., México Tel: 55-5804-0600

#### BRAZIL

Yamaha Musical do Brasil Ltda. Rua Joaquim Floriano, 913 - 4' andar, Itaim Bibi,

CEP 04534-013 Sao Paulo, SP. BRAZIL Tel: 011-3704-1377

## ARGENTINA

Yamaha Music Latin America, S.A. Sucursal de Argentina Olga Cossettini 1553, Piso 4 Norte Madero Este-C1107CEK Buenos Aires, Argentina Tel: 011-4119-7000

#### PANAMA AND OTHER LATIN AMERICAN COUNTRIES/ CARIBBEAN COUNTRIES

Yamaha Music Latin America, S.A. Torre Banco General, Piso 7, Urbanización Marbella, Calle 47 y Aquilino de la Guardia, Ciudad de Panamá, Panamá Tel: +507-269-5311

# EUROPE

## THE UNITED KINGDOM

Yamaha Music U.K. Ltd. Sherbourne Drive, Tilbrook, Milton Keynes, MK7 8BL, England Tel: 01908-366700

### IRELAND

Danfay Ltd. 61D, Sallynoggin Road, Dun Laoghaire, Co. Dublin Tel: 01-2859177

#### GERMANY

Yamaha Music Central Europe GmbH Siemensstraße 22-34, 25462 Rellingen, Germany Tel: 04101-3030

## SWITZERLAND/LIECHTENSTEIN Yamaha Music Central Europe GmbH,

Branch Switzerland Seefeldstrasse 94, 8008 Zürich, Switzerland Tel: 01-383 3990

#### AUSTRIA

Yamaha Music Central Europe GmbH,

Branch Austria Schleiergasse 20, A-1100 Wien, Austria Tel: 01-60203900

#### CZECH REPUBLIC/SLOVAKIA/ HUNGARY/SLOVENIA

Yamaha Music Central Europe GmbH, Branch Austria, CEE Department Schleiergasse 20, A-1100 Wien, Austria Tel: 01-602039025

#### POLAND

Yamaha Music Central Europe GmbH Sp.z. o.o. Oddzial w Polsce ul. 17 Stycznia 56, PL-02-146 Warszawa, Poland Tel: 022-868-07-57

### THE NETHERLANDS/ BELGIUM/LUXEMBOURG

Yamaha Music Central Europe GmbH, Branch Benelux Clarissenhof 5-b, 4133 AB Vianen, The Netherlands Tel: 0347-358 040

## FRANCE

Yamaha Musique France BP 70-77312 Marne-la-Vallée Cedex 2, France Tel: 01-64-61-4000

#### ITALY

Yamaha Musica Italia S.P.A. Viale Italia 88, 20020 Lainate (Milano), Italy Tel: 02-935-771

#### SPAIN/PORTUGAL

Yamaha Música Ibérica, S.A. Ctra. de la Coruna km. 17, 200, 28230 Las Rozas (Madrid), Spain Tel: 91-639-8888

#### GREECE

Philippos Nakas S.A. The Music House 147 Skiathou Street, 112-55 Athens, Greece Tel: 01-228 2160

## SWEDEN

Yamaha Scandinavia AB J. A. Wettergrens Gata 1, Box 30053 S-400 43 Göteborg, Sweden Tel: 031 89 34 00

### DENMARK

**YS Copenhagen Liaison Office** Generatorvej 6A, DK-2730 Herlev, Denmark Tel: 44 92 49 00

#### FINLAND F-Musiikki Oy

Kluuvikatu 6, P.O. Box 260, SF-00101 Helsinki, Finland Tel: 09 618511

#### NORWAY

Norsk filial av Yamaha Scandinavia AB Grini Næringspark 1, N-1345 Østerås, Norway Tel: 67 16 77 70

#### ICELAND Skifan HF

Skeifan 17 P.O. Box 8120, IS-128 Reykjavik, Iceland Tel: 525 5000

## RUSSIA

Yamaha Music (Russia) Office 4015, entrance 2, 21/5 Kuznetskii Most street, Moscow, 107996, Russia Tel: 495 626 0660

## OTHER EUROPEAN COUNTRIES

Yamaha Music Central Europe GmbH Siemensstraße 22-34, 25462 Rellingen, Germany Tel: +49-4101-3030

## AFRICA

Yamaha Corporation, Asia-Pacific Music Marketing Group Nakazawa-cho 10-1, Naka-ku, Hamamatsu, Japan 430-8650 Tel: +81-53-460-2312

## MIDDLE EAST

## TURKEY/CYPRUS

Yamaha Music Central Europe GmbH Siemensstraße 22-34, 25462 Rellingen, Germany Tel: 04101-3030

## OTHER COUNTRIES

Yamaha Music Gulf FZE LOB 16-513, P.O.Box 17328, Jubel Ali, Dubai, United Arab Emirates Tel: +971-4-881-5868

# ASIA

#### THE PEOPLE'S REPUBLIC OF CHINA Yamaha Music & Electronics (China) Co.,Ltd.

25/F., United Plaza, 1468 Nanjing Road (West), Jingan, Shanghai, China Tel: 021-6247-2211

## HONG KONG

**Tom Lee Music Co., Ltd.** 11/F., Silvercord Tower 1, 30 Canton Road,

Tsimshatsui, Kowloon, Hong Kong Tel: 2737-7688

## **INDONESIA**

PT. Yamaha Music Indonesia (Distributor) PT. Nusantik

Gedung Yamaha Music Center, Jalan Jend. Gatot Subroto Kav. 4, Jakarta 12930, Indonesia Tel: 21-520-2577

### KOREA

Yamaha Music Korea Ltd. 8F, 9F, Dongsung Bldg. 158-9 Samsung-Dong, Kangnam-Gu, Seoul, Korea Tel: 080-004-0022

### MALAYSIA

Yamaha Music Malaysia, Sdn., Bhd. Lot 8, Jalan Perbandaran, 47301 Kelana Jaya, Petaling Jaya, Selangor, Malaysia

#### Tel: 3-78030900 PHILIPPINES

Yupangco Music Corporation

339 Gil J. Puyat Avenue, P.O. Box 885 MCPO, Makati, Metro Manila, Philippines Tel: 819-7551

## SINGAPORE

Yamaha Music Asia Pte., Ltd. #03-11 A-Z Building 140 Paya Lebor Road, Singapore 409015 Tel: 747-4374

#### TAIWAN

Yamaha KHS Music Co., Ltd. 3F, #6, Sec.2, Nan Jing E. Rd. Taipei. Taiwan 104, R.O.C. Tel: 02-2511-8688

#### THAILAND

Siam Music Yamaha Co., Ltd. 4, 6, 15 and 16<sup>th</sup> floor, Siam Motors Building, 891/1 Rama 1 Road, Wangmai, Pathumwan, Bangkok 10330, Thailand Tel: 02-215-2626

#### OTHER ASIAN COUNTRIES

Yamaha Corporation, Asia-Pacific Music Marketing Group Nakazawa-cho 10-1, Naka-ku, Hamamatsu, Japan 430-8650 Tel: +81-53-460-2317

## OCEANIA AUSTRALIA

Yamaha Music Australia Pty. Ltd. Level 1, 99 Queensbridge Street, Southbank, Victoria 3006, Australia Tel: 3-9693-5111

## NEW ZEALAND

Music Works LTD P.O.BOX 6246 Wellesley, Auckland 4680, New Zealand Tel: 9-634-0099

### **COUNTRIES AND TRUST**

TERRITORIES IN PACIFIC OCEAN Yamaha Corporation, Asia-Pacific Music Marketing Group Nakazawa-cho 10-1, Naka-ku, Hamamatsu, Japan 430-8650

Tel: +81-53-460-2312



Yamaha Home Keyboards Home Page (English Only) http://music.yamaha.com/homekeyboard

Yamaha Manual Library http://www.yamaha.co.jp/manual/

U.R.G., Pro Audio & Digital Musical Instrument Division, Yamaha Corporation © 2007 Yamaha Corporation

WJ46680 703POXXXX.X-01B0 Printed in China